

Liver Cancer Key Genes Identification

Ashitha Ebrahim^{*}, Joby George

Department of Computer Science and Engineering; Mar Athanasius College of Engineering, Kothamangalam, India

ABSTRACT

Liver disease perhaps the deadliest malignant growth on the planet. In momentum contemplates, the capabilities for being chosen as key qualities in illnesses is bit low, constraining the precision of the anticipated key qualities in infections. To distinguish the key qualities of liver malignant growth with high exactness, and coordinated different microarray quality articulation datasets identified with the liver disease utilized. At that point recognize their basic DEGs (Differentially Expressed Genes) which will bring about more exact than those from the individual dataset. The datasets are on the whole human microarray quality articulation information recovered from the GEO (Gene Expression Omnibus) database and need to discover differentially communicated qualities among wellbeing and liver malignancy conditions. In light of these qualities, a protein-protein association system can be built and dissected to recognize the qualities tests that are having a higher impact on the system. These quality examples are prepared by utilizing a neural system LSTM. From this prepared neural system, the key hubs can be recognized and they can be considered as the key qualities of liver malignant growth. In addition, the strategy can be applied to different sorts of informational collections to choose key qualities of other complex ailments.

Keywords: Cancer; Genes; Hepatocellular carcinoma; Cytoscape

INTRODUCTION

It is basic to find fruitful medications for liver dangerous development. Liver harmful development, hepatocellular carcinoma (HCC) explicitly, is maybe the deadliest ailment around the globe, and the pace of HCC is extending rapidly in the United States and other made countries [1]. In 2012, Liver harm is the fifth commonest infection generally [2], and its overall ailment inconvenience incited a liberal number of significant lots of life lost [3]. It has a poor perseverance rate given its unimaginably compelling nature [4]. In this manner, liver infection is up 'til now an overriding general clinical issue and gravely needs stunning medicines.

To fix this dangerous development, it is basic to know its unmistakable instrument and pathways. In the part, a couple of characteristics may expect fundamental occupations can be portrayed as key characteristics of a disease. Recognizing these key characteristics can add to uncovering the arrangement of an ailment. These key characteristics have an ability of filling in as focal points of treatment against this sickness. Extending liver threatening development related educational files give a significant advantage for locate the key characteristics of this sickness. To find the particular Instrument or pathways of liver threatening development, a goliath number of studies have been made, provoking enormous improvement of related datasets. For example, when the watchword "liver danger" was used to search for the educational lists of verbalization by group from GEO, 24788 human datasets and 2015 mouse datasets were returned, independently at the hour of creating. Among these educational lists, microarray quality explanation data is regularly used to think about the effects of explicit meds, sicknesses on quality verbalization. These enormous amounts of natural datasets have incited the progression of various computational techniques, for instance, AI. For example, some AI based instruments have been made regular progression assessment including DNA, RNA, and protein sequences [5]. These instruments are natural and can deliver features described by customers for downstream assessment, for instance, portraval of genes [6]. Frameworks organization is a systematically and practical approach for mining the enormous regular data. Given its ability, it has been used in various examinations to locate the key characteristics of diseases reliant on at any rate one sorts of high dimensional natural data [7].

Received: January 26, 2021, Accepted: February 09, 2021, Published: February 16, 2021

Citation: Ebrahim A, George J (2021) Liver Cancer Key Genes Identification. J Proteomics Bioinform. 14:531.

Copyright: © 2021 Ebrahim A, et al. This is an open-access article distributed under the terms of the Creative Commons Attribution License, which permits unrestricted use, distribution, and reproduction in any medium, provided the original author and source are credited.

Correspondence to: Ashitha Ebrahim, Department of Computer Science and Engineering, Mar Athanasius College of Engineering, Kothamangalam, India, E-mail: achuashitha5@gmail.com

Long et al. separated typical differentially imparted characteristics between protein-protein affiliation and transcript factors-target orchestrates as focus point characteristics in coronary course disease [8-15]. A couple of researchers developed a protein protein orchestrate and picked proteins with high degrees as the potential biomarkers of infirmities subject to microarray data. We furthermore have made many related works including foreseeing focus characteristics of harmful developments by taking a gander at two differential co-explanation organizes under two unmistakable conditions (prosperity and disease) and perceiving key characteristics of schizophrenia through connection of least navigating trees removed from two various quality frameworks in two one of a kind states. In recurring pattern considers the capacities for being picked as key characteristics in diseases is to some degree low, compelling the precision of the foreseen key characteristics in ailments. Likewise, the gauge of the key characteristics in diseases not withstanding everything ought to be improved

Cytoscape is an open source bioinformatics programming stage for envisioning sub-atomic cooperation systems and coordinating with quality articulation profiles and other state information. Extra highlights are accessible as modules. Modules are accessible for organize and atomic profiling investigations, new designs, extra record position backing and association with databases and looking in enormous systems. Modules might be created utilizing the Cytoscape open Java programming engineering by anybody and module network improvement is empowered. Cytoscape additionally has a Java Script-driven sister venture named Cytoscape.js that can be utilized to dissect and imagine diagrams in JavaScript conditions, similar to a browser. In advanced circuits and AI, one-hot is a gathering of bits among which the legitimate blends of qualities are just those with a solitary high (1) piece and all the others low (0).A comparative usage in which all bits are '1' aside from one '0' is now and again called one cold. In measurements, sham factors speak to a comparable strategy for speaking to downright information. One-hot encoding is mostly utilized for manifesting the ambiance of a temper gadget. While utilizing an equal or Gray cipher, a decrypt is a whirl on to harvest the context. These machines needn't play with an etymologist as the temper machine is in the nth mind-set if and just if the nth piece is elevated. A ring counter with 15 brightly referenced states become an event of a state machine.

Long flitting memory (LSTM) is a fake irregular neural framework (RNN) plan used in the field of significant learning. As opposed to standard feed-forward neural frameworks, LSTM has analysis affiliations. It cannot simply technique single data centres, (for instance, pictures), yet also entire progressions of data, (for instance, talk or video). For example, LSTM is material to assignments, for instance, unsegment, and related handwriting affirmation; talk affirmation, and peculiarity acknowledgment in orchestrating traffic or IDS's (interference disclosure structures). A regular LSTM unit is made out of a cell, a data portal, a yield entryway, and a disregard entryway. The cell recalls esteems over abstract time breaks and the three doors control the movement

of information into and out of the phone. LSTM frameworks are proper for describing, getting ready, and making gauges subject to the time course of action data, since there can be slacks of the darkening term between huge events in a period plan. LSTMs were made to deal with the exploding and dissipating edge gives that can be experienced while getting ready ordinary RNNs. The relative absence of care toward opening length is an ideal situation of LSTM over RNNs, covered Markov models, and other gathering learning strategies in different applications. In this paper, to improve the desire precision of key characteristics of liver threat, we composed different microarray quality explanation datasets containing tests under the conventional condition and liver illness condition to build up a quality framework from various resources. Considering the framework, we perceived the characteristics with a high degree, and high balanced betweenness centrality, and these quality models are set up under the neural framework LSTM. It can perceive the key centres and that can be considered as the key characteristic of Liver Cancer.

RELATED WORKS

Globocan

Appraisals of the general event and mortality from 27 noteworthy illnesses and for all tumours joined for 2012 are at present open in the GLOBOCAN game plan of the International Office for Research on Cancer. We study the sources and systems used in aggregating the national danger recurrence and mortality checks, and rapidly depict the key results by dangerous development site and in 20 colossal "domains" of the world. All around, there were 14.1 million new cases and 8.2 million passing's in 2012. The most typically dissected dangerous developments were lung (1.82 million), chest (1.67 million), and colorectal (1.36 million); the most broadly perceived reasons for harmful development destruction were lung illness (1.6 million passing's), liver sickness (745,000 passing's), and stomach threatening development (723,000 passing's).

HCC incidence in United States

Hepatocellular carcinoma (HCC) is the third driving purpose behind danger mortality around the globe. This danger happens more every now and again among men than women, with the most raised rate rates uncovered in East Asia. The event paces of HCC in the United States have really been lower than in various countries. Regardless, in progressing decades, HCC age-adjusted rate rates have duplicated and fundamental liver harmful development demise rates have extended speedier than death rates for some other driving explanation behind ailment. About 90 percent of fundamental liver infections in the United States are HCCs, while most of the remaining 10 percent are intrahepatic cholangiocarcinomas. The pathway provoking HCC, generally, begins with an exceptional hepatic insult which progresses throughout the decades. Fibrosis and cirrhosis are basic forerunners of HCC. Among patients with limited stage HCC, treatment options may consolidate.

Pse-in-one

With the heavy slide of natural progressions made in the postgenomic age, one of the most testing issues in computational science is the way to enough arrangement the course of action of a character model, (for instance, DNA, RNA or protein) with a discrete model or a vector that can suitably reflect its gathering plan information or catch its key features concerned. But a couple of web servers and stay lone mechanical assemblies were made to address this issue, all of these instruments, in any case, can simply manage one kind of test. Additionally, the amount of their intrinsic properties is obliged, and consequently, it is consistently difficult for customers to calculate the normal progressions as showed by their optimal features or properties. With a much greater number of inalienable properties, we are to propose a significantly increasingly versatile webserver called Psein-One which can, through its 28 one of a kind modes, produce practically all the possible feature vectors for DNA, RNA and protein courses of action. Particularly, it can in like manner produce those segment vectors with the properties described by customers themselves. These part vectors can be viably gotten together with AI figuring's to make computational markers and examination systems for various endeavours in bioinformatics and structure science.

BioSeq-analysis

With the heavy slide of common groupings delivered in the post-genomic age, one of the most testing issues is the way to computationally analyse their structures and limits. Man-made intelligence systems are expecting key occupations at the present time. Customarily, markers subject to AI frameworks contain three central advances: feature extraction, pointer improvement and execution appraisal. Though a couple of Web servers and stay singular instruments have been made to empower the natural course of action assessment, they simply focus on individual advance. At the present time, this examination a mind blowing Web server called BioSeq-Analysis has been proposed to normally complete the three key steps for building a marker. The customer simply needs to move the benchmark instructive assortment. BioSeq-Analysis can make the upgraded pointer subject to the benchmark educational file, and the show measures can be represented as well. Also, to grow customer's solace, preliminary outcomes showed that the pointers made by BioSeq-Analysis even defeated some front line procedures. It is predicted that BioSeq-Analysis will transform into a significant gadget for characteristic progression examination.

t-LSE

Protein-proteinaffiliation (PPI) frameworks give encounters into the perception of natural techniques, work, and the crucial complex transformative instruments of the cell. Showing PPI orchestrate is a critical and chief issue in structure science, where it is still of huge concern to find an unrivalled fitting model that requires less assistant assumptions likewise, is logically solid against the huge piece of uproarious PPIs. At the present time, propose another methodology called t-key semantic embedding (t-LSE) to exhibit PPI frameworks. t-LSE endeavour's to adaptively get comfortable with an estimation introducing under the direct geometric assumption of PPI frameworks, moreover, a nonangled cost work was gotten to deal with the disturbance in PPI frameworks. The preliminary outcomes show the transcendence of the assault of t-LSE over other framework models to PPI data. In addition, the solid mishap work got here prompts immense updates for dealing with the disturbance in PPI compose. The proposed model could thusly support further diagram based examinations of PPIs and may help assemble the disguised crucial natural data.

PROPOSED SYSTEM

Microarray dataset


A microarray is a lab instrument used to distinguish the outflow of thousands of qualities simultaneously. DNA microarrays are magnifying lens slides that are printed with a great many little spots in characterized positions, with each spot containing a realized DNA arrangement or quality. Frequently, these slides are alluded to as quality chips or DNA chips. The DNA atoms connected to each slide go about as tests to identify quality articulation, which is otherwise, called the transcript me or the arrangement of delivery person RNA (mRNA) transcripts communicated by a gathering of qualities. The datasets were all human microarray quality articulation information recovered from the GEO database. We at first gather ten liver disease related datasets. Since we need to discover differentially communicated qualities among wellbeing and liver malignancy conditions, we sifted through some datasets lastly kept three datasets. Their GEO promotion numbers are GSE84402, GSE76427, GSE64041, separately. They are gotten from various sorts of tissues and have various examples. The fundamental data of every datum set is appeared in Table 1.

Table 1: Micro array Dataset.

Accession	Samples	Tissues	Organism
GSE84402	28	HCC tissues corresponding non-cancerous tissues	homosapiens
GSE76427	167	Primary HCC tumor tissue , Adjacent non-tumor tissue	homosapiens
GSE64041	125	Tumor from HCC patients non-tumor liver from HCC patients normal liver	homosapiens

Differentially expressed genes (DEGs)


GEO2R was applied to recognize qualities that are differentially communicated across tumour and non-tumour tissues. GEO2R is a pleasant web apparatus that can be utilized to look at least two gatherings of tests in a GEO Series to recognize DEGs between exploratory conditions in an intelligent manner. Balanced P-values were processed to lessen the bogus positive rate through the default technique for Benjamin and Hochberg bogus revelation rate. Our cut off standard of choosing DEGs is the balanced P-esteem <=0:01and jlogFCj>=0:5 (Figures 1 and 2).



Common differentially expressed genes

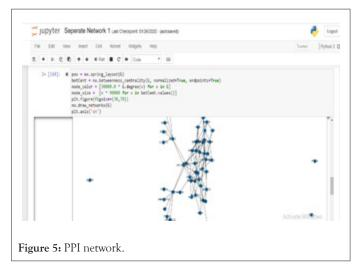
For each GO articulation, we need to check the repetition (k) of mannerism in the examination set (n) that are identified with the term, and the repeat (K) of facet in the masses set (N) that are associated with a comparable term. By then we test how likely would it be to secure at any rate k characteristics identified with the term if n habit would be aimlessly inspected from the masses, given the repeat K and size N of the people. The best possible quantifiable test is the one-followed variety of Fisher's cautious test, in any case called the hyper geometric test for over depiction. Right when the one-followed variation is applied, this test will calculate the probability of finding in any occasion the model repeat, given the masses repeat. The hyper geometric dissemination evaluates effectively the probability of k triumphs in n draws, without replacement, from a restricted masses of size N that contains definitely K productive things.

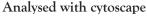
Pathway examination is an amazing asset for understanding the science fundamental the information contained in enormous arrangements of differentially-communicated qualities, metabolites, and proteins coming about because of present-day high-throughput profiling technologies. The focal thought of this methodology is to aggregate these not insignificant arrangements of individual highlights into littler arrangements of related organic highlights (qualities and metabolites), normally dependent on natural procedures or cell parts in which qualities, proteins, and metabolites are known to be included (Figures 3 and 4).



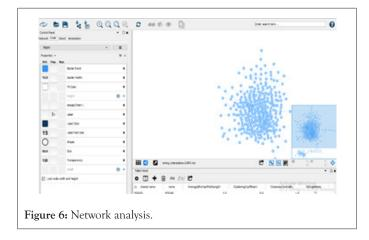
PPI network

Protein-protein correspondences (PPIs) are the mortal association of high unequivocally created connecting at any rate two protein particles because of biochemical occasions guided by affiliations that solidify electrostatic exertion, hydrogen holding, and the hydrophobic impact. Many are obvious relationship with the atomic association between chains that happen in a cell or a living structure in a particular bio molecular setting. Proteins conflictingly act alone as their capacities will, generally speaking, be controlled. Different sub-atomic philosophy inside a cell is done by sub-atomic machines that are worked from various protein segments filtered through by their PPIs. These planned endeavour's make up the alleged interatomic of the living being, while atypical PPIs are the explanation behind different storing up related contaminations, for example, Creutzfeldt-Jakob, Alzheimer's diseases. PPIs have been concentrated with different techniques and from substitute points of view: characteristic science, quantum science, atomic parts, and signal transduction, among others. This data empowers the advancement of giant protein joint exertion structures - like metabolic or natural/ epigenetic systems - that step in the to and fro development information on biochemical falls and sub-atomic etiologic of ailment, also as the exposure of putative protein central purposes of mending interest (Figure 5).

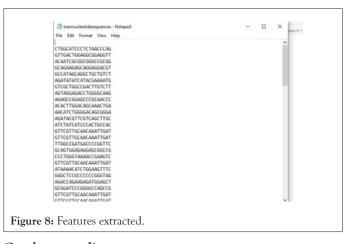




Cytoscape is an unfurled source bioinformatics programming stage for imagining sub-nuclear participation frameworks and fusing with quality enunciation account and other air data. Additional features are available as modules. Modules are open for organize and nuclear profiling examinations, new plans, additional report bunch support and relationship with databases and glancing in tremendous frameworks. Modules may be made using the Cytoscape open Java programming plan by anyone and module arranges headway is engaged. Cytoscape moreover has a JavaScript-driven sister adventure named Cytoscape.js that can be used to dismember and picture outlines in JavaScript conditions, like a portel. While Cytoscape is most regularly used for natural research use, it is realist to the extent use. Cytoscape can be used to envision and explore organize outlines of any kind including center points and edges (e.g., casual networks). A key piece of the inheritance think up Cytoscape is the usage of modules for specific features. Modules are made by focus architects and the more imperative customer organize (Figures 6,7 and 8).



i la	-	heard	Interest	Coates	Outerin	Castral	in.	ethici i	dinglet	in nume	Selection in	intert	Number D	Patracy.	Induity	whethed	Sall and	D s draved na	ines.	Interiorio	i.
1	-	5,0002		0.299429			-		Fit:5E	MRC	5		8		CAPUS			0 MiRKL			
		434225		6,215726			27	- 10	Fig.SE	FN00	25	- 2			1,7200	FASE		6 FNGR	-	-	
÷		5.902019		6107548			2	12	Field.	ITVO	2	- 2			0.626725			DWD 0	-	-	
		6.12564		0.25767			2	12	Field.	0922		- 1			1.589566			0.0922	-		
÷		4.507%		0.35367			î.	-	FALSE	DANI	5	1			14530	DASE		19440.0			
1		4,502957		0.239967			1	10	rast.	COAM		1			0.7236	FASE		MADD 0		0	
i.		7,34290		0.18052			1	10	Failst.	60,643	1	-	0		0.5(211)	FASE		0 GOUGAD		0	
÷		4.90250		0,20204			1	10	FASE	OPEAL		1	0		0.05236			D CYPSIAL			
0		5,8964		0.38501			2	12	FASE	40711	2	-	0		0.423104	FASE		0.40Pt1			
	426			0.25704			î.	- 10	FASE	SCORE	2	- 1	0		0.589612	FASE		0 SLCOM			
	430			0.2			1	10	FASE	CION	4	1	0	0	0.652308	FASE		0 CISCAN			
1	40	4,223673		0.21768			1		FASE	HIGHLIGH	17	1	0	0	0.70294	FASE		C HINKING		. 0	
1	-63	6.052734		\$3508			1	13	Fig.5E	CHEMICS.	1	- 1	0		0.546723	FASE		COPOLO		6	
5	125	5.598626		6.39682			1	13	FALSE	ROBOL	2	1	0	0	6.306348	FASE		D ROBOS			
¢.	525	5.854675		017004			1	12	FALSE	CONSC	2	1	0	0	0.020364	FASE		e coxec			
ł,	364	1		1			1	1	FALSE	MAN	1	1	0		1	FASE		0 Million			
ŧ.	50	1		1			1.	1	FALSE	100728	1	1	. 0		1	FASE		0 Mil/18			
6	577	5.40627		03040			1	10	FALSE	504728	4	1	0	. 0	1.67%	FASE		0.508738		. 0	
6	57	548627		0.10492			1	10	FASE	SERVIA	4	1	0	0	0.6776	FASE		ALVING 0		. 0	
1	562	6.22540		0.38754			1	10	FRIST	2508	2	1	0	0	0.390.0	FASE		0 2528	and With	dana d	
-							-	- 10	P	-					8.755.775	12.19			Contract of		-
		COPO	where it is	where it	- (R									1.50							



One-hot encoding

A major piece of the pre-processing is something encoding. This implies speaking to each bit of information such that the PC can see, thus the name encode, which truly signifies" convert to [computer] code". There's a wide range of methods for encoding, for example, Label Encoding, or as you may of speculated, One Hot Encoding. Mark encoding is instinctive and straightforward (Figure 9).

File (Ell Vers met) Col serve Hopps rep E + 3 + 0, 0, 0 + 4 + 6 m B C + Con + B served, result + config results: Torque configure, result() profileway, result() profileway, result() (result+1 + 3 kal, config. Investiger torstform()equa(outer, result(), +())) (result+1 + 3 kal, config. Investiger torstform()equa(outer, result(), +()))	Suited (Pyther3.0
<pre>integr (house - surger (house-iterate-integr (house), i) seeter, model + seeter, noder-iter (house-iterate-integr (house), printipent, model # former (house cample integrit + label, model.house, transfunc()argan(met, model(h, :)))</pre>	
ontet_secoled + contet_secoler.fit_transform(integer_secoled) print(secoled) # (meet_fitte complet [meeted + likel_secoler.inverse_transform([arguma(ontet_secoled[1, :[)])	
(*10044101711841094) *UTHENDBOORDAUT*** INAUTOXICOURCEMENT VOLUMENT NUMBER (*10050000000000000000000000000000000000	

Long short term memory

Long transient memory (LSTM) units or squares are a bit of a monotonous neural framework structure. Discontinuous neural frameworks are made to utilize explicit sorts of fake memory shapes that can help these man-made mental ability undertakings to even more effectively duplicate human thought. The dreary neural framework uses long transitory memory squares to offer setting to the way in which the program gets sources of info and makes yields. The long transient memory square is an incredible unit with various parts, for instance, weighted wellsprings of data, inception limits, commitments from past squares and potential yields (Figures 10-12).




Figure 11: Training data. • #frailSMOxptight • * • #frailSMOxpt

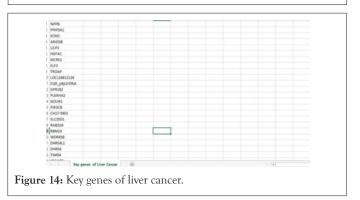
Figure 12: Predictions.

One hot decoder

In computerized circuits and AI, one-hot is a gathering of bits among which the legitimate mixes of qualities are just those with a solitary high (1) piece and all the others low (0). A comparative usage wherein all bits are '1' with the exception of one '0' is now and then called one-cold. In measurements, sham factors speak to a comparative system for speaking to straight out information (Figures 13 and 14).

File Edit	Vew Inset Cell Kemel Widgets Help	hand (Ameri		
5 + > 0	B + + + + + + + + + + + + + + + + + + +			
	woode drame (b, b, c, b, 1, b, b, b, b, c, b, c, b, c, b, b, b, b, c, b, c, b, c, b, c,			
	encoded detex: {0, 8, 0, 8, 0, 1, 0, 1, 0, 8, 0, 8, 0, 8, 0, 8, 0, 8, 0, 8, 0, 8, 0, 8, 0, 8, 0, 1, 0,			

Figure 13: One hot decoding sequences.



CONCLUSION

A perspective was proposed to anticipate the key characteristics of the afflictions. These key characteristics may be the potential biomarkers of the diseases and fill in as the potential concentrations for treating the disorders. Here, the liver harmful development was investigated. To recognize the key characteristics of the liver harmful development with high accuracy, a joined various microarray quality explanation datasets related to the liver cancer used. By then perceive their normal DEGs (Differentially Expressed Genes) which will result more exact than those from individual dataset. The datasets are commonly human microarray quality verbalization data recouped from the GEO (Gene Expression Omnibus) database and need to find differentially imparted characteristics among prosperity and liver infection conditions. Considering these characteristics, a proteinprotein collaboration framework can be fabricated and analysed to recognize the characteristics tests that are having higher effect in the network. These quality models are set up by using a neural

framework LSTM. From this readied neural framework, the key centre points can be perceived and they can be considered as the key characteristics of liver illness.

ACKNOWLEDGMENT

We thankfully acknowledge Principal Dr. Mathew K, MA College of Engineering for providing the facilities and for all the encouragement and support. We would like to thank the faculty members of Computer Science and Engineering Department for their critical advice and direction, without which the project would not have been possible. At long last, we thank every one of our friends for their kind cooperation and encouragement.

REFERENCES

- 1. Pan H, Fu X, Huang W. Molecular mechanisms of liver cancer. Anticancer Agents Med Chem. 2011;11:493-499.
- 2. Ferlay J, Soerjomataram I, Dikshit R, Eser S, Mathers C, Rebelo M, et al. Cancer incidence and mortality worldwide: Sources, methods and major patterns in globocan 2012. Int J Cancer. 2015;136-201-213.
- 3. Soerjomataram I, Lortet-Tieulent J, Parkin DM, Ferlay J, Mathers C, Forman D, et al. Global burden of cancer in 2008: A systematic analysis of disabilityadjusted life-years in 12 world regions. Lancet. 2012;380:1840-1850.
- Altekruse SF, McGlynn KA, Reichman ME. Hepatocellular carcinoma incidence, mortality, and survival trends in the united states from 1975 to 2005. J Clin Oncol. 2009;27:1485-1491.
- Deng SP, Zhu L, Huang DS. Mining the bladder cancerassociated genes by an integrated strategy for the construction and analysis of differential co-expression networks. BMC Genom. 2015;S4.

- 6. Predicting hub genes associated with cervical cancer through gene coexpression networks. IEEE/ACM. TCBB. 2016;13:27-35.
- Deng SP, Lin D, Calhoun VD, Wang YP. Schizophrenia genes discovery by mining the minimum spanning trees from multidimensional imaging genomic data integration in Bioinformatics and Biomedicine (BIBM), 2016 IEEE International Conference on. IEEE. 2016:1493-1500.
- 8. Motter AE, Zhou C, Kurths J. Network synchronization, diffusion, and the paradox of heterogeneity. Phys Rev. 2005;71:016116.
- Huang DS, Zhang L, Han K, Deng S, Yang K, Zhang H, et al. Prediction of proteinprotein interactions based on proteinprotein correlation using least squares regression. Curr Prot Pept Sci. 2014;15:553-560.
- Wang J, Vasaikar S, Shi Z, Greer M, Zhang B. Webgestalt 2017: A more comprehensive, powerful, flexible and interactive gene set enrichment analysis toolkit. Nuc Acids Res. 2017.
- Thorn CF, Klein TE, Altman RB. Pharmgkb: The pharmacogenomics knowledge base. Pharmacogenomics: Methods and Protocols. 2013;311-320.
- 12. Jourquin J, Duncan D, Shi Z, Zhang B. Glad4u: Deriving and prioritizing gene lists from pubmed literature. BMC Genom. 2012;13:S20.
- 13.Yan G, Zhou T, Hu B, Fu ZQ, Wang BH. Efficient routing on complex networks. Physical Rev E. 2006;73:046108.
- 14. Pastor-Satorras R, Vespignani A. Immunization of complex networks. Physical Rev E. 2002;65:036104.
- 15.Gao C, Wei D, Hu Y, Mahadevan S, Deng Y. A modified evidential methodology of identifying influential nodes in weighted networks. Physica A. 2013;392:5490-5500.