

# Cellulose Acetate-Graft-Poly (Methyl Methacrylate): A "Graft from" Approach of Nitroxide Mediated Radical Polymerization

Vernon Tebong Mbah<sup>1\*</sup>, Celli A<sup>2</sup>, Cipolletti R<sup>1</sup>, Sabbatini S<sup>1</sup>, Stipa P<sup>1</sup>

<sup>1</sup>S.I.M.A.U., Department of Chemistry, Marche Polytechnic University, Brecce Bianche, Ancona, Italy; <sup>2</sup>Department of Civil, Chemical, Environmental and Materials Engineering (DICAM), Bologna University, Bologna, Italy

# ABSTRACT

Poly (methyl methacrylate) was grafted onto cellulose acetate backbone using a "graft from" of Nitroxide Mediated Radical Polymerization (NMRP). The formation of cellulose acetate-co-poly (methyl methacrylate) using N-tert-butyl-N- (1-diethylphosphono-2,2-dimethylpropyl) (SG1)-nitroxide based macroalkoxyamine system was confirmed by FTIR and NMR analyses. The copolymer exhibited living characteristics as shown by NMR. DSC investigations showed a copolymer with a rich poly (methyl methacrylate) phase around 120°C and a rich cellulose acetate phase at around 175°C.

**Keywords:** Cellulose acetate; Nitroxide mediated polymerization; N-tert-butyl-N- (1-diethylphosphono-2,2-dimethylpropyl) nitroxide (SG1); Poly (methyl methacrylate); Nitroxide mediated radical polymerization; Copolymer

# INTRODUCTION

Natural polymers, biopolymers and monomers from renewable resources [1-4] have been modified [5,6] by a variety of polymerization techniques. However, the chemical synthesis of biopolymers and modification of natural polymers are restrained due to their inherent nature. Copolymerization [7-9] of biomonomers and natural polymers with synthetic ones is one the most functional ways to modify natural polymers. Besides, the robust mechanical properties possessed by synthetic polymers are still desired in many applications. Furthermore, combining the properties of natural and synthetic polymers will produce a versatile material with even more excellent properties [10,11] as well as biodegradability [12-14]. Cellulose acetate which is obtained from the acetylation [15-17] of cellulose (the most abundant natural polymer on the surface of the earth) can boast of some excellent properties such as mechanical strength [18] compared to synthetic polymers. Other polysaccharides such as starch, chitosan, glucan and xanthan are also potential replacement to synthetic polymers because of the intrinsic properties [19] of the former which are comparable to those latter.

Nitroxide mediated radical polymerization (NMRP) amongst other modern controlled [20-23] radical polymerization

techniques such as atom transfer radical polymerization (ATRP), ring opening polymerization (ROP) and reversible addition chain transfer polymerization (RAFT) has been extensively employed in the synthesis of biopolymers and synthetic polymers and the modification of natural polymers to obtained welldefined architectures [22,24-28]. NMRP stands because it is a facile metal free process and does not require any additional substances to initiate or perform polymerization. Chitosan [29] was heterogeneously modified with styrene and sodium 4styrenesulfonate by Lefay et al. 2013 through NMRP. Poly (Nacryloyl-l-amino acid) was grafted on cellulose backbones through RAFT [30] polymerization by Liu et al. 2014. Polystyrene-graft-cellulose acetate was prepared in 2015 by Moreira et al. using controlled NMRP [7,31-33]. Cellulose and its derivatives have been grafted with polymethyl methacrylate through other polymerization techniques such as ATRP [34]. It should be also noted that there is no evidence supporting the complete elimination of the metal catalyst after the copolymer synthesis through ATRP. The presence of metal residues in the copolymer renders it unsuitable for bioapplications. However, the first synthesis of cellulose acetate-co-polymethyl methacrylate using so-called "graft from" [35-37] approach of nitroxide mediated radical polymerization to the best of my knowledge. The utilization of SG1 [37-41] nitroxde in the graft from NMRP,

\*Correspondence to: Vernon Tebong Mbah, S.I.M.A.U., Department of Chemistry, Marche Polytechnic University, Brecce Bianche, Ancona, Italy, Tel: +393476086533; E-mail: vernonmbah@gmail.com

Received: December 12, 2019, Accepted: January 29, 2020, Published: February 07, 2020

Citation: Mbah VT, Celli A, Cipolletti R, Sabbatini S, Stipa P (2020 Cellulose Acetate-Graft-Poly (Methyl Methacrylate): A "Graft from" Approach of Nitroxide Mediated Radical Polymerization. J Chem Eng Process Technol 11:399. doi: 10.35248/2157-7048.20.11.399

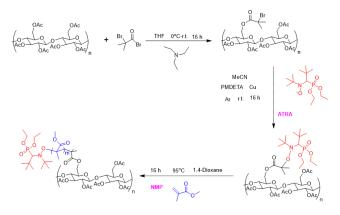
**Copyright:** © 2020 Mbah VT, et al. This is an open-access article distributed under the terms of the Creative Commons Attribution License, which permits unrestricted use, distribution, and reproduction in any medium, provided the original author and source are credited.

surmounts the difficulties due to steric hindrance encountered in modifying natural polymers and macromolecules through NMP.

# MATERIALS AND METHODS

Methyl methacrylate purchased from Sigma-Aldrich was purified by passing through aluminium oxide. 2M sodium hydroxide and hydrochloric acid and distilled water were purchased at Sigma-Aldrich. Bromoisobutyryl bromide (BIBB), triethylamine (TEA), dichloromethane (DCM), tetrahydrofuran (THF), acetonitrile (MeCN), dimethylformamide (DMF) were also purchased from Aldrich N-tert-butyl-N- (1-diethyl phosphono-2,2dimethylpropyl) nitroxide (SG1) obtained from Arkema, France. Solvents such as hexane, ethyl acetate (EtOAc) and methanol (MeOH) were purified by simple distillation. THF and 1,4-Dioxane were refluxed over Na/benzophenone and freshly distilled before use. Dry DCM was freshly distilled over P<sub>2</sub>O<sub>5</sub>.

#### Synthesis



**Figure 1:** Nitoxide mediated radical polymerization of cellulose acetateco-poly (methyl methacrylate).

## Cellulose acetate-bromide (CA-Br)

2 g of CA was dissolved in 10 ml of distilled THF in a 3-neck round bottom flask. The mixture was stirred until a homogenous solution was formed and then 5 ml of TEA (3.63 g, 35.85 mmol) was added. Argon was flushed into the flask to prevent moisture. Through an arm funnel 3 ml of bromoisobutyryl bromide (5.58 g, 24.27 mmol) was added dropwise at 0°C under stirring. The mixture was stirred at this temperature for 1 hr and then left at room temperature to react for 16 hrs. The crude product was centrifuge in order to separate the unwanted salt from the liquid product. The crude product was then precipitated in excess hexane to obtain pure white product which was dried on the rotavapor at 50°C.

#### Cellulose acetate-SG1 macroalkoxyamine (CA-SG1 MA)

1 g of CA-Br was dissolved in 10 ml of MeCN, then 0.946 g, 3.21 mmol of SG1 and 0.09 g, 0.32 mmol of Cu added. The mixture was deoxygenated for 20 min and then PMDETA was introduced into the reaction mixture. The mixture was allowed to react under argon at room temperature for about 16 hrs. The crude product was dissolved in ethyl acetate, washed with HCl

and the volume was reduced by heating at  $35^{\circ}$ C on the rotavapor. The product was again dissolved in ethyl acetate and washed with NaHCO<sub>3</sub> in order to remove HCl. The ethyl acetate was removed by means of a rotavapor and the final product (white solid) washed with water several times before drying on the rotavapor at 50°C.

#### Cellulose acetate-co-poly (methyl methacrylate)

100 mg of CA-SG1 macroalkoxyamine, 100 mg, 1 mmol of methyl methacrylate (MMA) were dissolved in 2 ml of 1,4-Dioxane in a vial. The mixture was deoxygenated for 20 min and heated at 95°C for over 16 hrs. The mixture was allowed to cool after 16 hrs and the crude product was precipitated in cold excess methanol. Another sample was synthesized under the same conditions and purified by precipitation in water to obtain the final product. Both final products were dried on the rotavapor at 50°C obtaining a yield of about 50%.

#### Fourier transform infra-red (FTIR) spectroscopy

In this work, all samples were analyzed by means of a 5.3.1 Perkin-Elmer Spectrum GX FT-IR System spectrophotometer in the range between 4000-5000 cm<sup>-1</sup>. Most of them were analyzed using the diffuse reflection method, mixing 1 mg of sample with 100 mg of an alkali halide, such as KBr, which does not contain bands in the mid-IR region of the spectrum. With this measurement method, background measurement is first performed on the KBr packed into the sample plate of the diffuse reflectance accessory. Next, the sample powder is diluted to 0.1% to 10% in the KBr powder and packed into the sample plate for infrared spectrum measurement. Samples dispersed in halide powder must be homogenously dispersed, with a particle size small enough not to cause scatter (theorectically <2 microns). Spectral analysis was performed in reflectance, with a spectral resolution of 4 cm<sup>-1</sup> and 32 scans. Each spectrum was baseline corrected and normalized. To measure IR spectra of polymer solutions, they were pipetted into an IR cell with two NaCl windows (20×2 mm). Spectral analysis was performed in transmission mode with a spectral resolution of 4 cm<sup>-1</sup> and 32 scans. The background spectrum was obtained using the two NaCl windows without sample solution.

#### Nuclear magnetic resonance (NMR) analysis

<sup>1</sup>H NMR spectra were recorded at 400 MHz with a Varian Mercury 400 spectrometer (chemical shifts are in part per million downfield from TMS); the solvents used were DMSO and CDCl<sub>3</sub>. All air-sensitive reactions were carried out in heat-gun-dried glassware under an inert atmosphere of argon *via* standard Schlenk techniques.

# **RESULTS AND DISCUSSION**

Cellulose acetate-co-polymethyl methacrylate was synthesized in a three-step process according to Figure 1 above. An esterification was first of performed on cellulose acetate with bromoisobutyryl bromide thereby functionalizing the acetate groups. The second step is the formation of cellulose acetate macroalkoxyamine with SG1 nitroxide in a process of atom radical transfer addition (ATRA). And in the last step, polymethyl methacrylate was grafted from the

macroalkoxyamine through NMP performed at 90°C to form the copolymer.

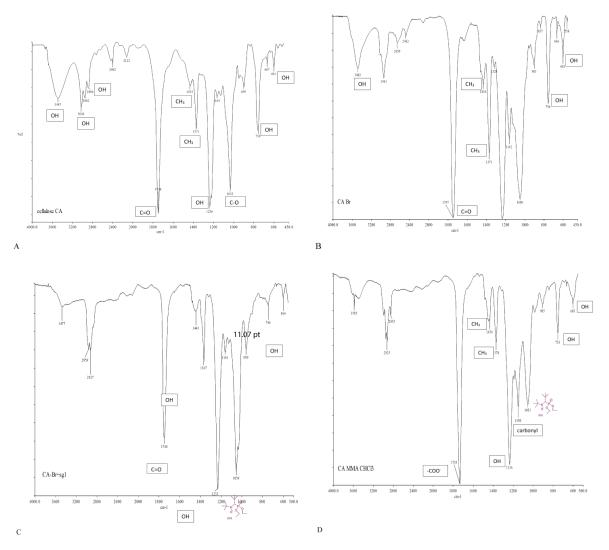


Figure 2: (A) FTIR spectra of cellulose acetate, (B) Cellulose acetate-bromide, (C) Cellulose acetate-SG1 macroalkoxyamine, (D) Cellulose acetate-copolymethyl methacrylate.

The peaks at 3487, 3026, 2886, 1369, 1236, 755 and 601 cm<sup>-1</sup> are attributed to the OH groups of CA and those at 1748, 1433, 1371, and 1033 cm<sup>-1</sup> show the presence of the acetyl group (Figure 2A). In Figure 2B, the band at 1748 cm<sup>-1</sup> has intensified probably due to the presence of another C=O ester bond from reaction of cellulose with BIBB. Meanwhile, in CA-SG1 the emergence of the peak at 1054 cm<sup>-1</sup> confirms the presence of SG1 (Figure 2C). The new peak at 1733 cm<sup>-1</sup> can be attributed to the \_COO- stretching vibration in PMMA and the characteristic peak for methyl methacrylate homopolymer at 1150 cm<sup>-1</sup> from carbonyl groups confirming the CA-co-PMMA polymer (Figure 2D). These results are coherent with that in the literature [42–45].

The peaks from 3.69 to 5.09 ppm in Figure 3A represent the hydroxyl groups of cellulose while acetyl groups are represented by the area around 2.0 ppm. The peak at 2.5 ppm is that of DMSO. The occurrence of a new peak at 1.46 ppm in Figure 3B which represents the bromide addition, in the formation of cellulose acetate-bromide while the peak at 7.5 ppm shows

chloroform. t-butyl protons from SG1 made their appearance at around 1.0 ppm in Figure 3C, showing the formation of the cellulose acetate-SG1 macroalkoxyamine. In the cellulose-copolymethyl methacrylate polymer, the presence of polymethyl methacrylate is indicated by a new peak at 3.62 ppm, thereby confirming the formation of the copolymer in line with the literature [42]. The presence of t-butyl protons from SG1 in the copolymer indicates that it possesses a living character and further polymerization with other monomers is possible. The living character of polymers synthesized through NMP is a high ground for the formation of tailored polymer architectures.

DSC tests were performed from 50°C to 250°C with a scanning speed of 20°C/min. DSC results are in all cases compatible with the structure of "grafted copolymers". For both CA-PMMA samples, two glass transition temperatures (Tgs) for two separate phases were recorded; a phase rich in PMMA with Tg around 120°C and a rich CA phase with Tg around 175°C. Concerning these values, the Tg of the phase richer in PMMA is higher compared to that of the PMMA homopolymer. Furthermore,

the Tg of the sample richer in CA is lower with respect to that of the pure CA homopolymer, also indicating a partial miscibility between the two polymers. The two samples showed in Figure 4 were obtained by precipitation using different solvents (methanol and water) but, interestingly, the same results were found. This confirms that, the crude cellulose acetate-copolymethyl methacrylate synthesized by the procedure described in this work can be purified by either precipitation in cold water or methanol [46-51].

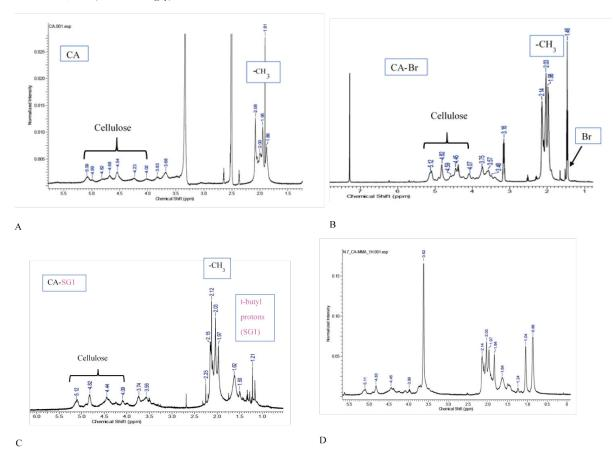
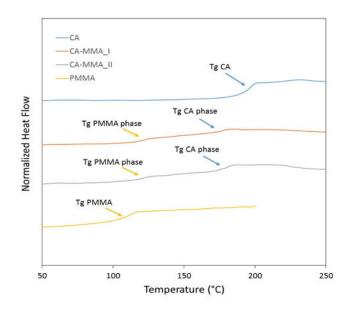


Figure 3: (A) <sup>1</sup>H NMR analyses of cellulose acetate, (B) Cellulose acetate-bromide, (C) Cellulose acetate-SG1 macroalkoxyamine, (D) Cellulose acetate-co-polymethyl methacrylate.



**Figure 4:** Cellulose acetate (CA), cellulose acetate-co-poly (methyl methacrylate (CA-MMA\_I) precipitated in methanol, cellulose acetate-co-poly (methyl methacrylate (CA-MMA\_II) precipitated in water.

## CONCLUSION

Polymethyl methacrylate was successfully grafted on cellulose acetate backbone through the "graft from" approach of nitroxide mediated polymerization confirmed by FTIR, <sup>1</sup>H NMR and DSC. This is a very effective approach for copolymer synthesis. The graft from approach was facilitated by the formation of a macroalkoxyamine in a previous step using an atom transfer radical addition process. The copolymer possessed a living character as a result of the persistent radical effect and can act as a macroalkoxyamine, monomer and initiator in subsequent polymerization with other monomers. Moreover, its mechanical strength is portrayed by the high glass transition temperatures between the different phases. Since NMRP is one of the controlled polymerization techniques, the kinetics of will be studied in subsequent works.

# REFERENCES

 Wang HJ, Rong MZ, Zhang MQ, Hu J, Chen HW, Czigany T. Biodegradable foam plastics based on castor oil. Biomacromolecules. 2008;9:615–623.

- 2. Babu RP, O'Connor K, Seeram R. Current progress on bio-based polymers and their future trends. Prog Biomater. 2013;2:8.
- 3. Tschan MJL, Brule E, Haquette P, Thomas CM. Synthesis of biodegradable polymers from renewable resources. Polym Chem. 2012;3:836-851.
- 4. Narine SS, Kong X. Vegetable oils in production of polymers and plastics. Bailey's Ind Oil Fat Prod. 2005;279–306.
- Cumpstey I. Chemical Modification of Polysaccharides. ISRN Org Chem. 2013;1-27.
- Tizzotti M, Charlot A, Fleury E, Stenzel M, Bernard J. Modification of polysaccharides through controlled/living radical polymerization grafting-towards the generation of high performance hybrids. Macromol Rapid Commun. 2010;31:1751– 1772.
- 7. Moreira G, Fedeli E, Ziarelli F, Capitani D, Mannina L, et al. Synthesis of polystyrene-grafted cellulose acetate copolymers *via* nitroxide-mediated polymerization. Polym Chem 2015;6:5244 – 5253.
- 8. Karaj-Abad SG, Abbasian M, Jaymand M. Grafting of poly[ (methyl methacrylate)-block-styrene] onto cellulose *via* nitroxide-mediated polymerization, and its polymer/clay nanocomposite. Carbohydr Polym. 2016;152:297–305.
- Coseri S, Nistor G, Fras L, Strnad S, Harabagiu V, Simionescu BC. Mild and selective oxidation of cellulose fibers in the presence of N-hydroxyphthalimide. Biomacromolecules. 2009;10: 2294– 2299.
- 10. Meshram MW, Patil VV, Mhaske ST Thorat BN. Graft copolymers of starch and its application in textiles. Carbohydr Polym. 2009;75:71-78.
- 11. Kalia S, Sabaa MW. Preface. Polysaccharide Based Graft Copolymers. Springer. 2013.
- Woolnough CA, Yee LH, Charlton T, Foster LJR. Environmental degradation and biofouling of 'green' plastics including short and medium chain length polyhydroxyalkanoates. Polym Int 2010;59:658-667.
- 13. Scott G. 'Green' polymers. Polym Degrad Stab. 2000;68:1-7.
- Okada M. Chemical syntheses of biodegradable polymers. Prog Polym Sci. 2002;27:87-133.
- 15. Ayucitra A. Preparation and characterisation of acetylated corn starches. Int J Chem Eng Appl. 2013;3:156–159.
- Luo Z, Zhou Z. Homogeneous synthesis and characterization of starch acetates in ionic liquid without catalysts. Starch. 2012;64:37-44.
- Mahmoudi Najafi SH, Baghaie M, Ashori A. Preparation and characterization of acetylated starch nanoparticles as drug carrier: Ciprofloxacin as a model. Int J Biol Macromol. 2016;87:48–54.
- Aquino ACMM, Jorge JA, Terenzi HF Polizeli MLTM. Thermostable glucose-tolerant glucoamylase produced by the thermophilic fungus Scytalidium thermophilum. Folia Microbiol. 2001;46:11–16.
- 19. 6th World Congress on Biopolymers. 2017, Paris, France.
- Ryan J, Aldabbagh F, Zetterlund PB, Yamada B. Nitroxidemediated controlled/living radical copolymerizations with macromonomers. React Funct Polym. 2008;68:692–700.
- Dire C, Magnet S, Couvreur L, Charleux B. Nitroxide-mediated controlled/living free-radical surfactant-free emulsion polymerization of methyl methacrylate using a poly (methacrylie acid)-based macroalkoxyamine initiator. Macromolecules 2009;42:95–103.
- 22. Nicolas J, Brusseau S, Charleux B. A minimal amount of acrylonitrile turns the nitroxide-mediated polymerization of

methyl methacrylate into an almost ideal controlled/living system. J Polym Sci Part A Polym Chem. 2010;48:34-47.

- Nicolas J, Guillaneuf Y, Bertin D, Gigmes D, Charleux B. Nitroxide-Mediated Polymerization. Prog Polym Sci 2012;10:277– 350.
- 24. Junkers T, Wong EHH, Stenzel MH, Barner-Kowollik C. Formation efficiency of ABA blockcopolymers *via* Enhanced Spin Capturing Polymerization (ESCP): Locating the alkoxyamine function. Macromolecules. 2009;42:5027–5035.
- 25. Esen H, Cayli G. Epoxidation and polymerization of acrylated castor oil. Eur J Lipid Sci Technol. 2016;118:959–966.
- 26. Alkayal N, Durmaz H, Tunca U, Hadjichristidis N. Well-defined polyethylene-based graft terpolymers by combining nitroxidemediated radical polymerization, polyhomologation and azide/ alkyne 'click' chemistry. Polym Chem 2016;7:2986–2991.
- Bruzzano S, Sieverling N, Wieland C, Jaeger W, Thunemann AF, Springer J. Cationic polymer grafted starch from nonsymmetrically substituted macroinitiators. Macromolecules. 2005;38:7251–7261.
- Lessard BH, Maric M. Thiophene decorated block copolymers templated from poly (styrene-alt-maleic anhydride)-block-poly (styrene) one-shot block copolymer: effect of thiophene inclusion on morphology. J Polym Res 2016;23:1–6.
- 29. Lefay C, Guillaneuf Y, Moreira G, Thevarajah JJ, Castignolles P, Ziarelli F, et al. Heterogeneous modification of chitosan *via* nitroxide-mediated polymerization. Polym Chem. 2013;4:322–328.
- Liu Y, Jin X, Zhang X, Han M, Ji S. Self-assembly and chiroptical property of poly (N-acryloyl-l-amino acid) grafted celluloses synthesized by RAFT polymerization. Carbohydr Polym. 2015;117:312–318.
- 31. Tebben L, Studer A. Nitroxides: Applications in synthesis and in polymer chemistry. Angew Chemie. 2011;50:5034–5068.
- 32. Clement B, Trimaille T, Alluin O, Gigmes D, Mabrouk K, Feron F, et al. Convenient access to biocompatible block copolymers from SG1-based aliphatic polyester macro-alkoxyamines. Biomacromolecules. 2009;10:1436–1445.
- 33. Fan X, Wang G, Zhang Z, Huang J. Synthesis and characterization of amphiphilic heterograft copolymers with PAA and PS side chains *via* 'grafting from' approach. J Polym Sci Part A Polym Chem. 2011;49:4146-4153.
- Zhong J, Chai XS, Fu SY. Homogeneous grafting poly (methyl methacrylate) on cellulose by atom transfer radical polymerization. Carbohydr Polym. 2012;87:1869–1873.
- 35. Hua D, Deng W, Tang J, Cheng J, Zhu X. A new method of controlled grafting modification of chitosan *via* nitroxide-mediated polymerization using chitosan-TEMPO macroinitiator. Int J Biol Macromol. 2008;43:43-47.
- Darabi A, García-Valdez O, Champagne P, Cunningham MF. PEGylation of chitosan *via* nitroxide-mediated polymerization in aqueous media. Macromol React Eng. 2016;10:82–89.
- 37. Kwan S, Maric M. Thermoresponsive polymers with tunable cloud point temperatures grafted from chitosan *via* nitroxide mediated polymerization. Polymer. 2016;86:69–82.
- Ren S, Dube MA. Nitroxide-Mediated Polymerization of n-Butyl Acrylate and D-Limonene. Macromol Symp 2016;360:152–159.
- Charleux B, Nicolas J. Water-soluble SG1-based alkoxyamines: A breakthrough in controlled/living free-radical polymerization in aqueous dispersed media. Polymer. 2007;48:5813–5833.
- Guegain E, Delplace V, Trimaille T, Gigmes D, Siri D, Marque SRA, et al. On the structure-control relationship of amidefunctionalized SG1-based alkoxyamines for nitroxide-mediated polymerization and conjugation. Polym Chem. 2015;6:5693–5704.
- 41. Lansalot M, Guillaneuf Y, Luneau B, Acerbis S, Dufils PE, Gaudel-Siri A, et al. A step towards high-molecular-weight living/

controlled polystyrene using SG1-mediated polymerization. Macromol React Eng. 2010;4:403–414.

- 42. Chalid M, Handayani AS, Budianto E. Functionalization of Starch for Macro-Initiator of Atomic Transfer Radical Polymerization (ATRP). Adv Mater Res. 2014;1051:90–94.
- 43. Chun-xiang L, Huai-yu Z, Ming-hua L, Shi-yu F, Jia-jun Z. Preparation of cellulose graft poly (methyl methacrylate) copolymers by atom transfer radical polymerization in an ionic liquid. Carbohydr Polym. 2009;78:432–438.
- 44. Degree of Substitution. Hawley's Condens. Chem Dict. 2009:1-2.
- 45. Huang FY, Wu XJ, Yu Y, Lu Y. Preparation and properties of cellulose laurate (CL)/starch nanocrystals acetate (SNA) bionanocomposites. Polymers (Basel). 2015;7:1331-1345.
- Marx L, Eskandani Z, Hemery P. Synthesis of versatile TIPNObased alkoxyamines. React. Funct Polym. 2009;69:306–318.

- 47. Dufils PE, Chagneux N, Gigmes D, Trimaille T, Marque SRA, Berti D, et al. Intermolecular radical addition of alkoxyamines onto olefins: An easy access to advanced macromolecular architectures precursors. Polymer. 2007;48:5219–5225.
- 48. Audran G, Bremond P, Marque SRA. Labile alkoxyamines: past, present, and future. Chem Commun. 2014;50:7921-7928.
- 49. Wagner CB, Studer A. Synthesis of Macro (alkoxyamines) *via* Hydroboration of Polyolefins with Subsequent Nitroxide Oxidation for Controlled NMP. Macromol Chem Phy. 2010;211:2510-2516.
- Drache M, Mandel K, Schmidt-Naake G. Kinetics of nitroxidecontrolled radical polymerization during the non-stationary state. Polymer. 2007;48:1875–1883.
- 51. Studer A. The persistent radical effect in organic synthesis. Chem Eur J 2001;7:1159–1164.