

Research Article

Open Access

Study of a Natural Leguminous Plants/Cork Oak Association in Kroumirie: An Alternative Solution to Climate Change

Amel E^{1*}, Khaled T², Maroua H¹, Mariem E¹, Abdelwahed L¹ and Zouhaier N¹

¹National Institute of Research in Rural Engineering, Water and Forests (INGREF), Ariana, Tunis, Tunisia

²Faculty of Science of Nature and Life, Tiaret Karman, Tiaret, Algeria

*Corresponding author: Ennajah Amel, National Institute of Research in Rural Engineering, Water and Forests (INGREF), Rue Hédi Karray, BPn10, Ariana 2080 Tunis, Tunisia, Tel: (216)71709033; E-mail: aennajah@yahoo.fr

Received date: July 03, 2018; Accepted date: July 29, 2018; Published date: August 06, 2018

Copyright: © 2018 Amel E, et al. This is an open-access article distributed under the terms of the Creative Commons Attribution License, which permits unrestricted use, distribution and reproduction in any medium, provided the original author and source are credited.

Abstract

Despite the increase of the atmospheric CO2, cork oak (Quercus suber L.) forests don't stop degenerating. Deficits in water balance and in nutritional elements might be the main raisons. Standing as a potential regulator of the ecosystem nutrient dynamics, leguminous plants (Fabaceae, Leguminosae) are a good test case for individual species effects on Tunisian forests. They are the most diverse and widespread group of plants with the capacity of N₂ fixation, and are particularly abundant in Kroumiri forests. The use of natural legume species in Kroumirie, as soil fertility and grassland productivity enhancer, could be very interesting in the assessment of a new national land exploitation strategy aiming to increase carbon sequestration and climate change mitigation. Understanding the impact of these legume species on cork oak, using air nitrogen-fixation technique computation, would be crucial for future land management and policy decisions. A morphological and eco-physiological study of the Cytisus triflorus plant associated with Cork oak was carried out in Tabbouba, at Nefza region. Three sites were selected: CM1 (Cytisus triflorus alone), CM2 (Cork oak associated with Cytisus triflorus) and CM3 (Cork oak only). Morphological (height, diameter, density), physiological (stomatal conductance, water potential, transpiration, photosynthesis) and hydric parameters were measured for the two species. The morphological study results showed no significant difference sites for each species except for density parameter. On the other hand, physiological parameters measured for oaks trees clearly manifested significant differences in photosynthesis, transpiration and hydric conductance between CM2 and CM3 sites. The cork oak in association with the Cytisus are in better growth and productivity conditions than when they are alone.

Keywords: Association; legumes; cork oak; adaptation; climate change

Introduction

The atmospheric CO₂ continue to increase by 2100 between 730-1200 µmol mol⁻¹ [1,2]. As a result and under adequate nutrients and water supplies, plant growth and biomass accumulation through CO2 direct stimulation of photosynthesis are considerably enhanced [3-6]. The average enhancement of trees' photosynthesis due to higher CO2 has been about 60% [7]. However, the responses vary considerably from one species to another [8]. This variation is tightly related to the position of the specie in the crown [9], nitrogen fertility level, season and co-occurring pollutant concentrations [10]. Nitrogen level decreases in the foliage of trees growing under elevated atmospheric CO₂ [11-13]. It is also decreased in the litter [14]. Unlikely, the quantity of litter increases 20-30% under elevated atmospheric CO₂ [15]. Whether or not nutrient mineralization rates will change because of soils high levels of CO₂ has been an unanswered question [16]. It is also uncertain whether decomposition rates will be significantly affected by elevated CO₂, although the bulk of literature in this area suggests that the decrease in leaf litter N, coupled with an increase in lignin concentration, results in a slower decomposition rate [14].

The cork oak is the native hardwood forest species and is the most abundant in the Tunisian territory. It grows in the northwestern provinces starting from the Mediterranean coast and extending southwards over the Kroumirie Mountains to the Mejerda Plain located about 50 km inland [17]. Climate scenarios for the 21st century show a tendency to decrease in summer rainfall and higher temperatures (IPCC 2001) suggesting that the forest could be affected in terms of productivity and mortality. The current climate changes aggravate the decline of Cork oak species. This situation has become worse because of the lack of natural regeneration and the technical operations such as protection and renewal.

Despite the increase of CO_2 atmospheric, cork oak forests keep degenerating and deficits in water balance and in nutritional elements are certainly behind this tendency. Elevated atmospheric CO_2 can substantially alter plant chemistry and leaf surface properties. Thus, it can alter host/pest interactions. For instance, levels of foliar N decline for trees growing under increased atmospheric CO_2 [18-20]. Leguminous plants, which are abundant in Kroumirie, could be a critical regulator of soil nutrient dynamics because of their high foliar nitrogen (N) and potential for symbiotic N fixation.

Legumes (Fabaceae, Leguminosae) are a good test case for individual species effects on Tunisian forest as they are potential regulators of ecosystem nutrient dynamics [5,21,22]. Legumes are the most diverse and widespread group of plants with the capacity of N₂ fixation [23,24] and are particularly abundant in Kroumirie forests [25-27]. Despite a general understanding of legumes as drivers of N dynamics, the impact magnitude of this plant group on our forest soils is poorly quantified. Studying the effects legumes have on soils and on

trees is crucial for understanding how community composition and functional group assemblages influence N dynamics.

Likewise, the natural legume species in Kroumirie are also highly altered; the soils are severely compacted and generally depleted in organic matter, nutrients and microbial life. A vast research program of introduction and selection of herbaceous and woody legume species has been developed in order to select the appropriate species to be used to rehabilitate the degraded cork oak forests. Part of this research is based on the speculation that selecting and increasing the appropriate legume species associated with the cork oak ecosystem should be crucial to increase soil fertility and primary productivity. This work aims to demonstrate the effect of legume species on Cork oak in terms of: water balance, gas-exchange and growth.

Materials and Methods

Associated legume

This study was focused in associating *Cytisus triflorus* with cork oak. Cytisus is one of the most characteristic genera of the Mediterranean flora. This species, native of lands surrounding the Mediterranean Sea, are present in scrubland and garigue on siliceous ground and often on acid soil. This legume is very peculiar. Actually, it has shown a potential strength to resist summer drought and frequent disturbance events, such as fire and grazing. Furthermore, it can form both ectomycorrhizal and arbuscular mycorrhiza [28].

Study area

Three different populations: CM1 (*Cytisus triflorus* alone), CM2 (cork oak associated with Cytisus triflorus), and CM3 (cork oak only) located in Tabouba (region of Nefza) were selected (Table 1).

They belong to the same bioclimatic stage of the Mediterranean wet floor with warm winter variant (sub-floor below) [29]. The sites chosen are circular and have a surface area of 500 m² (12.6 m radius). The circular form makes it possible to cut down the number of limit trees. Also, circular plots on the ground are easy and quick to materialize.

Parameters measured

Morphological parameters: The sampling was carried out for all the individuals of sites. These parameters correspond to the density (number of individuals per unit area), total height of each species and diameter growth at breast height (dbh) for Cork oaks and at the base for Cytisus.

						Geographic coordinates	
Forest	Sector	Soil type	Bioclimatic floor	Indicatif	Altitude (m)	Width	Length
				CM1	288	N36°54.261°	E009°06.175°
Tabouba	Nefza	Flysch sandstone	Wet floor with warm winter- variant	CM2	280	N36°53.725	E009°03.927°
				CM3	280	N36°53.725°	E009°03.927°

Table 1: Main characteristics of sites studied.

Functional and hydric parameters: Measurements were made on 9 individuals per station except CM3 since it had only 4 cork oak individuals. For each individual, two samples of branches were taken. In the laboratory, branches were kept under ventilations and three water stress levels were applied. The first level corresponded to the initial state measured after sampling. The second one corresponded to a moderate water stress level of Ψ b=-1.50 ± 0.50 MPa. The third and last one corresponded to several water stress levels of Ψ b=-4.5 ± 1.50 MPa applied and measured after two to three days. For each stress level, leaf water potential was measured each time for three sheets belonging to the same sample using Scholander's chamber [30]. Functional parameters were measured too.

Gas exchanges were measured using a Li-Cor Li-6400XT Portable Photosynthesis System (Li-Cor, Lincoln, NE, USA) based on the IRGA principle (Infra RedGas Analysis). The leaf stomatal conductance (g, in mol H₂O m⁻²s⁻¹), net carbon assimilation (A, in µmol CO₂ m⁻² s⁻¹), and transpiration (T, in mmol H₂O m⁻²s⁻¹), were measured on the expended leaves of cork oak.. More than eight branches were taken from each site. Under appropriate conditions, they were cut and transported to the laboratory. The bases were kept merged in water in tubes. The experiments were led at a leaf temperature of 25°C and humidity of 50-60%. Leaves were placed under the clamp of the chamber assimilation (6 cm²) and acclimatized for 35 minutes. A program was then developed to vary the CO₂ concentration. For each

concentration applied, the stomatal conductance and the transpiration were measured.

Measurements of conductance were realized using HPFM methods (high pressure flow meter) using a Sperry conductimeter. The technique consisted in infusing degassed water at a positive pressure+P into the freshly cut branch and then measuring the flow at the entrance of this sample. The measured flow values (K_i and K_{max} , mmol s⁻¹) were automatically recorded in a computer connected to the machine. For each sample, Ki and Kmax were measured and the PLC was calculated: PLC=100^{*}(1-K_i/K_{max}).

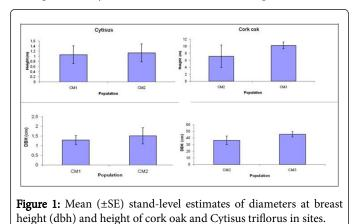
Statistical analysis

Mesurements were the object of a variance analyse to two factors (population and water stress). Significance levels were established at P<0.05. It was completed by a multiple comparison by Newman Keuls test (at 5%) according Dagnelie (1986).

Results and Discussion

The results showed 140 plants /500 m² of Cytisus triflorus in CM1 and 30 plants/ 500 m² in CM3; 17 cork oak trees in CM1 and only 7 in CM3. Morphological parameters of all individuals located inside stations showed no significant differences between individuals of each species (Figure 1).

These results suggest that the *Cytisus* is beneficial for the oak growth. In fact, the root system of the oak is pivotal while that of *Cytisus* is superficial. Indeed, the two species are not in competition for water or nutriments. A deep and dense root development allows the tree to permanently balance water losses due to transpiration [31].



Measurements of leaf water potential show significant differences between sites and species (Cork oak and *Cytisus triflorus*) under severe water stress conditions (Figure 2).

For both species, the first level taken measurements varied between -5.31 and -8.28 bar. The second ones, under moderate stress conditions, varied from -15.9 to -19.61 bar. However, the last and third taken measurements revealed that the legume reached a maximum of

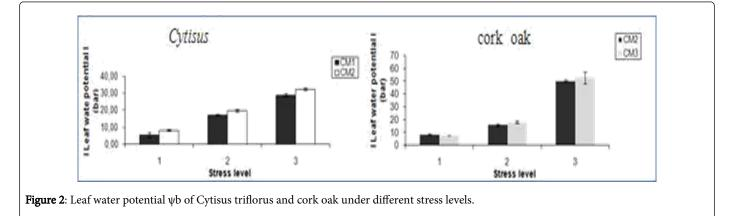
-32.30 bar (\pm 0.57) at CM2 whereas the oak were able to withstand up to - 53 bar (\pm 4.67) at CM3.

Concerning the eco-physiological parameters, results show significant differences in photosynthesis and transpiration between sites under different stress level conditions (Figure 3).

The cork oak behaves better in the presence of legume. With Cytisus triflorus, the photosynthesis and transpiration values of oaks in CM2 were higher than those found alone in CM3 for the three levels of potential. More the leaf water potential decreases, more the photosynthesis and the perspiration decreases. Under stress conditions, the reduction in photosynthetic activity occurs due to CO2 availability decline caused by the restriction of CO₂ diffusion [32] and inhibition of ribulose-1,5-bisphosphate (RuBP) synthesis [33,34]. Even a small decrease in the water potential of a plant causes its stomata to close and, eventually, the intensity of photosynthetic assimilation of CO₂ to decrease. This decrease is less with legume (Figure 3).

Cytisus triflorus is a legume that presents intermediate characteristics between *Sclerophyllous* spp. It is considered as stress-tolerating, and summer deciduous species [35]. In fact, this species supplies the oak with required nitrogen to enhance its tolerance to water stress. Nitrogen treatment affects gas exchange and the photosynthetic capacity of the cork oak plants. Nitrogen fertilizer treatments could promote photosynthetic performance of Quercus suber by stimulating morphological and physiological responses [36]

Foliar and soil nitrogen content of cork in CM2 is higher than CM3. Legumes such as Cytisus are able to help cork oak reduce its vulnerability to stress and then fix foliar nitrogen. The association is beneficial to the soil fertility and therefore to the cork oak growth [37].



Differences in xylem vulnerability were observed through the vulnerability curves for cork oak trees in the two sites. The water potential that induces 50 PLC (ψ 50) is a useful measurement of relative vulnerability of cork oak with and without legume. ψ 50 can range between -11 bar in CM3 and -26 bars in CM2 (Figure 4).

These results show that oaks in CM3 are more vulnerable than those in CM2 where they are associated with Cytisus. Vulnerability to cavitation and stomatal physiology may co-evolve in cork oaks [38]. This is confirmed in CM3 where the cork oaks have the lowest photosynthesis and transpiration values at lowest density. They also have the highest leaf mass per area (LMA) values and the lowest foliar and soil nitrogen contents [37]. The association between species makes it possible to better valorize the environmental resources and exploit the complementarities between functional groups (species that can facilitate access to a resource by another species). Legumes produce almost all of the mineral nitrogen available for the associated plants. Though, the functioning of the association results in the facilitation and competition effects between species [39,40].

Nitrogen supplied by legumes is an essential plant macronutrient that influences plant growth, consequently biomass production and ontogenetic development, thus having a huge impact on plant performance, plant physiology and resource allocation constraints [41-43]. Nitrogen deficiency induces changes in many morphological and physiological parameters such as limitation of growth, leaf number and leaf area [44,45]. In various species, a significant decrease in CO2

Page 3 of 6

assimilation and stomatal conductance has been reported [46,47]. Symbiotic nitrogen fixation by *Cytisus triflorus* is a major source of nitrogen in CM2 site. All these results suggest that the maintenance of cork oak species is improved by the association with legumes. Nitrogen (N) is an essential element for all living organisms as it is a component of vital molecules like proteins and nucleic acids [48,49]. N limits the productivity of terrestrial ecosystems in large areas in the world [50,51].

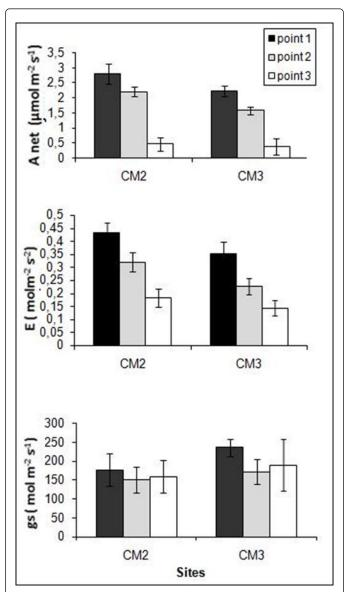
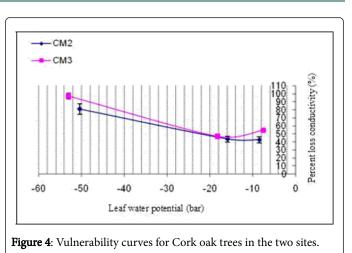


Figure 3: Net photosynthesis (A, μ mol m⁻²s⁻¹), Transpiration rate (E, mol m⁻²s⁻¹) and Stomatal conductance (gs, mol m⁻²s⁻¹ of cork oak under different water stress levels in sites. Mean values \pm standard errors. Vertical line indicates statistical difference, while ns stands for not significant according to LSD (p ≤ 0.05).



Nitrogen is not present in most soil parent materials, but N_2 is the major component of the atmosphere. Though, only a relatively small number of species like *Cytisus triflorus* have the ability to use atmospheric N_2 for their own metabolism [52,53]. Associating cork oaks forest with legumes species will strongly affect the forest productivity and soil N content.

Conclusion

This work shows that cork oaks associated with leguminous species exhibit a better eco-physiological behavior. Cork oak is one of the main species of Mediterranean ecosystem woodland and has high socioeconomic and environmental values. These last years, cork oak mortality rates increased. Also, a lack of natural regeneration has been perceived. For a future management of cork oak forests, we believe that fertilized trees with associated fixing N₂ species will better resist to climate changes. Hence, Cytisus triflorus can help the cork oak reduce its vulnerability to stress. Though, additional studies should be carried out on proline, sugar analysis and composite organic volatile. The results elaborated in this work were very promising and could be further improved.

References

- Sitch S, Huntingford C, Gedney N (2008) Evaluation of the terrestrial carbon cycle, future plant geography and climate-carbon cycle feedbacks using five Dynamic Global Vegetation Models (DGVMs). Global Change Biology 14: 2015-2039.
- 2. Meehl GA, Tebaldi C, Nychka D (2004) Changes in frost days in simulations of twenty-first century climate. Clim Dyn 23: 495-511.
- Bazzaz FA, Miao SL, Wayne PM (1993) CO2-induced growth enhancement of co-occuring tree species decline at different rates. Oecologia 96: 478-482.
- 4. Curtis PS, Wang X (1998) A meta-analysis of elevated CO2 effects on woody plant mass, form, and physiology. Oecologia 113: 299-313.
- Wang, F, Li Z, Xia H, Zou B, Li N, et al. (2010). Effects of nitrogen-fixing and non-nitrogen-fixing tree species on soil properties and nitrogen transformation during forest restoration in southern China. Soil Science and Plant Nutrition 56: 297-306.
- Wand S, Midgley G, Jones M, Curtis P (1991) Responses of wild C4 and C3 grass (Poaceae) species to elevated atmospheric CO2 concentration : a metal-analytic test of current theories and perceptions. Global Change Biology 5: 723-741.

- Norby RJ, Wullschleger SD, Gunderson CA, Johnson DW, Ceulemans R (1999) Tree responses to rising CO2 in field experiments: implications for the future forest. Plant Cell Environ 22: 683-714.
- 8. Naumburg E, Ellsworth DS, Pearcy RW (2001) Crown carbon gain and elevated CO2 responses of under story saplings with differing allometry and architecture. Funct Ecol 15: 263-73.
- Takeuchi Y, Kubiske ME, Isebrands JG, Pregitzer KS, Hendrey G, et al. (2001) Photosynthesis, light and nitrogen relationships in a young deciduous forest canopy under open-air CO2 enrichment. Plant Cell Environ 24: 1257-68.
- Noormets A, Sober A, Pell EJ, Dickson RE, Podila GK, et al. (2001) Stomatal and nonstomatal control of photosynthesis in trembling aspen (Populus tremuloides Mich.) exposed to elevated CO2 and O3. Plant Cell Environ 24: 327-36.
- 11. Lindroth RL, Kinney KK, Platz CL (1993) Responses of deciduous trees to elevated atmospheric CO2: productivity, phytochemistry and insect performance. Ecology 74: 763-77.
- 12. Lindroth RL, Roth S, Kruger EL, Volin JC, Koss PA (1997) CO2-mediated changes in aspen chemistry: effects on gypsy moth performance and susceptibility to virus. Global Change Biol 3: 279-89.
- Lindroth RL, Kopper BJ, Parsons WFJ, Bockheim JG, Karnosky DF, et al. (2001) Consequences of elevated carbon dioxide and ozone for foliar chemical composition and dynamics in trembling aspen (Populus tremuloides) and paper birch (Betula papyrifera). Environ Pollut 115: 395-404.
- 14. Norby RJ, Cotrufo MF, Ineson P, O'Neil EG, Canadell JG (2001) Elevated CO2, litter chemistry, and decomposition: a synthesis. Oecologia 127: 153-65.
- DeLucia EH, Hamilton JG, Naidu SL, Thomas RB, Andrews JA, et al. (1999) Net primary production of a forest ecosystem with experimental CO2 enrichment. Science 284: 1177-9.
- Ceulemans R, Janssens IA, Jach ME (1999) Effects of CO2 enrichment on trees: lessons to be learned in view of future ecosystem studies. Ann Bot 84: 577-90.
- 17. Boudy (1955) North African Forest Economics: Forest Description of Algeria and Tunisia 483.
- 18. Cotrufo MF, Ineson P, Scott A (1998) Elevated CO2 reduces the nitrogen concentration of plant tissues. Global Change Biol 4: 43-54.
- Norby RJ, Long TM, Hartz-Rubin JS, O'Neill EG (2000) Nitrogen resorption in senescing tree leaves in a warmer CO2 enriched atmosphere. Plant Soil 224: 15-29.
- Lindroth RL, Wood SA, Kopper BJ (2002) Response of quaking aspen genotypes to enriched CO2: foliar chemistry and insect performance. Agric For Entomol 4: 315-23.
- 21. Fisher RF (1995) Amelioration of degraded rain forest soils by plantations of native trees. Soil Science Society of America Journal 59: 544-549.
- 22. Franco AA, De Faria SM (1997) The contribution of N2-fixing tree legumes to land reclamation and sustainability in the tropics. Soil Biology & Biochemistry 29: 897-903.
- 23. Sprent JI (1995) Legume trees and shrubs in the tropics: N2 fixation in perspective. Soil Biogeochemistry 27: 401-407.
- 24. Sprent JI, Parsons R (2000) Nitrogen fixation in legume and non-legume trees. Field Crops Research 65: 183-196.
- Gentry AH (1995) Diversity and floristic composition of neotropical dry forests, seasonally Dry Tropical Forests. Cambridge Univ. Press, Cambridge.
- Gillespie TW, Grijalva A, Farris CN (2000) Diversity, composition, and structure of tropical dry forests in Central America. Plant Ecology 147: 37-47.
- Pennington RT, Lavin M, Oliveira-Filho A (2009) Woody plant diversity, evolution, and ecology in the tropics: perspectives from seasonally dry tropical forests. Annual Review of Ecology, Evolution, and Systematics 40: 437-457.

- Briquet J (1894) Studies on the cytises of the Maritime Alps: including an examination of the affinities and a general revision of the genus Cytisus / John Lighter. – H. Georg. and Co, Geneve et Bale, 202.
- 29. El Afsa M (1978) Physiology of trees and shrubs in arid and semi-arid zones.
- Acherar M, Rambali S, Lepart J, (1991) Evolution of leaf water potential and stomatal conductance of four Mediterranean oaks during a period of desiccation. Ann Sc For 48: 561-568.
- 31. Palliotti A, Cartechini A, Ferranti F (2000) Morpho-anatomical and physiological characteristics of pimary and lateral shoot leaves of Cabernet France and Trebbiano Toscano grapevines under two irradiance regimes. American Journal of Enology and Viticulture 51: 122-130.
- 32. Flexas J, Diaz-Espejo A, Galmés J, Kaldenhoff R, Medrano H (2007) Rapid variations of mesophyll conductance in response to changes in CO2concentration around leaves. Plant Cell Environ 30: 1284-1298.
- Rivero RM, Shulaev V, Blumwald E (2009) Cytokinin-dependent photorespiration and the protection of photosynthesis during water deficit. Plant Physiol 150: 1530-1540.
- 34. Lawlor DW, Cornic G (2002) Photosynthetic carbon assimilation and associated metabolism in relation to water deficits in higher plants. Plant Cell Environ 25: 275-294.
- 35. Mooney HA, Kummerow J (1971) The comparative water economy of representative evergreen sclerophyll and drought deeiduous shrubs of Chile. Bot.Gaz. 132: 245-252.
- 36. Kachout SS, Rzigui T, Ennajah A, Baraket M, Baaziz KB, et al. (2017) Does Nitrogen Treatment Affect Leaf Photosynthetic Traits of Cork Oak (Quercus Suber L.) Populations? J Fundam Renewable Energy Appl 7: 3.
- 37. Youness A (2017) Census legumes in cork oak forests in Koumirie: characterization and optimization. PFE. Book.34.
- Cochard H, Casella E, Mencuccini M (2007) Xylem vulnerability to cavitation varies among poplar and willow clones and correlates with yield. Tree Physiol 27: 1761.
- Louran G, Corre-Hellou G, Fustec J, Lo-Perzer E, Julier B, et al. (2010) Ecological and physiological determinants of productivity and stability of grass-legume associations. Innovations Agronomiques 11: 79-99.
- Justes E, Bedoussac L, Corre-Hellou G, Fustec J, Hinsinger P, (2014) Embolism in olive (Olea europaea) varieties 'Meski' and 'Chemlali' during severe drought. Tree physiology 28: 971-976.
- 41. Pankoke H, Hopfner I, Matuszak A, Beyschlag W, Muller C (2015) The effects of mineral nitrogen limitation, competition, arbucular mycorrhiza, and their respective interactions, on morphological and chemical plant traits of Plantago lanceolata. Phytochemistry 118: 149-161.
- Alvarez JM, Vidal EA, Gultierrez RA (2012) Integration of local and systemic signaling pathways for plant N responses. Curr Opin Plant Biol 15: 185-191.
- Kraiser T, Gras DE, Gutierrez AG, Gonzalez B, Gutierrez RA (2011) A holistic view of nitrogen acquisition in plants. J Exp Bot 62: 1455-1466.
- Radin JW, Parker LL (1979) Water relations of cotton plants under nitrogen deficiency. I. Dependence upon leaf structure. Plant Physiol. 64: 495-498.
- 45. Radin JW, Boyer JS (1982) Control of leaf expansion by nitrogen nutrition in sunflower plants. Plant Physiol. 69: 771-775.
- 46. Hunt ER, Weber JA, Gates DM (1985) Effects of nitrate application on Amaranthus powellil Wats.III. Optimal allocation of leaf nitrogen for photosynthesis and stomatal conductance. Plant Physiol 79: 619-624.
- Chapin FS, Walter CHS, Clarkson DT (1988) Growth response of barley and tomato to nitrogen stress and its control by abscisic acid, water relations and photosynthesis. Planta 173: 352-366.
- Augusto J, Callaghan V, Kameas A, Cook D, Satoh I (2013) Intelligent Environments: a manifesto.
- 49. Marschner H (1995) Mineral Nutrition of Higher Plants. Academic Press, London.
- 50. Elser JJ, Bracken ME, Cleland EE, Gruner DS, Harpole WS, et al. (2007) Global analysis of nitrogen and phosphorus limitation of primary

Page 6 of 6

producers in freshwater, marine and terrestrial ecosystems. Ecol Lett. 10: 1135-42.

- 51. Vitousek P, Howarth RW (1991) Nitrogen limitation on land and in the sea: How can it occur? Biogeochemistry 13: 87-115.
- 52. Medlyn BE, Rey A, Barton CVM, Forestreuter M (2001) Above-aground growth responses of forest trees to elevated atmospheric CO2

concentrations. In the impacts of carbon dioxide and other greenhouse gases on forest ecosystems. Wallingford: CABI Press 127-46.

 Medlyn BE, Barton CVM, Broadmeadow MSJ, Ceulemans R, DeAngelis P, et al. (2001) Stomatal conductance of forest species after long-term exposure to elevated CO2 concentrations: a synthesis. New Phytol 149: 247-64.