

Mesenchymal Stem Cell: Therapeutic Intervention in Covid-19

Saurabh Kumar Jha¹, Parma Nand¹, Niraj Kumar Jha¹, Rashi Srivastava^{1,2}, Ankur Sharma³, Harshika Varshney ³, Anand Prakash⁴, Kumari Swati ^{4,5}, Dhruv Kumar⁵

¹Department of Biotechnology, Sharda University, Greater Noida, India; ²Department of Biotechnology, Dr. A.P.J. Abdul Kalam Technical University, Lucknow, India; ³Department of Life Science, Sharda University, Greater Noida, India; ⁴Department of Biotechnology, Mahatma Gandhi Central University, Motihari, Bihar, India; ⁵Department of Molecular Medicine and Stem Cell Research, Amity University, Uttar Pradesh, Noida, India

ABSTRACT

COVID-19, an ephialtes of mankind in the year 2020, is causing painful demise of many lives due to insufficient treatment and hence, creating a devastating history in making. This pandemic brought the world together and led many researches from different biomedical fields to find treatments and potent drugs; ought to help in managing the pandemic and future loss. However, till date no standard treatment has been discovered for COVID-19. Probably, preventing the severe respiratory infection cause by SARS-CoV-2 will give time for finding the most potent treatment for this disease. Easy and manageable methods are there for isolation of Mesenchymal Stem Cells (MSCs) which attracted the attention for number of therapeutic applications. Considering the present situation, treatment using Mesenchymal Stem Cells (MSCs) has been suggested as a satisfactory therapeutic approach. A noteworthy population of cells accumulates in the lungs after intravenous transplantation of MSCs which results in increasing the immunomodulatory effect that leads the protection and pulmonary fibrosis. There are several ongoing clinical trials based on MSCs for exploring out its efficiency in the treatment of COVID-19 patients. However, till date MSCs based treatment for COVID-19 is still not approved. This review involves the aspects of MSCs in the proposed treatment of COVID-19 and contains brief discussion on related ongoing clinical trials.

Keywords: Mesenchymal Stem Cell (MSCs); COVID-19; Clinical trials; Immunomodulatory

INTRODUCTION

The announced pandemic of [1] COVID-19 (Coronavirus Disease 2019), broke out with numerous cases at the end of 2019 in Wuhan, China exhibiting serious respiratory dysfunctions. It was initially identified for infections, and was supposed to be a seasonal flu outbreak by considering those patients who have background of work in wholesale market of shrimp and fish. A few days back, after the rejection of Seasonal grippe infection, avian influenza, adenovirus, SARS, and other pathogens. This novel coronavirus shows 5% genetic correlation with SARS and is a subclass of Sarbecovirus [2]. Since SARS-CoV is zoonotic in origin, this has resulted in the tentative mass culling of the masked palm civets. However, further studies later revealed that

no widespread infections were found in wild or farmed civets and clinical symptoms of SARS were only overt in the municipalities sold on the markets, suggesting that civets were unlikely to have been the primary/natural reservoir host [3,4]. Now, the virus has been narrowly called SARS-CoV-2, the name was designated by the World Health Organization (WHO) [5].

With the help of several samples, phylogenetic and sequencing analysis were done which reports that it belongs to coronavirus family (Orthocoronavirinae subfamily) [6] in Betacoronavirus-2B lineage and shows 96% identity with the bat SARS-CoV (Bat Cov RaTG13) [7]. The virus, use its S1 and S2 subunits of hetero-trimeric spike proteins to interact with the human cell receptor, Angiotensin-Converting Enzyme 2 (ACE2) [8], to infect

Correspondence to: Saurabh Kumar Jha, Department of Biotechnology, Sharda University, Greater Noida, India, E-mail: saurabh.jha@sharda.ac.in

Received: December 17, 2020; Accepted: December 31, 2020; Published: January 07, 2021

Copyright: © 2021 Varshney H, et al. This is an open-access article distributed under the terms of the Creative Commons Attribution License, which permits unrestricted use, distribution, and reproduction in any medium, provided the original author and source are credited.

Citation: Varshney H, Srivastava R, Swati K, Sharma A, Jha SK, Kumar D, et al. (2021) Mesenchymal Stem Cell: Therapeutic Intervention in Covid-19. Intern Med. 11:329.

Varshney H, et al.

a host cell. SARS-CoV-2 infect lungs (Figure 1) by causingangiocentric inflammation, thrombosis and micro-angiopathy, and angiogenesis [9].

This pandemic influenced all the clinicians and researchers worldwide to gather from various branches of biomedicines for seeking a plan or therapy/vaccine to handle the pandemic [10]. Most of the current preclinical and clinical data on antiviral therapy are available from other viruses, including SARS-CoV-1 (first reported in 2003), Middle East Respiratory Syndrome Coronavirus (MERS-CoV), (recorded for the first time in 2012) and non-coronavirus (example- outbreak of the Ebola virus). It is not obvious about how efficiently these details can be extrapolated to SARS-CoV-2. In fact, scientific importance of in vitro antiviral behavior defined as semi-maximal Efficacy Concentration [EC50] values appears undefined, given in the absence of pharmacokinetics/pharmacodynamics or surgical evidence. This equalizes the workable concentrations compared to these levels to an effect of treatment [11]. Diagnosis is also challenging as a number of studies from Singapore [12] and Germany [13], inferred about the asymptomatic transmission of SARS-CoV-2 by viral shedding.

From various published literatures one can infer that the Mesenchymal Stem Cells (MSCs) are active against viral infection and these are attributable in the involvement of specific cytokines improved the efficiency [14]. Therefore, MSCs should be presumed to thrive even though they are transplanted to a patient reported for COVID-19. As, there is a discrepancy in the MSCs therapy for the diagnosis of COVID-19, we have integrated the clinical literature and trials to convey valuable knowledge in the review. The review provides a deep insight of the role of MSCs in the disease and representation of action of MSCs in SARS-CoV-2 life cycle illustrated in (Figure 2). It is necessary to alert readers that new data appears approximately every hour considering the Medical conditions, care, options to prevent and outcomes of COVID-19.

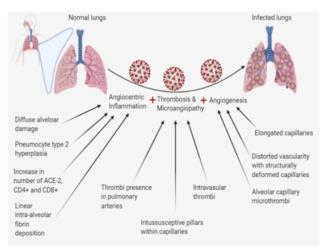


Figure 1: Effect of SARS-CoV-2 on lungs.

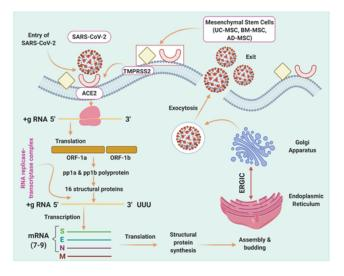


Figure 2: Schematic representation of action of MSCs in SARS-CoV-2 life cycle.

METHODOLOGY

Morphology of SARS-COV-2

SARS-CoV-2 is a spherical or pleomorphic enveloped particles with club-shaped glycoprotein projections [15]. SARS-CoV-2 was assessed for its size ranging between 70-90 nm, observed under electron microscope which also suggested its wide variety of intracellular organelles [16]. As it shows high sequence similarity with SARS-CoV, the structure of SARS-CoV-2 is speculated to be the same as SARS-CoV [17]. It is found that the envelope, membrane, and spike protein of coronavirus are embedded in host membrane derived lipid bilayer which encapsulates the helical nucleocapsid comprising viral RNA [18] illustrated in (Figure 3). The single stranded RNA is approximately 30 kb long having positive polarity with 5' cap and 3' Poly-A tail [19]. Almost all structures of protease [20] and spike [21] of SARS-CoV-2 have been resolved which leads an opportunity to develop or repurpose the drugs for treating COVID-19.

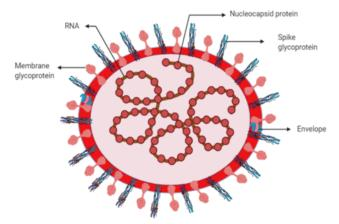


Figure 3: Structure of SARS-CoV-2.

Varshney H, et al.

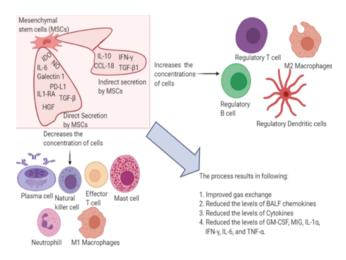


Figure 4: Proposed role of Mesenchymal stem cells.

Therapeutic intervention of COVID-19

As per 31 August, 2020; neither any drugs nor any biologics is/are established to be efficient for the prevention/treatment of COVID-19 infection. Many antivirals, parasitic drug combinations, immunotherapies, and vaccines are under trials and their efficacy against COVID-19 is still dilemmatic. The only mode of treatment, widely in use for COVID-19 is repurposing of drugs [22]. Drugs like Chloroquine and Hydroxychloroquine [23], Mefloquine [24], certain flavonoid compounds [25], Lopinavir [26], Remdesivir [27], Quercetin [28] and other reported drugs are currently in use to treat COVID-19 patients.

Mesenchymal stem cells therapy

Amidst the COVID-19 rush for various drugs like Hydroxychloroquine and Remdesivir etc. and various vaccines, the US Food and Drug Administration (FDA) have recently approved the use of MSCs for coronavirus treatment under the discretion of expanded accesses. At present, cell-based therapy and stem cell therapy in particular has been a remarkable medical domain in which potential to cure incurable diseases is

RESULTS AND DISCUSSION

OPEN ACCESS Freely available online

foreseen [29]. MSCs have drawn interests owing to the possible source, high rate of proliferation, minimal intrusive treatment and clear of ethical problems. MSC rehabilitation is significantly better as applied to other therapies [30]. They are widely available and can be isolated from different tissues, such as bone marrow and adipose tissues, including the umbilical cord, dental pulp, menstrual blood, buccal fat pad, fetal liver and others. MSCs can expand efficiently to clinical volume in adequate time period and for repeated diagnostic utilization it can be processed. Moreover, MSC therapy have the potential to prevent the storm of cytokines and can advance the endogenous repair by its regenerative and reparative property [31,32] illustrated in (Figure 4). MSCs therapy has been commonly employed in the diagnosis and treatment of type 2 diabetes, autoimmune disorder, spinal cord damage, GVHD and many other disorders, with strong antibody levels [33-36]. Although MSCs do not have clear anti-viral effects, studies have shown that they are immune to viral interaction by the presence of Interferon Gamma Stimulated Genes (ISGs) found in them prior to differentiation. MSCs frequently control our body's adaptive and innate immune systems by destroying T-cells, maturing dendritic cells, decreasing activation and proliferation of B-cells, and hindering NK cell proliferation and cytotoxicity by soluble factors or cellto-cell pathways (Figure 3) [31,32]. Recently, [37] the use of these cells in the therapeutic diagnosis of H5N1 viral infections with related consequences on the lung has also been proposed [38]. Thus their role in regulating immune malfunctioning is widely reported and can be extrapolated as an eminent tool for COVID-19 research and treatment.

MSCs related clinical trials for COVID-19

There are total 3201 clinical studies registered on ClinicalTrials.gov [39] for treating COIVD-19 out of which only 54 studies are related with MSCs. All 54 clinical studies' title and their status are tabulated in Table 1. In the related trials, one study is withdrawn and fourteen studies are not recruited yet. However, one study has been completed in china by using umbilical cord derived Mesenchymal Stem Cells (MSCs) but there results are not posted yet.

Sl.No.	Trial no	Title of the study	Place	Intervention	Status	Phase
1	NCT04339660	Clinical research of human mesenchymal stem cells in the treatment of COVID-19 pneumonia.	China	Biological: UC-MSCs Other: Placebo	Recruiting	I and II
2	NCT04428801	Autologous Adipose-derived Stem Cells (Ad-MSCs) for COVID-19.		Biological: Autologous adipose derived stem cells	Not yet recruiting	II
3	NCT04252118	Mesenchymal Stem Cell (MSC) treatment for pneumonia patients infected with COVID-19.	China	Biological: MSCs	Recruiting	Ι
4	NCT04361942	Treatment of severe COVID-19 pneumonia with Allogeneic Mesenchymal Stromal Cells (COVID-MSC).	Spain	Biological: Mesenchymal Stromal Cells Other: Placebo	Recruiting	II
5	NCT04398303	ACT-20 in patients with severe COVID-19 pneumonia.	-	Biological: ACT-20- MSC	Not yet recruiting	I and II
				Biological: ACT-20- CM Biological: Placebo		

6	NCT04444271	Mesenchymal Stem Cell (MSC) infusion for COVID-19 infection.	Pakistan	Drug: Mesenchymal stem cells Other: Placebo	Recruiting	II
7	NCT04362189	Efficacy and safety study of allogeneic HB-adMSCs for the treatment of COVID-19.	United States	Drug: HB-adMSC Drug: Placebo	Active, not recruiting	
8	NCT04429763	Safety and efficacy of Mesenchymal Stem Cells (MSCs) in the management of severe COVID-19 pneumonia.		Biological: Umbilical cord derived mesenchymal stem cells Biological: Placebo	Not yet recruiting	II
9	NCT04467047	Safety and feasibility of allogeneic MSC in the treatment of COVID-19.	-	Biological: Mesenchymal Stromal Cells infusion Intravenous 1*10E6 MSCs/kg body weight Mesenchymal Stromal Cells infusion	Not yet recruiting	-
10	NCT04336254	Safety and efficacy study of allogeneic human dental pulp mesenchymal stem cells to treat severe COVID-19 patients.	China	Biological: Allogeneic human dental pulp stem cells (BSH, BTC & tooth BTC) Other: Intravenous saline injection (Placebo)	Recruiting	I and II
11	NCT04313322	Treatment of COVID-19 patients using Wharton's jelly-mesenchymal stem cells.	Jordan	Biological: WJ-MSCs	Recruiting	Ι
12	NCT04348435	A randomized, double blind, placebo controlled clinical trial to determine the safety and efficacy of Hope Biosciences Allogeneic Mesenchymal Stem Cell Therapy (HB-adMSCs) to provide protection against COVID-19.	United States	Drug: HB-adMSCs Drug: Placebos	Enrolling by invitation	
13	NCT04461925	Treatment of coronavirus COVID-19 pneumonia (pathogen SARS-CoV-2) with cryopreserved allogeneic P-MMSCs and UC-MMSCs.	Ukraine	Procedure: Placenta derived MMSCs; cryopreserved placenta derived multipotent mesenchymal stromal cells Drug: Antibiotics	Recruiting	-
				Drug: Hormones (and 2 more)		
14	NCT04315987	NestaCell® Mesenchymal Stem Cell to treat patients with severe COVID-19 pneumonia.	Brazil	Biological: NestaCell® Biological: Placebo	Not yet recruiting	II
15	NCT04273646	Study of human umbilical cord mesenchymal stem cells in the treatment of severe COVID-19.	China	Biological: UCMSCs Drug: Placebo	Not yet recruiting	-

16	NCT04346368	Bone marrow-derived mesenchymal stem cell treatment for severe patients with coronavirus disease 2019 (COVID-19).	China	Biological: BM-MSCs Biological: Placebo	Not yet recruiting	
17	NCT04366830	Intermediate size Expanded Access Program (EAP), Mesenchymal Stromal Cells (MSC) for Acute Respiratory Distress Syndrome (ARDS) due to COVID-19 infection.	United states	Drug: Remestemcel-L	No longer available	-
18	NCT04288102	Treatment with human umbilical cord-derived mesenchymal stem cells for severe coronavirus disease 2019 (COVID-19).	China	Biological: UC-MSCs Biological: Saline containing 1% human serum albumin (solution without UC-MSCs	Completed	Π
19	NCT04456439	Intermediate size Expanded Access Program (EAP), Mesenchymal Stromal Cells (MSC) for Multisystem Inflammatory Syndrome in Children (MIS-C) associated with coronavirus disease (COVID-19).	-	Biological: Remestemcel-L Drug: Hydrocortisone	Available	÷
20	NCT04293692	Therapy for pneumonia patients infected by 2019 novel coronavirus.	-	Biological: UC-MSCs Other: Placebo	Withdrawn	
21	NCT04349631	A clinical trial to determine the safety and efficacy of Hope Biosciences Autologous Mesenchymal Stem Cell Therapy (HB-adMSCs) to provide protection against COVID-19.	United States	Drug: HB-adMSCs	Enrolling by invitation	II
22	NCT04416139	Mesenchymal Stem Cell for Acute Respiratory Distress Syndrome (ARDS) due for COVID-19.	Mexico	Biological: Infusion IV of Mesenchymal Stem cells	Recruiting	II
23	NCT04400032	Cellular immuno-therapy for COVID-19 Acute Respiratory Distress Syndrome (ARDS)- Vanguard.	Canada	Biological: Mesenchymal Stromal Cells	Not yet recruiting	Ι
24	NCT04366271	Clinical trial of allogeneic mesenchymal cells from umbilical cord tissue in patients with COVID-19.	Spain	Biological: Mesenchymal cells Drug: Standard of care	Recruiting	II
25	NCT04397796	Study of the safety of therapeutic Tx with immunomodulatory MSC in adults with COVID-19 infection requiring mechanical ventilation.	United States	Biological: BM-Allo MSC Biological: Placebo	Recruiting	Ι
26	NCT04377334	Mesenchymal Stem Cells (MSCs) in inflammation-resolution programs of coronavirus disease 2019 (COVID-19) Induced Acute Respiratory Distress Syndrome	Germany	Procedure: Biological samples specific to research Procedure: Clinical examination Procedure: Telephone follow-up	Recruiting	II

27	NCT04352803	Adipose mesenchymal cells for abatement of SARS-CoV-2 respiratory compromise in COVID-19 disease.	-	Biological: Autologous Adipose MSCs	Not yet recruiting	Ι
28	NCT04525378	MSC based therapy in COVID-19 associated Acute Respiratory Distress Syndrome (ARDS).	Brazil	Other: Mesenchymal stromal cell-based therapy	Recruiting	Ι
29	NCT04390139	Efficacy and safety evaluation of mesenchymal stem cells for the treatment of patients with respiratory distress due to COVID-19.	Spain	Drug: XCEL-UMC- BETA Other: Placebo	Recruiting	I and II
30	NCT04456361	Use of mesenchymal stem cells in acute respiratory distress syndrome caused by COVID-19.	Mexico	Biological: Mesenchymal Stem Cells derived from Wharton jelly of umbilical cords	Active, not recruiting	Early I
31	NCT04452097	Use of hUC-MSC product (BX-U001) for the treatment of COVID-19 with ARDS.	÷	Biological: Human umbilical cord mesenchymal stem cells + best supportive care	Not yet recruiting	Ι
32	NCT04355728	Use of UC-MSCs for COVID-19 patients.	United States	Biological: umbilical cord mesenchymal stem cells + heparin along with best supportive care Other: Vehicle + heparin along with best supportive care	Active, not recruiting	I and II
33	NCT04490486	Umbilical Cord Tissue (UCT) Derived Mesenchymal Stem Cells (MSCs) versus placebo to treat acute pulmonary inflammation due to COVID-19.	United States	Biological: UCMSCs Other: Placebo	Not yet recruiting	Ι
34	NCT04345601	Mesenchymal Stromal Cells (MSCs) for the treatment of SARS-CoV-2 induced acute respiratory failure (COVID-19 disease).	United States	Biological: Mesenchymal stromal cells Other: Supportive care	Not yet recruiting	Early I
35	NCT04366323	Clinical trial, multicenter, randomized and controlled, to assess the safety and efficacy of intravenous administration of allogeneic adult mesenchymal stem cells of expanded adipose tissue in patients with severe pneumonia due to COVID-19.	Spain	Drug: Allogeneic and expanded adipose tissue-derived mesenchymal stem cells	Recruiting	I and II
36	NCT04457609	Administration of allogenic UC- MSCs as adjuvant therapy for critically-ill COVID-19 patients.	Indonesia	Drug: Oseltamivir Drug: Azithromycin Biological: Umbilical cord mesenchymal stem cells	Recruiting	Ι
37	NCT04399889	hCT-MSCs for COVID19 ARDS.	United States	Biological: Human cord tissue mesenchymal stromal cells	Recruiting	I and II

OPEN ORCESS Freely available online

38	NCT04348461	Battle against COVID-19 using Mesenchymal Stromal Cells (MSCs).		Drug: Allogeneic and expanded adipose tissue derived mesenchymal stromal cells	Not yet recruiting	II
39	NCT04366063	Mesenchymal stem cell therapy for acute respiratory distress syndrome in coronavirus infection: a phase 2-3 clinical trial.	Iran	Biological: Cell therapy protocol 1 Biological: Cell therapy protocol 2	Recruiting	II and III
40	NCT04466098	Multiple dosing of mesenchymal stromal cells in patients with ARDS (COVID-19).	United States	Biological: Mesenchymal stromal cells Other: Placebo	Recruiting	II
41	NCT04371393	MSCs in COVID-19 ARDS.	United States	Biological: Remestemcel-L Drug: Placebo	Recruiting	III
42	NCT04302519	Novel coronavirus induced severe pneumonia treated by dental pulp mesenchymal stem cells.	-	Biological: Dental pulp mesenchymal stem cells	Not yet Recruiting	Early I
43	NCT04371601	Safety and effectiveness of mesenchymal stem cells in the treatment of pneumonia of coronavirus disease 2019.	China	Drug: Oseltamivir Drug: Hormones Device: Oxygen therapy Procedure: Mesenchymal stem cells	Active, Not Recruiting	Early I
44	NCT04522986	An exploratory study of adr-001 in patients with severe pneumonia caused by SARS-CoV-2 infection.	Japan	Biological: Mesenchymal stem cell	Not yet recruiting	Ι
45	NCT04382547	Treatment of Covid-19 associated pneumonia with allogenic pooled olfactory mucosa-derived mesenchymal stem cells.	Belarus	Biological: Allogenic pooled olfactory mucosa derived mesenchymal stem cells Other: Standard treatment according to the Clinical protocols	Enrolling by invitation	I and II
46	NCT04333368	Cell therapy using umbilical cord- derived mesenchymal stromal cells in SARS-CoV-2-related ARDS.	France	Biological: Umbilical cord Wharton's jelly- derived human Other: NaCl 0.9%	Recruiting	I and II
47	NCT03042143	Repair of acute respiratory distress syndrome by stromal cell administration (REALIST) (COVID-19).	United Kingdom	Biological: Human umbilical cord derived CD362 enriched MSCs Biological: Placebo (Plasma-Lyte 148)	Recruiting	I and II
48	NCT04392778	Clinical use of stem cells for the treatment of Covid-19.	Turkey	Biological: MSC treatment Biological: Saline control	Recruiting	I and II

49	NCT04397471	A study to collect bone marrow for process development and production of BM-MSC to treat severe COVID-19 pneumonitis.	United Kingdom	Procedure: Bone marrow harvest healthy volunteer bone marrow harvest	Not yet recruiting	-
50	NCT04269525	Umbilical Cord (UC) derived Mesenchymal Stem Cells (MSCs) treatment for the 2019 Novel Coronavirus (nCOV) pneumonia.	China	Biological: UC-MSCs	Recruiting	II
51	NCT04390152	Safety and efficacy of intravenous Wharton's jelly derived mesenchymal stem cells in acute respiratory distress syndrome due to COVID-19.	Colombia	Drug: Wharton's jelly derived mesenchymal stem cells. Drug: Hydroxychloroquine, Lopinavir/Ritonavir or Azithromycin and Placebo (standard therapy)	Not yet recruiting	I and II
52	NCT04445454	Mesenchymal stromal cell therapy for severe Covid-19 infection.	Belgium	Biological: Mesenchymal stromal cells	Recruiting	I and II
53	NCT04447833	Mesenchymal stromal cell therapy for the treatment of acute respiratory distress syndrome.	Sweden	Drug: Mesenchymal stromal stem cells - KI- MSC-PL-205	Recruiting	Ι
54	NCT04276987	A pilot clinical study on inhalation of mesenchymal stem cells exosomes treating severe novel coronavirus pneumonia.	-	Biological: MSCs- derived exosomes	Not yet recruiting	Ι

Table 1: MSCs based clinical trials for treating COVID-19.

Being free from vital ethical concerns with low risk of teratoma formation, MSCs gains the status of most commonly used stem cells in cell therapy. Moreover, their regenerative capacity immunomodulatory effect, anti-inflammatory effect as well as handling the cytokines storm have made MSCs a potent candidate for preclinical and human clinical trials for viral treatment. However, certain limitations resides in MSC-based therapies should never be neglected. The heterogeneity nature of MSCs might bring the inconsistency in research results. With recent literature it is found that MSCs may not be immunologically silent as assumed previously [40].

CONCLUSION

To overcome the residing limitations, use of cell-free therapeutic strategies such as MSC-exosomes should be focused more. There are limited clinical trials and study of MSCs on virus-associated diseases and in the case of SARS CoV-2 these investigations are still not completed. Hence, the efficacy and potency of MSCs the treatment of COVID-19 cannot be concluded at this time. This review highlighted the MSCs therapy application and clinical trials for COVID-19.

REFERENCES

- World Health Organization W. WHO Director-General's opening remarks at the media briefing on COVID-19-11 March 2020. WHO Director General's speeches. 2020.
- Wu F, Zhao S, Yu B, Chen YM, Wang W, Song ZG, et al. A new coronavirus associated with human respiratory disease in China. Nature. 2020;579(7798):265-269.

- Hilgenfeld R. From SARS to MERS: Crystallographic studies on coronaviral proteases enable antiviral drug design. FEBS J. 2014;281(18):4085-4096.
- 4. Cui J, Li F, Shi ZL. Origin and evolution of pathogenic coronaviruses. Nat Rev Microbiol. 2019;17(3):181-192.
- 5. Naming the coronavirus disease (COVID-19) and the virus that causes it, World Health Organization, 2020.
- Zhu N, Zhang D, Wang W, Li X, Yang B, Song J, et al. A novel coronavirus from patients with pneumonia in China, 2019. N Engl J Med. 2020;382(8):727-733.
- 7. Aylward B, Liang W (PRC). Report of the WHO-China Joint Mission on Coronavirus Disease 2019 (COVID-19). 2020;16-24.
- Wong SK, Li W, Moore MJ, Choe H, Farzan M. A 193-amino acid fragment of the SARS coronavirus S protein efficiently binds angiotensin-converting enzyme 2. J Biol Chem. 2004;279(5): 3197-3201.
- Ackermann M, Verleden SE, Kuehnel M, Haverich A, Welte T, Laenger F, et al. Pulmonary vascular endothelialitis, thrombosis, and angiogenesis in Covid-19. N Engl J Med. 2020;383:120-128.
- 10. Metcalfe SM. Mesenchymal stem cells and management of COVID-19 pneumonia. Medicine in Drug Discovery.2020;100019.
- Stevens MP, Patel PK, Nori P. Involving antimicrobial stewardship programs in COVID-19 response efforts: All hands on deck. Infect Control Hosp Epidemiol. 2020;41(6):744-745.
- Wei WE, Li Z, Chiew CJ, Yong SE, Toh MP, Lee VJ. Presymptomatic Transmission of SARS-CoV-2-Singapore, January 23-March 16, 2020. Morb Mortal Wkly Rep. 2020;69(14):411.
- 13. Rothe C, Schunk M, Sothmann P, Bretzel G, Froeschl G, Wallrauch C, et al. Transmission of 2019-nCoV infection from an asymptomatic contact in Germany. N Engl J Med. 2020;382(10):970-971.

- Blau HM, Daley GQ. Stem cells in the treatment of disease. N Engl J Med. 2019;380(18):1748-1760.
- 15. Tyrrell DAJ, Myint SH. Coronaviruses. Medical Microbiology. 4th ed. 1996.
- Park WB, Kwon NJ, Choi SJ, Kang CK, Choe PG, Kim JY, et al. Virus isolation from the first patient with SARS-CoV-2 in Korea. J Korean Med Sci. 2019;35(7):e84.
- Kumar S, Maurya VK, Prasad AK, Bhatt MLB, Saxena SK. Structural, glycosylation and antigenic variation between 2019 novel coronavirus (2019-nCoV) and SARS coronavirus (SARS-CoV) Virus Dis. 2020;31(1):13-21.
- Finlay BB, See RH, Brunham RC. Rapid response research to emerging infectious diseases: Lessons from SARS. Nat Rev Microbiol. 2004;2(7):602-607.
- 19. Woo PC, Huang Y, Lau SK, Yuen KY. Coronavirus genomics and bioinformatics analysis. Viruses. 2010;2(8):1804-1820.
- Zhang L, Lin D, Sun X, Curth U, Drosten C, Sauerhering L, Becker S, Rox K, Hilgenfeld R. Crystal structure of SARS-CoV-2 main protease provides a basis for design of improved α-ketoamide inhibitors. Science. 2020;368(6489):409-412.
- Yan R, Zhang Y, Li Y, Xia L, Guo Y, Zhou Q. Structural basis for the recognition of SARS-CoV-2 by full-length human ACE2. Science. 2020;367(6485):1444-1448.
- 22. Sun W, Sanderson PE, Zheng W. Drug combination therapy increases successful drug repositioning. Drug Discov Today. 2016;21(7): 1189-1195.
- Colson P, Rolain JM, Lagier JC, Brouqui P, Raoult D. Chloroquine and hydroxychloroquine as available weapons to fight COVID-19. Int J Antimicrob Agents. 2020;105932.
- 24. Teslova E. Russia claims it produces drug to treat COVID-19. 2020.
- Jo S, Kim S, Shin DH, Kim MS. Inhibition of SARS-CoV 3CL protease by flavonoids. J Enzyme Inhib Med Chem. 2020;35(1): 145-151.
- Cao B, Wang Y, Wen D, Liu W, Wang J, Fan G, et al. A trial of lopinavir-ritonavir in adults hospitalized with severe Covid-19. N Engl J Med 2020;382:1787-1799.
- Wang Y, Zhang D, Du G, Du R, Zhao J, Jin Y, et al. Remdesivir in adults with severe COVID-19: A randomised, double-blind, placebocontrolled, multicentre trial. The Lancet. 2020;395(10236):1569-1578.

- Colunga Biancatelli RM, Berrill M, Catravas JD, Marik PE. Quercetin and vitamin C: An experimental, synergistic therapy for the prevention and treatment of SARS-CoV-2 related disease (COVID-19). Front Immunol. 2020;11:1451.
- Golchin A, Farahany TZ. Biological products: Cellular therapy and FDA approved products. Stem Cell Rev. 2019;15(2):166-175.
- Golchin A, Farahany TZ, Khojasteh A, Soleimanifar F, Ardeshirylajimi A. The clinical trials of mesenchymal stem cell therapy in skin diseases: An update and concise review. Curr Stem Cell Resear Ther. 2019;14(1):22-33.
- Weiss AR, Dahlke MH. Immunomodulation by mesenchymal stem cells (MSCs): Mechanisms of action of living, apoptotic, and dead MSCs. Front Immunol. 2019;10:1191.
- Glenn JD, Whartenby KA. Mesenchymal stem cells: Emerging mechanisms of immunomodulation and therapy. World J Stem Cells. 2014;6(5):526-539.
- 33. Liang B, Chen J, Li T, Wu H, Yang W, Li Y, et al. Clinical remission of a critically ill COVID-19 patient treated by human umbilical cord mesenchymal stem cells: A case report. Medicine. 2020;99(31):e21429.
- Golchin A, Shams F, Karami F. Advancing Mesenchymal stem cell therapy with CRISPR/Cas9 for clinical trial studies. Cell Biol Translational Med. 2019;8:89-100.
- **35.** Zhao K, Liu Q. The clinical application of mesenchymal stromal cells in hematopoietic stem cell transplantation. J Hematol Oncol. 2016;9(1):46.
- 36. Novello S, Debouche A, Philippe M, Naudet F, Jeanne S. Clinical application of mesenchymal stem cells in periodontal regeneration: A systematic review and meta-analysis. J Periodontal Res. 2020;55(1): 1-12.
- 37. Chen J, Hu C, Chen L, Tang L, Zhu Y, Xu X, et al. Clinical study of mesenchymal stem cell treating acute respiratory distress syndrome induced by epidemic Influenza A (H7N9) infection, a hint for COVID-19 treatment. Engineering. 2020;6(10):1153-1161.
- 38. Leng Z, Zhu R, Hou W, Feng Y, Yang Y, Han Q, et al. Transplantation of ACE2-mesenchymal stem cells improves the outcome of patients with COVID-19 pneumonia. Aging Dis. 2020;11(2):216–228.
- 39. US National Library of Medicine.ClinicalTrials.gov. 2020.
- 40. Joswig AJ, Mitchell A, Cummings KJ, Levine GJ, Gregory CA, Smith R, et al. Repeated intra-articular injection of allogeneic mesenchymal stem cells causes an adverse response compared to autologous cells in the equine model. Stem Cell Resear Ther. 2017;8(1):1-11.