Research Article

Healthcare providers' knowledge, attitude, practice and associated factors towards pain management at Debremarkos referral hospital, Gojjam, Northwest Ethiopia.

Worku Mekonnen Sefefe^{1*}, Girma Alem Getie² Wubetu Woyraw Wondie³ Temesgen Agegnehu Abebe¹, Abatneh Feleke Agegnehu⁴, Endale Gebreegziabher Gebremedhn⁴.

¹Department of Medicine, Debre-Markos University, Gojjam, Ethiopia; ²Department of Nursing, Debre-Markos University, Gojjam, Ethiopia; ³Department of Human Nutrition and Food Science, Debre-Markos University, Gojjam, Ethiopia; ⁴Department of Anaesthesia, University of Gondar, Gondar, Ethiopia.

ABSTRACT

Background: Pain is one of the most common health problems worldwide, particularly in resource limited settings. Under treated postoperative increases in the length of hospital stay of patients and perioperative complications, and patient dissatisfaction with medical care. This study aimed to assess the healthcare providers' knowledge, attitude, practice and associated factors towards pain management at Debremarkos referral hospital, 2019

Methods: A quantitative cross-sectional study was conducted using a pretested self-administered questionnaire. After data was checked for completeness, coded, entered in to Epi data 3.1, and transformed to SPSS version 20 statistical software for analysis. Both bivariate and multivariate logistic regression model used to identify the variables which had association with the dependent variable.

Result: Out of 381 healthcare workers (HCWs), 346 were included in the study with a response rate of 90.8%. The majority (n=185, 53.3%) of study participants had inadequate knowledge about pain management. Medical doctors (94.5%, n=69/73) were the most knowledgeable professionals followed by anaesthetist (92.8%, n=13/14) and lastly pharmacist (21.4%, n=6/28). The majority of the respondents (n=177, 51.3 %) had unfavourable attitude towards pain management.

Additionally, most of the respondents (77.5 %) had poor pain management practice. Access for pain assessment tool (AOR=11.02, CI=2.82-43.00) and workload (AOR=12.50, CI=5.52-28.31) had association with pain management practice. Moreover, 217 (62.7%) of the respondents didn't assess the patients after analysis drug administration.

Keywords: Socio-demographic; Anaesthetist; Pharmacist; Pain management; Unpleasant

INTRODUCTION

Pain is one of the most common health problems worldwide, particularly in resource limited settings [1,2]. The international

association for the study of pain defines pain as "an unpleasant sensory and emotional experience associated with or resembling that associated with actual or potential tissue damage [3]. The available evidence shows that pain is under treated nearly in

Correspondence to: Worku Mekonnen Sefefe, Department of Medicine, Debre-Markos University, Gojjam, Ethiopia, Tel: +251912101424 E-mail: workumsefefe020@gmail.com

Received: 28-Nov-2022, Manuscript No. JACR-20-7561; Editor assigned: 01-Dec-2022, PreQC No. JACR-20-7561 (PQ); Reviewed: 16-Dec-2022, QC No. JACR-20-7561; Revised: 23-Dec-2022, Manuscript No. JACR-20-7561 (R); Published: 30-Dec-2022, DOI: 10.35248/2155-6148.22.13.1094

Citation: Sefefe WM (2022) Healthcare providers' knowledge, attitude, practice and associated factors towards pain management at Debremarkos referral hospital, Gojjam, Northwest Ethiopia. J Anesth Clin Res. 13:1094

Copyright: © 2022 Sefefe WM. This is an open-access article distributed under the terms of the Creative Commons Attribution License, which permits unrestricted use, distribution, and reproduction in any medium, provided the original author and source are credited.

50%-80% of patients due to various reasons [4]. Poor pain management leads to an increase in the length of hospital perioperative stay of patients and complications, patient dissatisfaction with medical care and affects the quality of life of patients [5]. Perioperative pain management can be affected by the knowledge, attitude and practice level of healthcare providers towards pain management [6]. An adequate level of knowledge, attitude and practices are the important aspects effective most for perioperative patient assessment, communication with the clients and pain management. However, the knowledge, attitude and practice of pain management of healthcare providers can be affected the availability of analgesic drugs, refreshment courses, locally applicable hospital pain management guidelines and pain assessment tools. Moreover, good pain management practice can be affected by the level of training, work experience and the type of professional specialty. Perioperative pain remains under treated both in the developing and developed worlds despite several efforts to improve it [7,8]. The current study was designed to assess the knowledge, attitude and practice level of healthcare providers towards pain management at the university referral and teaching hospital of Northwest Ethiopia.

METHODS AND MATERIALS

Study design

A cross-sectional study was conducted by using standardized structured self-administered questionnaire.

Source population

All clinical healthcare workers who are currently working at Debremarkos referral hospital.

Study population

Clinical healthcare workers who were involving in pain management at Debremarkos referral hospital.

Inclusion criteria

All selected clinical healthcare workers who were working at Debremarkos referral hospital and available during the data collection period were included.

Exclusion criteria

Healthcare workers who were not directly involved in clinical practice, who were in annual leave; seriously ill and maternal leave during data collection period were excluded.

Sample size determination

All participants (n=346) who were directly involved in clinical practice on pain management at Debremarkos Referral Hospital (DMRH) were participated in this study (Figure 1). The study was conducted from Feburary 12-March 30, 2019. Paper based survey was conducted. The questionnaire was given to the

participants at the respective departments and enough time was provided to complete the survey. The participants were selected by census method. Twenty participants were on annual leave, 10 participants were on training and 5 participants were on maternity leave.

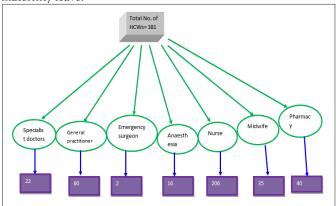


Figure 1: Showing the allocation of healthcare workers who were included in the study among the healthcare workers at Debremarkos Referral Hospital, Amhara regional state, Ethiopia 2019.

Data collection procedure

Pre-tested self-administered english version structured questionnaire was used. To ensure the validity and reliability of the questionnaire, the questionnaire was pre-tested on 5% of healthcare workers who were working in one none elected nearby hospital (Lumamie hospital). Training was provided for data collectors and supervisors regarding the objectives of the study, data collection method and the significance of the study. During data collection, data collectors were supervised for any difficulties and direction and necessary correction provided. Collected questionnaires were checked for completeness.

Study variables

Dependent

Knowledge, attitudes and practice level (adequate/inadequate).

Independent

Socio demography: Age, sex, marital status, professions, level of education (qualification), monthly income, years of working experience, years of unit experience.

Knowledge: Source of information about pain assessment, responsible professional to assess pain, analgesic drugs for patients with renal and hepatic problem, knowledge about multimodal analgesia, routes of drug administration, factors to consider before analgesia administration, non-pharmacological methods to manage pain, advice for non-pharmacological pain management, vital sign of patient.

Attitude: Pain assessment tool, training on pain assessment tool, availability of local pain management guideline, managing pain

effectively, factors to consider before analgesia administration, pain management in PNR base, non-pharmacological pain management, balanced analgesia, pain is a problem.

Practice: Pain management experience, age specific pain assessment tool, frequency of pain assessment tool use, use of pharmacological pain management, type of analgesic drugs for pain management, use of nonpharmacological pain management, type of nonpharmacological pain management method used, preparation for adverse effect management before analgesia administration, frequency of analgesia provision,

Administration related variables: Inefficient/lack of pain assessment too in the hospital, workload, inefficient/lack of drug at store, lack of short term trainings on pain assessment and management and pain in-service education.

HCWs factors: The numbers of patients who had been seen per day, attending seminars/short or long term trainings, communication with staff and patients.

OPERATIONAL DEFINITIONS

Scoring of knowledge, attitude and practice questions

Eleven questions, with "Yes" (for correct answers) or "No" (for incorrect answers) response and choice, was prepared to assess the knowledge of respondents about pain management and those respondents who scored greater than or equal to 75 % were considered Knowledgeable, if below this inadequate knowledge [9].

Nine item questions were used to assess the participants' attitude towards pain management and those who scored 75% and above were considered as having favourable attitude.

To assess the practice of respondents' ten questions were prepared and those who scored more than or equal to 75% of the questions was considered as good practice, if below this score poor practice.

Data processing and analysis

All collected questionnaires were rechecked for completeness and coded. Then these data were entered and cleaned using Epi data software, and exported to SPSS version 20 for analysis. Bivariate and multivariate logistic regression analyses were performed to determine the association between dependent and independent variables. The variables having p-value less than 0.2 from the bivariate analysis was fitted in to the multivariate logistic regression model. Ninety five percent confidence interval with odd ratio was computed and the variables having p-value less than 0.05 from the multivariate logistic regression analysis was considered as determinant factors for pain management. Additionally, descriptive statistics such as frequencies and cross tabulation were performed. The results were presented using graphical presentation such as bar charts and pie charts, and tables.

Ethical clearance

Ethical clearance letter was obtained from the ethical review committee of school of medicine, Debremarkos university. Ethical clearance letter was also obtained from Debremarkos referral hospital. Written informed consent was obtained from the study participants prior to study commencement.

RESULT

Socio-demographic characteristics of the study participants

Out of 381 healthcare workers (HCWs), 346 were included in the study with a response rate of 90.8%. Thirty five HCWs were absent during data collection due to different reasons. The majority of HCWs (n=223, 64.5%) were males. The age of 59.8% of HCWs was in the range of 20-30, 32.9% in the range of 31-40 and 7.2% in the range of >41 years old respectively (Table 1). Additionally, regarding the educational status, 298 (86.1%) of the respondents were first degree holders. Moreover, the majority of the study participants were nurses 194 (56.1%) (Figure 2) and most of the participants (n=150, 43.4%) were from the inpatient ward. Two hundred fifty two (72.8%) had less than or equal to three years 'service. Furthermore, out of the total respondents, 197 (58.6%) of the participants earn a monthly income of less than the mean value (6455.56 Birr).

Variable	Variable Frequency			Percentage (%)
Sex		Male	223	64.5
		Female	123	35.5
AGE		20-30	207	59.8
		31-40	114	32.9
		≥ 41	25	7.2
Marital	Single		158	45.7
status	Married	182	52.6	
	Divorced	1	0.3	
	Separated	5	1.4	
Religion	Orthodox		333	96.2
	Protestant		6	1.7
	Muslim		7	2
Professions	Medical doc	tor	73	21.1

	Pharmacist	28	8.1
	Emergency surgeon	2	0.6
	Midwife	35	10.1
	Anesthesia	14	4
	Nurse	196	56.1`
Educational	Diploma	4	1.2
Level	First degree	298	86.1
	Master	25	7.2
	Specialist	19	5.5
Ethnicity	Amhara	334	96.5
	Oromo	11	3.2
	Other	1	0.3
Monthly income in	<6455.56(below mean)	197	58.6
Et. Birr	≥ 6455.56(Above mean)	139	41.4
Work	1-3 year	252	72.8
experience	>3-5 year	49	14.2
	>5-10 year	13	3.8
	≥ 10 year	32	9.3

Table 1: Socio-demographic characteristics of healthcare workers who were working at Debremarkos referral hospital, 2019.

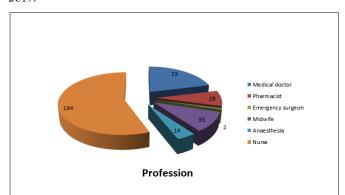


Figure 2: Types of profession of HCWs who were working at Debremarkos referral hospital, 2019.

Knowledge of healthcare workers towards pain management

The majority (n=185, 53.3%) of study participants had inadequate knowledge about pain management (Figure 3). Medical doctors (94.5%, n=69/73) were the most knowledgeable professionals followed by anaesthetist (92.8%,

n=13/14) and lastly pharmacist (21.4%, n=6/28). Regarding to the source of information about pain assessment tool, only 105 (39.5%) of the respondents heard about pain assessment tool from formal education (like regular class, including seminars). Only 159 (45.8 %)) of the healthcare workers correctly answered knowledge questions regarding basic pharmacology, which were the major drug groups for pain management for the inpatients who have renal and hepatic problem and previous history of allergy to local anaesthetics (Table 2).

Knowledge questions	Responses	Frequency	Percentage (%)
Level of Knowledge	Adequate knowledge	161	46.4
towards pain management	Inadequate knowledge	185	53.3
Did you hear	Yes	163	47.0
about pain assessment tool?	No	183	53.0
If yes for the second	Training	17	4.9
question, from what source	Friends	3	0.9
you got the information?	Journals	8	2.3
mormation.	On education	137	39.5
	All		
If yes for the second	Facial expressions	37	10.7
question, from what source you got the information?	Verbal rating scale (VRS)	11	3.2
mormation.	Numerical rating scale (NRS)	4	1.2
	Visual analogue scale (VAS)	4	1.2
	All	109	31.4
The most accurate judge	The treating physician	63	18.2
of the intensity of the patient's pain is?	The patient's primary nurse	134	38.6
	The patient	147	42.4
	The patients spouse or family	2	.6
What are	Paracetamol	45	13.0
major drug groups for pain	NSAIDS	129	37.2

management using in	opioids	159	45.8
patients who are renal and hepatic	local anesthetic agent	5	1.4
problem and has previous history of allergy to local anesthetics?	all	8	2.3
Combining analysis that	True	182	52.4
analgesics that work by False different mechanisms may result in a better pain control with fewer side effects than using a single analgesics agent		164	47.3
What are routs of drug	Parenteral	82	23.6
administration, you know?	Oral	9	2.6
you know.	Epidural/spinal	62	17.9
	All	193	55.6
What are factors you	Age	100	28.8
know to	Severity of pain	10	2.9
analgesics dosage?	Organ function	8	2.3
	Wight of patient	40	11.5
	All	188	54.2
What non pharmacologica	Cold-Iced	68	19.6
lmethod about	Acupuncture	6	1.7
management?	Relaxing therapy	126	36.3
	All	146	42.1
The patient	True	217	62.5
advised to use non	False	129	37.2
pharmacologica l means alone rather than use pain medications			
Vital sign of a patient may be	True	337	97.1

an indicator of	f False	9	2.6
intensity of	f		
patients pain			

Table 2: The response of healthcare workers to knowledge questions on pain management, who were working at Debremarkos referral hospital, 2019.

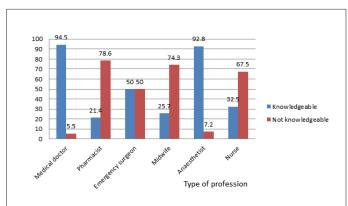


Figure 3: Knowledge status of HCWs who were working at Debremarkos referral hospital, 2019.

Factors associated with the knowledge level of healthcare workers

The factors that were significantly associated (P<0.05) with knowledge from the multivariate logistic regression analysis were doctor, anaesthetist, attending any seminar/ symposium/short term training on pain management, workload, availability of local guideline, media which talks about pain assessment and pain management. Medical doctors were 31.38 times more likely knowledgeable than nurses (AOR=31.38, CI=10.8-90.9). Additionally, those who heard on media about pain assessment and pain management were 3.6 times knowledgeable than their counterparts (AOR=3.6, CI= 1.1-11.5). Moreover, those HCWs who had seen less than thirty five patients per day were 2 times more knowledgeable than those who had seen more than or equal to thirty five patients per day (AOR=2.04, CI=1.20-3.50). Participants who attended seminar/symposium/short term training on pain management were 2.37 times more knowledgeable than their counterparts (AOR=2.37, CI=1.11-5.10) (Table 3).

Factors	Knowledge	e status	COR (95%CI)	AOR (95%CI)	P value
	Knowledgeable	Not knowledg	eable		
Profession	Medical 69 doctor	4	0.03 (0.01- 0.08)	31.2 (9.8- 90.9)	<0.001
	Pharmacy 6	22			0.131

E	Emergency surgeon	1	1	-	,	0.469
	Midwife	9	26			0.295
Aı	naesthetist	13	1		0.64 3(0.28- 1.47)	0.003
	Nurse	63	131	1	1	1
Is there any local		153	168	1.94 (. 81-4.61)	4.2 (1.45- 12.11)	0.008
guideline on pain manageme available in your hospital ?	NO	8	17	1	1	1
How many pts on	<35	102	72	2.7 1(1.75- 4.20)	2.04 (1.20- 3.50)	0.009
average you have seen within day?	≥ 35	59	113	1	1	1
Do you attend any seminar /		62	113	.399 (.259 616)	2.37 (1.11- 5.10)	0.027
symposium	m					
/short term training on pain manageme	NO ent?	99	72	1	1	1

Key: COR=Crude odds ratio; AOR=Adjusted odds ratio.

Table 3: Multivariate logistic regression analysis of knowledge and associated factors of healthcare worker towards pain management at Debremarkos referral hospital, 2019.

Attitude of healthcare workers towards pain management

The majority of the respondents (n=177, 51.3%) had unfavourable attitude towards pain management. Anaesthetists followed by medical doctors had the most positive attitude towards pain management compared to other professionals. Two hundred ninety six (85.3%) strongly agreed that pain is a

priority problem, whereas two hundred eighteen (71.5%) respondents were strongly agree that pain management in PRN bases is important (Table 4).

Only 44.1% of the participants strongly agreed that considering the age, organ function, intensity of pain and weight of the patient is important during pain management.

Variables	Attitu	de status	Fr	requency	Percentage (%)
	Favorable a	attitude		169	48.7
	Unfavorab	le attitude		177	51.3
	Total			346	100.0
	Strongly disagree	Disagree	Neutral	Agree	Strongly agree
Do you think that pain assessment tool is important for better pain management	10 (2.9%) nt?	96 (27.7%)	3 (0.9%)	9 (2.6%)	228 (65.7%)
Do you think that training given to pain assessment tool important for better pain managements.	10 (2.9%) nt?	38 (11.0%)	1 (0.3%)	115 (33.1%)	182 (52.4%)
Do you think that there should be local guideline at our hospital regarding to pain assessment tool?		110 (31.7%)	13 (3.7%)	18 (5.2%)	147 (42.4%)
Do you think you manage your patients' pain	28 (8.1%)	61 (17.6%)	55 (15.9%)	81 (23.3%)	121 (34.9%)

effectively ?					
Do you think that during pain manageme considering age of a patient, organ function of client, intensity of pain and weight of a patient is important	(19.9%) nt	78 (22.5%)	31 (8.9%)	15 (4.3%)	153 (44.1%)
Po you think pain managemer in		32 (9.2%	6) 9 (2.6%)	27 (7.8%)	248 (71.5%)
PRN bases important ?					
Do you think non pharmaco logical pain managemei is important ?		55 (15.9%)	15 (4.3%)	59 (17.0%)	169 (48.7%)
Do you think drug combinati on (balanced analgesia) is important than single agent usage?	118 (34.0%)	49 (14.1%)	6 (1.7%)	11 (3.2%)	162 (46.7%)
Do you think pain is a priority problem	29 (8.4%)	2 (0.6%)	6 (1.7%)	13 (3.7%)	296 (85.3%)

Profession	Favourable attitude n (%)	Unfavour able attitude n (%)	
Medical doctor	45 (61.6%)	28 (38.4%)	
Pharmacist	13 (46.4%)	15 (53.6%)	
Emergency surgeon	1 (50%)	1 (50%)	
Midwife	13 (37.1%)	22 (62.9%)	
Anaesthesia	13 (92.9%)	1 (7.1%)	
Nurse	84 (43.3%)	110 (56.7%)	

Table 4: Attitude status of healthcare workers towards pain management who were working at Debremarkos referral hospital, 2019.

Factors associated with the attitude level of healthcare workers

The variables that showed association from the bivariate logistic regression analysis were: availability of local guideline on pain management in the hospital, attending seminar/symposium/short term training on pain management and attending long term training on pain management. However, long term training had significant association with positive attitude from the multivariate logistic regression analysis. Those who were attended long term training had 7.6 times more favourable attitude than their counterparts (AOR=7.6, CI=3.3-17.4) (Table 5).

Variables	;	Attitus status		COR (95%CI)	P-value	
	Favo	orable	Unfavorable			
Attend long term	Yes	129	169	.153 (.069 337)	7.6 (3.3- 17.4)	<0.0001
training	No	40	8	1	1	
Key: CC	OR=Cr	ude odd	s ratio; AOR	=Adjuste	d odds ra	tio.

Table 5: Multivariate logistic regression analysis of attitude and associated factors of healthcare workers towards pain management at Debremarkos referral hospital, 2019.

Practice status of healthcare workers towards pain management

Among all the respondents, 268 (77.5 %) of them had poor pain management practice and only 78 (22.5 %) had good practice. Two hundred forty six (71.1%) of the respondents didn't prepare for the management of adverse effects before analgesic drug administration. Surprisingly, only 100 (28.9%) of the respondents were prepared for the management of adverse effects before analgesic drug administration. Additionally, 217 (62.7%) of the respondents didn't assess the patients after drug administration. Only 129 (37.3%) of the respondents assessed the patients after analgesic drug administration (Table 6). All anaesthetists and emergency surgeons had the poorest practice on pain management.

Practice questions	Responses	Frequency	Percentage (%)
	Good practice	78	22.5
practices	Poor practice	268	77.5
	Total	346	100
Do you have previous	Yes	328	94.8
experience in pain management?	No	18	5.2
Do you use age	Yes	33	9.5
appropriate pain assessment tool in your hospital?	No	313	90.5
If you say yes Q402, how		27	7.8
frequently do you use this	Usually	11	3.2
pain assessment tool for your	Seldom	6	1.7
patients?	Rarely	15	4.3
Do you use		331	95.7
pharmacologica l pain management?		15	4.3
If yes Q404, What	Paracetamol	104	30.1
pharmacologica l methods that		209	60.4
you are most		14	4
commonly prescribe in patients with hepatic diseases, risk of respiratory depression and who has allergy	Local anesthetic agent	19	5.5

to local anesthetics as an outpatient pain management?				
Do you use non pharmacologica I pain management options to your patient?		131	37.9	
		215	62.1	
If yes Q406, What non- pharmacologica I method that you are commonly using?		35	10.1	
	Distraction.	32	9.2	
	Relaxing therapy	47	13.6	
	All	56	16.2	
Do you prepare management of adverse effects of pain medication before you administer?		100	28.9	
		246	71.1	
Do you assess the patient after you administer pain managements		129	37.3	
		217	62.7	
In what interval that you commonly administer analgesics?		247	71.4	
	Standing dose (fixed dosage time)	96	27.7	
	Alternate dose	3	0.9	
Profession	Good practice	Poor practice		
Medical doctor	11 (15.1%)	62 (84.9%)		
Pharmacist	1 (3.6%)	27 (96.4%)		
Emergency surgeon	0 (0%)	2 (100%)		
Midwife	2 (5.7%)	33 (94.3%)		
Anaesthesia	0 (0%)	14 (100%)		
Nurse	64 (32.9%)	130 (67.1%)		

Table 6. Practice of HCWs towards pain management at Debremarkos referral hospital, 2019.

Factors associated with the practice of healthcare workers

The multivariate logistic regression analysis results showed that the availability of pain assessment tool, workload (numbers of patients treated per day), and information about pain management on media were significantly associated with the practice of HCWs. Those who had access for pain assessment tool in the institution were 11 times more practical on pain management than their counterparts (AOR= CI=2.82-43.00). Additionally, those who had seen less than thirty five patients per day were 12.50 times more skilful than those who had seen more than or equal to thirty five patients per day (AOR= 12.50,CI=5.52-28.31). Moreover, participants who heard on media about pain management were 11.66 times more practical than their counter parts (AOR= 11.661, CI=2.86-47.62) (Table 7).

		Level of practice s			P value	
Variables		Good practice	poor practice	COR (95% Cl)	AOR (95% Cl)	
Availabi lity pain assessm ent tool	Yes	53	260	. 065(. 028 152)	11.018 (2.82-43 .00)	0.001
	No	25	8	1	1	1
Work load	< 35	17	157	.197(. 1136)	12.50(5. 52-28.31	<0.0001
	≥ 35	61	111	1	1	
Media	YES	62	263	.074(. 02621)	11.661 (2.86-47. 62)	0.001
	NO	16	5	1	1	

Table 7.Multivariate logistic regression analysis of practice and associated factors of healthcare workers who were working at Debremarkos referral hospital, 2019.

Key: COR= Crude odds ratio; AOR=Adjusted odds ratio.

DISCUSSION

This study showed that the knowledge level of the majority of healthcare providers towards pain management was substandard. Of the participants, 46.5% of healthcare providers in the current study had adequate knowledge. This was similar with a study conducted in Iran, where the percentage of HCWs with adequate knowledge in their study was 43.1% (10). Additionally, the current finding was relatively similar with a study conducted in Kenya, where the reported percentage of HCWs with adequate knowledge in their study was 43% (11).

On the other hand, our finding was higher than Jordan study, where the overall percentage of HCWs with adequate knowledge was 28.7 % (12). The difference between the present and Jordan study could be due to the difference in training, practice and socio-cultural context.

In this study, only 159 (45.8 %)) of the healthcare workers are correctly answered knowledge questions regarding basic pharmacology, which were the major drug groups for pain management for the patients who have renal and hepatic problem and had also previous history of allergy to local anaesthetics. The current finding was low compared to a study conducted in public hospitals in Mekelle City, Northeast Ethiopia, where the majority of healthcare workers have adequate knowledge about the principles of pharmacological and non-pharmacological pain managements (58.6%) (13). The difference could be due the difference in the training and clinical practice on pain management.

In our study, medical doctor were the most knowledgeable with a total score of 94.2 %. However, this finding was higher than a study conducted done in Jordan, where the medical doctors' knowledge score level was 36.1% (12). The discrepancy might be due the difference on the availability of refreshing courses and training on pain management and as well as the availability of drugs for pain management.

In the present study, those who took short and long term training on pain assessment and management in the institution were 3.2 times more knowledgeable than their counterparts. On the other hand, lack of training is one of the main barriers for effective pain management. It was reported in Ugandan hospital study that lack of education on assessment tools and lack of familiarity with tools were the main barriers for pain management (14). Similarly, another study in Southeast Ethiopia showed that the barriers for pain management were lack of training on assessment tools, lack of availability of assessment tools, lack of familiarity with tools, lack of protocols and guidelines on pain management (15).

In the current study, only 48.7% of the participants had adequate positive attitude towards pain management. Our finding was low compared the study conducted in Zimbabwe, where the attitude level of nurses was 56% (9). This discrepancy could be to the difference in pain management facilities such as availability of drugs, training and courses. The majority of participants (n=218, 71.5%) strongly agreed that pain management should be as PRN bases. However, this is contradictory to the WHO pain management guideline, where it recommends that pain should be managed in standing (fixed dose) rather than giving analgesia as PRN base (16). Those who attended long term training had 7.6 times more favourable attitude towards pain management than their counterparts. It clear that refreshing courses and trainings are very vital to maintain positive attitude towards pain management

In the current study, the majority of respondents, (n=268, 77.5 %) had poor pain management practice. This finding was in line with the study conducted in Iran, where the practice of healthcare provider about pain management was insufficient

(10). In the present study, 246 (71.1%) of the respondents didn't prepare for the management of adverse effects

before analgesic drug administration. Only 100 (28.9%) of the respondents were prepared for the management of adverse effects before analgesic drug administration. This could lead to an increase medication related adverse effects and poor treatment outcome (16).

In this study, those who had access to pain assessment tool in the institution were 14 times more practical on pain management than their counterparts. This implies that the lack or minimal use of tools among the HCWs at Debremarkos referral hospital could contribute to poor pain assessment and management practice. This finding was supported by a study conducted at Mulago hospital, Uganda, where the majority of the healthcare worker reported that lack of education on assessment tools and lack of familiarity with tools were the main barriers for pain management (14). A large numbers of participants (n= 217, 62.7%) respondents didn't assess the patient after the administration of analgesic drugs. Surprisingly, a small numbers of the respondents (37.3%) assessed the patient after pain medication administration. Lack of patient monitoring after drug administration can lead to an increase in medication related patient morbidity and patient dissatisfaction with the medical service (16).

In the current study, the availability of pain assessment tool and workload had strong association with pain management practice (P<0.001). With regard to workload, those who had seen < 35 patients per day were 11.8 times more skilful or practical on pain management than those who had seen ≥ 35 patients per day. This shows that heavy workload limits the time given to the interaction between patients and professionals for adequate pain assessment and management. This finding was in accordance with the study conducted in Uganda, where pain assessment and management was affected negatively by heavy workload on the clinicians (14).

CONCLUSION

The majority of healthcare providers had a significant deficit on knowledge, attitude and practice of healthcare providers towards pain management. Profession (medical doctor & anaesthetist), short term training, workload and the availability of local pain management guideline were associated with knowledge. Long term training was the only factor which was associated with positive attitude. Moreover, the availability of pain assessment tool and workload were associated with pain management practice. It is recommended that refreshing courses, seminars and short or long term training on pain assessment and management should be given to the HCWs. Moreover, training on the pharmacology of analgesic drugs, and patient evaluation or monitoring before and after analgesic drug administration, and as well as the management of adverse effects should be

provided. Furthermore, locally applicable pain assessment tool and pain management guidelines should be developed at Debremarkos referral hospital.

REFERENCES

- Gan TJ, Habib AS, Miller TE, Incidence, patient satisfaction, and perceptions of post-surgical pain- results from a US national survey. Curr Med Res Opin. 2014;30(1):149-60.
- IASP. Managing acute pain in the developing world. IASP. 2011;19(3).
- Treede R-D. The International Association for the Study of Pain definition of pain: as valid in 2018 as in 1979, but in need of regularly updated footnotes. Pain Rep. 2018;3(2):e643.
- Pretorius A, Searle J, Marshall B. Barriers and enablers to emergency department nurses' management of patients' pain. Pain Management Nursing. 2015;16(3):372-9.
- Dessie M, Asichale A, Belayneh T, Knowledge and attitudes of Ethiopian nursing staff regarding post-operative pain management: A Cross-Sectional Multicenter Study. Patient Related Outcome Measures. 2019;10:395-403.
- Samarkandi OA. Knowledge and attitudes of nurses toward pain management. Saudi J Anaesth. 2018;12(2):220-6.
- 7. Apfelbaum JL, Chen C, Mehta SS, Postoperative pain experience-results from a national survey suggest postoperative pain continues to be undermanaged. Anesth Analg. 2003;97(2):53440.
- 8. Size M, Soyannwo OA, Justins DM. Pain management in developing countries. Anaesthesia. 2007;62(supp1).
- Manwere A, Chipfuwa T, Mukwamba MM, et al. knowledge-andattitudes-of-registered-nurses-towards-pain-management-of-adultmedical-patients-a-case-of-bindura-hospital. Health Science Journal 2015;9(4.3).
- Kheshti R, Namazi S, Mehrabi M, et al. Health Care Workers' Knowledge, Attitude, and Practice About Chronic Pain Management, Shiraz, Iran. Anesth Pain Med. 2016;6(4):e37270.
- 11. Albertyn R, Rode H, Millar AJW, et al. Challenges associated with paediatric pain management in Sub Saharan Africa. International Journal of surgery. 2009;7(2):91-3.
- Omran S, Qadire MA, Ali NA, et al. Knowledge and attitudes about pain management. A Comparison of Oncology and Non-Oncology Jordanian Nurses. Nursing and Health . 2014;2(4): 73-80.
- 13. Miftah R, Tilahun W, Fantahun A, et al. Knowledge and factors associated with pain management for hospitalized children among nurses working in public hospitals in Mekelle City, North Ethiopia: cross sectional study. BMC research notes. 2017;10(1): 122
- Kizza IB. Nurses' knowledge and practices related to pain assessment in critically ill patients at Mulago Hospital, Uganda, 2012.
- Adem AO, Obsa MS, Worji TA. Assessments of health professionals' knowledge towards post-operative pain management in Asella teaching and referral hospital, South East Ethiopia. International Journal of Medicine and Medical Sciences. 2017;9(11).
- 16. WHO. WHO guidelines on the pharmacological treatment of persisting pain in children with medical illnesses, 2012.