

Research Article Open Access

# Effect of Transplanting Dates on Cooking, Milling and Eating Quality Parameters of Some Fine and Coarse Grain Rice Lines

Muhammad Akhter¹, Abid Mahmood², Mohsin Ali Raza¹, Zulqarnain Haider¹\*, Usman Saleem¹ and Tahira Bibi¹

- <sup>1</sup>Rice Research Institute, Kala Shah Kaku, Pakistan
- <sup>2</sup>Ayub Agricultural Research Institute, Faisalabad, Pakistan

#### **Abstract**

In order to elucidate the effects of transplanting date on milling, cooking and eating quality traits of nine coarse grain and ten fine grain *indica* rice lines under four sowing date treatments were studied. Results suggest that very early transplanting is more damaging to milling and cooking of both, fine as well as coarse grain rice lines as compared to delayed transplanting. Likewise, much delayed transplanting is more destructive for milling and cooking characters in case of fine grain rice lines as compared to coarse grain type rice lines. In case of studied fine grain rice genotypes, head rice recovery was observed maximum when translated at 18th of June. Similarly, cooked grain length was improved significantly in case of fine rice lines with delay in transplanting. Results suggest fine grain rice varieties to be transplanted before onset of July in order to have least broken rice in milled rice. Delayed sowing date, milling quality, total and head rice recovery, cooked grain length and bursting percentages showed different trend with respect to the rice lines. KSK 133 and Basmati 515 showed maximum head rice recovery among coarse and fine grain rice lines respectively. Likewise, PK 8785-1-1 and PK 8671-24-4-1-20 showed maximum cooked grain length among coarse and fine grain rice lines respectively.

**Keywords:** Milling; Cooking; Quality traits; Fine grain; Coarse grain; Rice lines

#### Introduction

Rice is an important food crop of world and feeds almost half of the world's population. Rice in Pakistan holds an extremely important position in agriculture and the national economy. Pakistan is the world's 11th largest producer of rice, after China, India, Indonesia, Bangladesh, Vietnam, Thailand, Burma, Philippines, Brazil and Japan. Rice is the second largest staple food crop and is also an exportable item. It accounts for 3.2% in the value added in agriculture and 0.7% of GDP. During July-March 2014-15, rice export earned foreign exchange of 1.53 billion USD. During 2014-15, rice was sown on an area of 2891 thousand hectares showing an increase of 3.6% over last year's area of 2789 thousand hectares. Rice recorded highest ever production at 7005 thousand tonnes, showing a growth of 3.0% over corresponding period of last year's production which was 6798 thousand tonnes (Economic Survey of Pakistan 2014-15). Rice is grown in all five provinces of Pakistan, its mainland is plain areas of Province Punjab. Pakistan stands among the leading exporters of rice in the world, and is known for its cooking quality i.e., longer grain length special taste and aroma, which can be produced nowhere else but in "Kallar Track" of Pakistan.

Kallar Track in an area in Punjab which includes District Sialkot, Narowal, Gujaranwala, Hafizabad, Shiekhupura and some part of District Lahore. Due to the presence of heavy clay soil enriched with calcium carbonate the trait of aroma can only be expressed in this soil. Pakistani basmati rice is a source of foreign exchange earning More than 1.36 million tonnes of rice worth 507 million USD were exported in the 2014-15 fiscal year (Ministry of Commerce Pakistan). Being an agrarian based economy, Pakistan's economic growth depends upon progress in agricultural research. In rice sector, there is only one known public sector rice research institution in Pakistan: Rice Research Institute, Kala Shah Kaku. While conducting research on rice many management practices are adopted to check the effect on its quality and production.

Transplanting date is a key factor which affects quality of basmati and coarse grain rice cultivars. To acquire higher paddy yield of better quality, coarse grain varieties may be transplanted from mid-June to early July. Pakistani farmers are demanding superior rice grain quality varieties for different reasons [1-3]. The of rice grain quality parameters includes many components such as appearance, cooking, milling and eating qualities. Among these, consumers often pay more consideration to appearance after cooking [4]. Genetic and environmental factors both confer great effect on rice grain quality, especially photo-periodism and temperature at the heading and doughing stage. There are increase chances of occurrence of chalky grain and reduction of the head rice ratio because of high temperature during the heading stage [5,6]. The optimum temperature to produce superior quality rice is about to be 25°C at the filling stage [7]. The reason for deterioration of rice quality is because of the high temperatures at grain filling and doughing stage adversely affect kernel development and reduce the carbohydrates in the plant, leading to a decrease in the head rice recovery as well as cooking traits [8-10].

The grain dimensions of both paddy and milled rice was affected by sowing and transplanting date. Bran percentage was significantly increased with late transplanting dates, however decrease in amylose content occur. Late transplanting dates affect the cooking time as it decrease the cooking time but increased the solid losses in gruel. Similarly late transplanting deteriorated the organoleptic features of cooked rice and had higher values for clearing and spreading [11]. Different rice varieties showed Significant variation in rice quality

\*Corresponding author: Zulqarnain Haider, Rice Research Institute, Kala Shah Kaku, Pakistan, Tel: 923216499992; E-mail: z.haider.breeder@gmail.com

Received March 29, 2016; Accepted September 07, 2016; Published September 12, 2016

**Citation:** Akhter M, Mahmood A, Raza MA, Haider Z, Saleem U, et al. (2016) Effect of Transplanting Dates on Cooking, Milling and Eating Quality Parameters of Some Fine and Coarse Grain Rice Lines. J Nutr Food Sci 6: 552. doi: 10.4172/2155-9600.1000552

Copyright: © 2016 Akhter M, et al. This is an open-access article distributed under the terms of the Creative Commons Attribution License, which permits unrestricted use, distribution, and reproduction in any medium, provided the original author and source are credited.

characters (head rice and brokens) tested under different transplanting dates [12]. For this reason, it is necessary to evaluate the performance and quality characteristics of rice cultivars/promising lines at different transplanting dates in order to measure the effect of high temperature and photo-sensitive during the ripening stage.

# **Material and Methods**

Research study was carried out in Rice Technology section of Rice Research Institute, Kala Shah Kaku where grain shape, appearance, cooking, milling and eating quality traits of rice breeding material comprising of nine coarse grain and ten fine grain *indica* rice lines transplanted under four transplanting date treatments were studied. Physical characteristics include milling recovery (Brown Rice, Total Milled Rice and Head Rice percentages) and cooking quality (Cooked Grain Length and percentage of grains bursting upon cooking).

The objective of this experiment is to ascertain the optimum time (date) of transplanting for obtaining higher milling recovery and best cooking quality in advanced coarse grain rice lines. There were eight advance coarse grain lines and nine fine grain lines including two check varieties from each group of grain type transplanted at four different dates by the Agronomy Section of this institute. Transplanting dates were kept in the main plots while varieties/lines in sub plots. After harvesting from the field, paddy samples were cleaned, dried to 10% moisture content and milled in the Rice Technology Laboratory. The data on milling recovery and cooking quality of these lines were determined and compared with standard check variety of KSK 133 (coarse grain type) and Basmati 515 (fine grain type).

## **Results and Discussion**

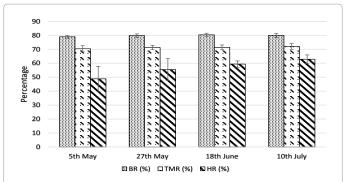
The main results showed that the effects sowing date and cultivars on the grain qualities were highly significant (Tables 1 and 2). Delayed sowing date, milling quality, total and head rice recovery, cooked grain length and bursting percentages showed different trend with respect to the rice lines (Figures 1-4). However, as depicted in Figure 1, in case of coarse grain rice lines, changing the translating dates had not significant effects on brown rice % and total milling recovery. However, head rice recovery was affected significantly due to different transplanting dates. As depicted in Figure 1, average HR% of all the studied coarse

3 11.3 7.6 1 11.6 4 1 11.5 3.7
-
115 37
11.5
3 11.6 4.4
16 ± 0.141 ± 1.806
11.5 4.925 <sup>*</sup>

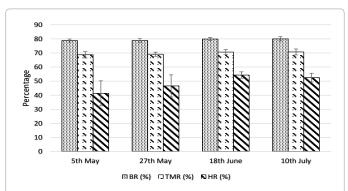
**Table 1:** Averaged values of cooking, milling and eating quality parameters of some coarse grain rice lines as influenced by different transplanting dates.

	BR (%)	TMR (%)	HR (%)	CGL (mm)	B (%)
D1	78.8	68.7	41.3	12.4	15.5
D2	78.8	69.1	46.6	13.8	14.7
D3	79.9	70.6	54.3	13.9	6.1
D4	80	70.7	52.5	14.8	2.6
S.D. (Mean)	± 0.665	± 1.024	± 5.915	± 0.991	± 6.377
Average	79.4	69.8	48.7 <sup>*</sup>	13.7	9.7"
D1 = 5 <sup>th</sup> May:	D2 = 27 <sup>th</sup> Ma	v: D3 = 18 <sup>th</sup> J	une: D4 = 10 <sup>tt</sup>	¹ Julv	

**Table 2:** Averaged values of cooking, milling and eating quality parameters of some fine grain rice lines as influenced by different transplanting dates.



**Figure 1:** Changes in average brown rice, total milling recovery and head rice recovery percentages of coarse grain rice lines due to changing transplanting dates.



**Figure 2:** Changes in average brown rice, total milling recovery and head rice recovery percentages of fine grain rice lines due to changing transplanting dates.

genotypes increased from 48.8% to 55.4%, 59.4% and 62.8% from D1, D2, D3 and D4 respectively. In case of fine grain type genotypes, the trend was same for BR and TMR as depicted in Figure 2. For HR%, average HR% increased up to D3 i.e., 54.3% at its maximum, and then decreased after further delaying translating to D4 as depicted in Figure 2. This trend shows that much delay in transplanting after 18<sup>th</sup> of June, fine grain type rice genotypes may result in more broken grains in final product after milling [13-25].

As depicted in Figure 3, cooked grain length in coarse type rice lines remained nearly stable at all the dates. Cooked grain length increased whereas bursting percentage decreased in fine grain lines with delaying sowing date as depicted in Figure 4. However, in coarse type, bursting percentage decreased drastically and became stable after second date of transplanting. Brown rice percentage and total milling recovery were significantly different among different sowing dates with significant change.

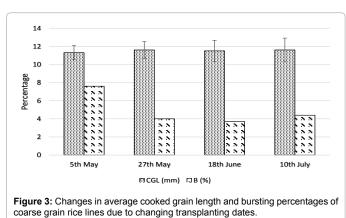
The results in Table 3 shows that on average with respects to date, maximum brown rice (80.3%) was recorded at transplanting date of 18th August 2013 followed by date 10th August 2013 with 79.9% BR. Similarly, maximum TMR (71.3%) was observed transplanting date of 18th August 2013, followed by transplanting date of 27th May 2013. Maximum head rice of 62.8% was observed on transplanting date of 10th July 2013 followed by transplanting date of 18th August 2013 with 59.4% HR. With respect to average data of lines, maximum TMR% of 72.0% was observed for line KSK 469 followed by line PK 7688-1-1-2-2 with 71.9% TMR. Similarly, maximum HR% of 59.8% was observed for line KSK 474 followed by line PK 8785-1-1 with 58.2% HR which is below the HR% of standard check variety of KSK 133 with 62.0% HR.

Date	5	<sup>th</sup> May 201	3	2	7th May 20'	13	18th June 2013			10 <sup>th</sup> July 2013			Average		
Line/Variety	BR (%)	TMR (%)	HR (%)	BR (%)	TMR (%)	HR (%)	BR (%)	TMR (%)	HR (%)	BR (%)	TMR (%)	HR (%)	BR (%)	TMR (%)	HR (%)
PK 8785-1-1	78.5	72.5	59	78	69.5	56.7	81	72	58	81	73	59	79.6	71.8	58.2
KSK 474	78	71	52.6	78	70.5	63	81	73	62	77	68	61.5	78.5	70.6	59.8
PK 7688-1- 1-2-2	77.4	68.2	46.3	80.1	71.8	51.3	81	73.6	60.5	81	74	65	79.9	71.9	55.8
KSK 469	80	70	33.7	81	73	64.5	80	71	59	81	73	68	80.5	71.8	56.3
KSK 133 (check)	80	73	63	81	73	60	81	72	61.5	81	73	65	80.8	72.8	62.4
KSK 434	80	72	48	80	73	62	78	69	61	81	74	65	79.8	72	59
KSK 462	78	66	42	78	70.7	45.1	80	71	60	79	72	59	78.8	69.9	51.5
KSK 463	80	71	51	80.9	69.6	42.8	79	72	55	80	72	61	80	71.2	52.5
KSK 464	78.3	69	43.5	80	70	53.3	81.7	68.3	57.3	78	69	62	79.5	69.1	54
S.D. (Mean)	± 1.07	± 2.25	± 8.90	± 1.31	± 1.48	± 7.85	± 1.17	± 1.73	± 2.26	± 1.53	± 2.12	± 3.08	-	-	-
Average	78.9	70.3	48.8**	79.7	71.2	55.4**	80.3	71.3	59.4*	79.9	72	62.8 <sup>*</sup>	-	-	-

Table 3: Brown rice, total milling and head rice recovery of different coarse grain rice lines.

Date	1	st June 201	3	23	3rd June 20	13	1.	4th July 201	13	5 <sup>th</sup>	August 20	13		Average	
Line/Variety	BR (%)	TMR (%)	HR (%)	BR (%)	TMR (%)	HR (%)	BR (%)	TMR (%)	HR (%)	BR (%)	TMR (%)	HR (%)	BR (%)	TMR (%)	HR (%)
PK 8660-13-3-1	80	67.5	42	78	68.5	50.5	80	71	51	81	71	52	79.8	69.5	48.9
PK 8662-12-2	78	68	44	79	71.5	55.5	81	74	57	80	70	64.5	79.5	70.9	55.3
Basmati 515	80	72	62	81	74	65	81	68	64	81	74.5	63	80.8	72.1	63.5
PK 8662-20-1- 1-1-1	80	71	55.5	78	69	58	81	73	61	81.5	74.5	63.5	80.1	71.9	59.5
PK 8971-24-3- 1-19	78	68	35.5	78	68.5	35	81	74	57	80	70	55	79.3	70.1	45.6
PK 8671-24-4- 1-20	78.5	68	32.5	80	68	43	80	71	50	79.5	68	38	79.5	68.8	40.9
PK 9118-2-3- 1-18	78	68	38	78.5	68	38	79	69.5	47	79	70	48	78.6	68.9	42.8
PK 10052-1	78.5	68	29	78	67	44.5	79	68	50	79	69	35	78.6	68	39.6
EF-1-20-52-04	78.5	68	34	79	68	35	79	69	50	79	71.5	61	78.9	69.1	45
EF-1-30-39-04	78	68	40	78	68.5	41	78	68	56	80	68	45	78.5	68.1	45.5
S.D. (Mean)	± 0.89	± 1.52	± 10.36	± 1.03	± 2.07	± 10.30	± 1.10	± 2.43	± 5.53	± 0.91	± 2.32	± 10.78	-	-	-
Average	78.8	68.7	41.3"	78.8	69.1	46.6**	79.9	70.6	54.3*	80	70.7	52.5**	-	-	-

Table 4: Brown rice, total milling and head rice recovery of different fine grain rice lines.a



However, overall line KSK 474 give better result in milling recovery as discussed above.

The Table 4 shows that on average with respect to date of transplanting, maximum brown rice (80.0%) and maximum total milled rice (70.7%) were recorded at transplanting date of 5<sup>th</sup> August 2013 followed by date 14<sup>th</sup> July 2013 with 79.9% BR, 70.6% TMR. In similar way, maximum Head Rice (54.3%) was recorded at transplanting date

of 14<sup>th</sup> July 2013 followed by 5<sup>th</sup> August 2013 with 52.5% HR. Taking average data with respect to lines, maximum TMR (71.9%) was observed for line PK 8662-20-1-1-1-1 followed by line PK 8971-24-3-1-19 with 70.1% TMR. Similarly on average, maximum HR% of 59.5% was observed for line PK 8662-20-1-1-1-1 followed by line PK 8662-12-2 with 55.3% HR. However, this HR% was less than that of our check variety Basmati 515 with 64.5% HR. Individually, maximum HR% of 64.5% was observed for line PK 8662-12-2 on 5<sup>th</sup> August 2013 followed by line PK 8662-20-1-1-1-1 with 63.5% HR at the same transplanting date. Overall, best milling recovery was observed at transplanting date of 14<sup>th</sup> July followed by 5<sup>th</sup> August. None of the under-experiment lines exceeded the check variety of Basmati 515 in terms of milling recovery; however lines PK 8662-12-2 and PK 8662-20-1-1-1-1 gave better results in milling recovery as discussed above [26-30].

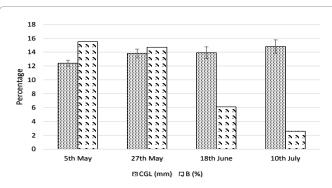
The Table 5 shows that on average with respect to date of transplanting, maximum cooked grain length of 11.6 mm with minimum bursting percentage of 4.0% was recorded for transplanting date 27th May 2013 followed by transplanting date 10th July 2013 with 11.6 mm CGL and 4.4% bursting. On average data with respect to lines/variety, maximum CGL of 12.9 mm was observed for line PK 8785-1-1 with 5.0% bursting followed by line PK 7688-1-1-2-2 with 12.8 mm CGL and with 1.5% bursting which is also a minimum. Individually, maximum CGL of 13.6 mm with 5.0% bursting was recorded for line

Date	5 <sup>th</sup> May 2013		27 <sup>th</sup> May 2013		18 <sup>th</sup> June	2013	10 <sup>th</sup> July	2013	Average	
Line/Variety	CGL (mm)	B (%)	CGL (mm)	B (%)	CGL (mm)	B (%)	CGL (mm)	B (%)	CGL (mm)	B (%)
PK 8785-1-1	12.5	10	13	3	12.8	2	13.4	5	12.9	5
KSK 474	10.2	4	10.5	2	10.4	5	10.2	6	10.3	4.3
PK 7688-1-1-2-2	12	4	12.6	0	13.2	0	13.2	2	12.8	1.5
KSK 469	11	6	11.4	2	10.6	6	12	4	11.3	4.5
KSK 133 (check)	12.2	8	12.5	2	12.8	4	12.7	6	12.6	5
KSK 434	11.2	6	11.5	7	11.8	5	11.7	5	11.6	5.8
KSK 462	11.2	12	11.3	7	11.3	5	11.2	8	11.3	8
KSK 463	11.1	13	10.8	6	10.6	4	10.7	1	10.8	6
KSK 464	10.4	5	10.5	7	10.2	2	9.7	3	10.2	4.3
S.D. (Mean)	± 0.783	± 3.395	± 0.933	± 2.739	± 1.168	± 1.936	± 1.309	± 2.186	-	-
Average	11.3*	7.6**	11.6*	4.0**	11.5*	3.7"	11.6 <sup>*</sup>	4.4**	-	_

Table 5: Cooked grain length and bursting parameters of different coarse grain rice lines.

Date	1st June	2013	23 <sup>rd</sup> Jun	e 2013	14 <sup>th</sup> July	2013	5 <sup>th</sup> Augus	5 <sup>th</sup> August 2013		Average	
Line	CGL (mm)	B (%)	CGL (mm)	B (%)	CGL (mm)	B (%)	CGL (mm)	B (%)	CGL (mm)	B (%)	
PK 8660-13-3-1	12.3	3	14.2	2	14.8	2	15.3	1	14.2	2	
PK 8662-12-2	11.6	9	13.8	8	13.6	8	14.2	4	13.3	7.3	
Basmati 515	12.2	8	14.6	7	15	4	15	5	14.2	6	
PK 8662-20-1-1-1-1	12	10	13.4	13	13	12	15.5	0	13.5	8.8	
PK 8971-24-3-1-19	12.7	9	14	10	14	4	14.6	4	13.8	6.8	
PK 8671-24-4-1-20	13.2	3	15	3	15	0	16.7	0	15	1.5	
PK 9118-2-3-1-18	12.5	1	13.5	8	14.3	7	15	4	13.8	5	
PK 10052-1	12.6	7	13.1	6	13.8	4	14.5	1	13.5	4.5	
EF-1-20-52-04	12.3	60	13	50	12.7	14	13.5	3	12.9	31.8	
EF-1-30-39-04	12.5	45	13.8	40	13	6	13.5	4	13.2	23.8	
S.D. (Mean)	± 0.428	± 20.04	± 0.636	± 16.446	± 0.853	± 4.332	± 0.960	± 1.897	-	-	
Average	12.4	15.5	13.8	14.7	13.9	6.1	14.8	2.6	-	-	
GL: Cooked Grain Leng	th; B: Bursting u	pon cooking						'			

 Table 6: Cooked grain length and bursting parameters of different fine grain rice lines.



**Figure 4:** Changes in average cooked grain length and bursting percentages of fine grain rice lines due to changing transplanting dates.

PK 8785-1-1 on  $10^{th}$  July 2013 followed by line PK 7688-1-1-2-2 with 13.2 mm CGL with 0.0% bursting on  $27^{th}$  May 2013. In all, best cooking quality was recorded at  $27^{th}$  May and  $10^{th}$  July and by the lines PK 7688-1-1-2-2 and PK 8785-1-1 performing well as discussed above.

The Table 6 shows that on average with respect to date of transplanting, maximum cooked grain length (CGL) of 14.8 mm with minimum bursting percentage of 2.6% was recorded for transplanting date 5<sup>th</sup> August 2013 followed by transplanting date 14<sup>th</sup> July 2013 with 13.9 mm CGL and 6.1% bursting percentage. With respect to average data of lines, maximum CGL of 15.0 mm was observed for line PK 8671-24-4-1-20 with 1.5% bursting which is minimum bursting; followed by line PK 8660-13-3-1 with 14.2 mm CGL and 2.0% whereas check

variety Basmati 515 recorded 14.2 mm CGL and 6.0% bursting. As for individual performance, maximum CGL of 16.7 mm was recorded for line PK 8671-24-4-1-20 with 0.0% bursting at transplanting date of  $5^{\rm th}$  August followed by line PK 8660-13-3-1 with 15.3 mm CGL and 1.0% bursting at the same transplanting date. Over all, better cooking quality was recorded at transplanting date of  $5^{\rm th}$  August followed by  $14^{\rm th}$  July. Lines PK 8671-24-4-1-20 and PK 8660-13-3-1 performed well by exceeding the check variety of Basmati 515 in terms of cooking quality parameters as discussed above.

## Conclusion

The results showed that the effects sowing date and cultivars on the grain milling and cooking qualities were highly significant. Delayed sowing date, milling quality, total and head rice recovery, cooked grain length and bursting percentages showed different trend with respect to the rice lines. Results suggest that very early transplanting is more damaging to milling and cooking of both, fine as well as coarse grain rice lines as compared to delayed transplanting. Likewise, much delayed transplanting is more destructive for milling and cooking characters in case of fine grain rice lines as compared to coarse grain type rice lines. In case of studied fine grain rice genotypes, head rice recovery was observed maximum when translated at 18th of June. Similarly, cooked grain length was improved significantly in case of fine rice lines with delay in transplanting. Results suggest fine grain rice varieties to be transplanted before onset of July in order to have least broken rice in milled rice. Delayed sowing date, milling quality, total and head rice recovery, cooked grain length and bursting percentages showed

different trend with respect to the rice lines. KSK 133 and Basmati 515 showed maximum head rice recovery among coarse and fine grain rice lines respectively. Likewise, PK 8785-1-1 and PK 8671-24-4-1-20 showed maximum cooked grain length among coarse and fine grain rice lines respectively.

#### References

- Yoshinobu T, Nonoue Y, Ebitani T, Suzuki K, Aoki N, et al. (2007) QTL detection for eating quality including glossiness, stikiness, taste and hardness of cooked rice. Breeding Sci 57: 231-242.
- Hao W, Zhu MZ, Gao JP, Sun SY, Lin HX (2009) Identification of quantitative trait loci for rice quality in a population of chromosome segment substitution lines. J Integr Plant Biol 51: 500-512.
- Lee JH, Cho JH, Kim SY, Lee JY, Kim CS, et al. (2012) Correlation analysis between head rice ratio and agronomic traits in RILs for developing a promising rice cultivar adaptable to the early-transplanting cultivation. Korean J Crop Sci 57: 1-6.
- Guo T, Liu XL, Wan X, Weng J, Liu S, et al. (2011) Identification of a stable quantitative trait locus for percentage grains with white chalkiness in rice (*Oryza sativa L.*). J Intergr Plant Biol 53: 598-607.
- Lisle AJ, Martin M, Fitzgerald MA (2000) Chalky and translucent rice grains differ in starch composition and structure and cooking properties. Cereal Chem 77: 627-632.
- Adoration PR, Hara T, Julino BO, Yoshida S (1977) Effect of temperature during ripening on grain quality of rice. Soil Sci Plant Nutr 23: 109-112.
- Jin ZX, Qian CR, Yang J, Liu HY, Jin XY (2005) Effect of temperature at grain filling stage on activities of key enzymes related to starch synthesis and grain quality of rice. Rice Sci 12: 261-266.
- He GC, Kogure K, Suziki H (1990) Development of endosperm and synthesis
  of starch in rice grain III Starch property as affected by the temperature during
  grain development. Japan J Crop Sci 59: 340-345.
- 9. Morita S (2008) Prospect for developing measures to prevent high-temperature damage to rice grain ripening. Japan J Crop Sci 77: 1-12.
- Morita S, Nakano H (2011) Nonstructural carbohydrate content in the stem at full heading contributes to high performance of ripening in heat-tolerant rice cultivar Nikomaru. Crop Sci 51: 818-828.
- Yawinder S, Nagi S, Sidhu S, Sekhon KS (2012) Physicochemical, milling and cooking quality of rice as affected by sowing and transplanting dates. J Sci Food Agric 37: 881-887.
- Aboubacar A, Moldenhauer K, McClung AM, Beighley DH, Hamaker BR (2006) Effect of growth location in the United States on amylose content, amylopectin fine structure, and thermal properties of starches of long grain rice cultivars. Cereal Chem 83: 93-98.
- Nishimura M, Kaji R, Ogawa T (2000) Varietal difference in the occurrence of coarse grain due to the high temperature stress given during the ripening period of rice plant. Breeding Res 2: 17-22.
- Choi HC, Chi JH, Lee CS, Kim YB, Cho SY (1994) Varietal and locational variation of grain quality components of rice produced in hilly and high altitude areas in Korea. Korean J Crop Sci 39: 27-37.
- 15. Choi WY, Nam JK, Kim SS, Lee JH, Kim JH, et al. (2005) Optimum transplanting date for production quality rice in Honam plain area. Korean J Crop Sci 50: 435-441.
- Choung JI, Kim KY, Choi YH, Ko JC, Oh MK, et al. (2004) Analysis of chemical and eating quality character of the early rice variety at cultured in the southern plain area. Korean J Intl Agri 16: 345-349.

- Fujii Y, Mitsukawa M, Sakanashi J, Ueno I, Izumi K, et al. (2009) Breeding and characters of a new cultivar 'Kumasannochikara' with resistance to hightemperature during ripening period. Res Bull Kumamoto Pref Agric Res Cent 16: 1-10.
- Ishima T, Taira H, Taira H, Mikoshiba K (1974) Effect of nitrogenous fertilizer application and protein content in milled rice on olganoleptic quality of cooked rice. Report Nat Food Res Inst 29: 9-15.
- Juliano BO, Onate LU, Mundo AM (1965) Relations of starch composition, protein content and gelatinization temperature to the cooking and eating quality of milled rice. Food Technol 19: 1006-1011.
- 20. Kohei T, Ryoki O, Masayuki M, Yushi I, Takashi Y, et al. (2009) Changes in NMR relaxation of rice grains, kernel quality and physicochemical properties in response to a high temperature after flowering in heat-tolerant and heatsensitive rice cultivars. Plant Prod Sci 12: 185-192.
- 21. Lee JH, Park DS, Kwak DY, Yeo US, Song YC, et al. (2008) Yield and grain quality of early maturing rice cultivars as affected by early transplanting in Yeongnam plain area. Korean J Crop Sci 53: 326-332.
- Li J, Zhang W, Wu H, Gou T, Liu X, et al. (2011) Fine mapping of stable QTLs related to eating quality in rice (*Oryza sativa L.*) by CSSLs harboring small target chromosome segments. Breeding Sci 61: 338-346.
- Nagata K, Takita T, Yoshinaga S, Terashima K, Fukuda A (2004) Effect of air temperature during the early grain filling stage on grain fissuring in rice. Japan J Crop Sci 73: 336-342.
- 24. Nishimura M, Yamauchi F, Ohuchi K, Hamamura K (1985) Evaluation of the eating quality of recent rice varieties and lines in Hokkaido-The relation between organoleptic and physicochemical qualities of milled rice harvested in an extremely col year and a very hot year during the summer. Res Bull Hokkaido Nat Agric Exp Stn 144: 77-89.
- Sakai M, Okamoto M, Tamura K, Kaji R, Mizobuchi R, et al. (2010) 'Nikomaru', A high-yielding rice variety with superior eating quality and grain appearance under high temperature during ripening. Bull NARO Kyushu Okinawa Agri Res Centre 54: 43-61.
- Takeuchi Y, Hori K, Suzuki K, Nonoue Y, Takemoto-Kuno Y, et al. (2008) Major QTLs for eating quality of an elite Japanese rice cultivar, Koshikari, on the short arm of chromosome 3. Breeding Sci 58: 437-445.
- 27. Tanoi M, Tomita K, Kobayashi A, Hayashi T (2010) Heat tolerance and grain quality of a new rice cultivar 'Akisakari'. Hokuriku Crop Su 45: 3-6.
- 28. Wada T, Tsubone M, Inoue T, Ogata T, Hamachi Y, et al. (2010) 'Genkitsukushi', A new cultivar with tolerance to high temperature during maturing period and high eating quality. Bull Fukuoka Agri Res Centre 29: 1-9.
- Yanase H, Ohtsubo K, Hashimoto K, Sato H, Teranishi T (1984) Correlation between protein contents of brown rice and textural parameters of cooked rice and cooking quality of rice. Report of National Food Res Inst 45: 118-122.
- Yun SH, Lee JT (2001) Climate change impacts on optimum ripening periods of rice plant and its counter measure in rice cultivation. Korean J Agric For Meteorol 3: 55-70.

J Nutr Food Sci, an open access journal ISSN: 2155-9600