Research Article Open Access

# A Genome Wide Copy Number Variations Analysis in Autism Spectrum Disorder (ASD) and Intellectual Disability (ID) in Italian Families

<sup>1</sup>Medical Genetics-Department of Biotechnology, University of Siena-Policlinico S. Maria alle Scotte, 53100 Siena, Italy

#### **Abstract**

**Background:** Autism Spectrum Disorders (ASD) and Intellectual Disability (ID) represent lifelong conditions with severe impact on behavior and lifestyle of patients and their families. Array comparative genomic hybridization (array-CGH) has clarified the underlying genetic causes of ASD and ID by CNVs identification in several chromosomal regions with susceptibility to different levels of severity of ASD or ID in up to 1% of patients.

**Methods:** Using oligo array-CGH we analyzed 476 unrelated subjects with ASD or ID, thoroughly investigated by both child neuropsychiatrists and clinical geneticists. The inheritance of the CNV was tested in the majority of cases (82% of positive cases).

**Results:** A total of 198 rearrangements were identified in 154 cases. CNVs were classified in three groups: i- CNVs previously known to be associated with ASD or ID (28/198, 14%), including 16p11.2, 15q13.3, 17p12 and 17q12; ii- CNVs including genes known to be associated with either ASD or ID (9/198, 4.5%); iii- CNVs of unknown significance (161/198, 81.3%).

**Conclusion:** Our study confirmed that array-CGH analysis is able to detect the underlying genetic cause in about 18% of ASD or ID patients, highlighting it as an essential diagnostic tool for patient's assessment. Overall, a prevalence of duplications with respect to deletions was observed (62% and 38%, respectively) but among the deleted cases an enrichment of microdeletions in ASD cases (p=0.03) is present. Furthermore, we shown a prevalence of multiple CNVs in ASD cases compared to ID (p=0.05), pointing out the complex nature of ASD.

**Keywords:** Array-CGH; CNVs; Autism spectrum disorders; Intellectual disability; Genomic disorders

**Abbreviations:** ASD: Autism Spectrum Disorders; ID: Intellectual Disability; DSM-IV: Diagnostic and Statistical Manual 4<sup>th</sup> Edition; ADI-R: Autism Diagnostic Interview-Revised; ADOS-G: Autism Diagnostic Observation Schedule Generic; Array-CGH: Array Comparative Genomic Hybridization; CNV: Copy Number Variation

# Introduction

Autism Spectrum Disorders (ASDs) and intellectual disability (ID) are the most common development disorders in humans representing an important health burden in the population [1]. ASDs are a spectrum of psychological conditions characterized by impairments in communication, dysfunctional reciprocal social interaction and the presence of restricted, repetitive and stereotyped patterns of behavior. In addition to Autism, ASDs include Asperger syndrome and Pervasive Developmental Disorder Not Otherwise Specified (PDD-NOS) [2]. ASDs present complex and heterogeneous etiology with a strong evidence of genetic involvement placing it among the most heritable neurodevelopmental disorders. ID is a condition characterized by below average intellectual functioning (IQ<70) together with significant limitation in both intellectual and adaptive functioning [3]. ASD is associated in 70% of individuals with intellectual disability. To date, no single gene has been shown to account for a majority of ASD or ID susceptibility [4]. The complex heterogeneity of both conditions, possibly resulting from the interaction of several genes and environmental factors, makes the identification of contributory genes extremely difficult.

Comparative genomic hybridization (CGH) technology has been widely used in research studies and in clinical practice of ASDs in order to detect copy number variants (CNVs) throughout the genome. CNVs represent a significant source of genetic variability and are responsible of disease susceptibility for several neurobehavioral phenotypes. Several studies revealed clinical relevant CNVs detection rate variable from a 10–20% [5,6] depending on the resolution of the applied array platform and by clinical selection of patients on the basis of family history and associated anomalies. Overall, array-CGH analysis increased the diagnostic yield in ASDs and ID, allowing the identification of new genetic causes. In addition to the well-known recurrent pathogenic rearrangements, several new microdeletions and microduplications have been identified in ASDs and ID patients as potentially pathogenic [5-7].

Here, we report the results of array-CGH analysis performed on a panel of 476 ASD or ID patients for which accurate clinical assessment and genetic counseling were performed.

\*Corresponding author: Alessandra Renieri, MD, PhD Department of Medical Biotechnology Medical Genetics Unit University of Siena Viale Bracci, 253100 – Siena, Italy, Tel: +39 0577 233303; Fax: +39 0577 233325; E-mail: alessandra.renieri@unisi.it

Received August 08, 2016; Accepted September 10, 2016; Published September 19, 2016

Citation: Mafalda M, Marco CD, Canitano R, Buoni S, Frullanti E, et al. (2016) A Genome Wide Copy Number Variations Analysis in Autism Spectrum Disorder (ASD) and Intellectual Disability (ID) in Italian Families. J Genet Syndr Gene Ther 7: 307. doi: 10.4172/2157-7412.1000307

**Copyright:** © 2016 Mafalda M, et al. This is an open-access article distributed under the terms of the Creative Commons Attribution License, which permits unrestricted use, distribution, and reproduction in any medium, provided the original author and source are credited.

<sup>&</sup>lt;sup>2</sup>Department of Child Neuropsychiatry, University Hospital of Siena, 53100 Siena, Italy

<sup>&</sup>lt;sup>3</sup>Department of Medical Genetics, Azienda Ospedaliera Universitaria Senese, Siena, Italy

#### Methods

A cohort of 476 unrelated patients referring to the Medical Genetics Unit of Siena (Italy) and classified as Autism Spectrum Disorder (ASD) (267/476; 56%) or intellectual disability without ASD (ID ) (206/476; 44%), was selected for this study. Among these, 333 were males and 143 were females (M:F=2.3:1). Considering the 2 classes, the M:F ratio is 3.8:1 for the ASD group, in accordance with literature data, and 1.3:1 for the ID group. A cognitive evaluation for all subjects was carried out by the team of the Neuropsychiatric Unit of Siena based on standardized Diagnostic and Statistical Manual 4th Edition (DSM-IV) criteria using Autism Diagnostic Interview-Revised (ADI-R) and/or Autism Diagnostic Observation Schedule Generic (ADOS-G) standards. The patients were therefore classified based on the severity of intellectual disability: mild, moderate, severe. The patients were classified based on the severity of intellectual disability. Among the ASD group, 141 out of 267 cases also presented ID and were classified as follows: 34 patients were severe cases, 71 were moderate and 36 were mild. In ID group, the majority of patients were moderate or mild (60 and 50 respectively) and 24 were severe (Table 1).

All patients also underwent a comprehensive evaluation by a clinical geneticist (FM or MAM) who excluded a diagnosis of a recognizable syndrome. All families had genetic counseling and biological samples of parents were available in the majority of cases (82%). All patients, except those with microcephaly, have been tested for FMR1 gene expansion and resulted negative.

Biological samples of these patients and their parents, whenever available, were collected after obtainment of informed consent by patients' guardians/parents and stored in the "Cell Lines and DNA Bank of Rett syndrome, X linked mental retardation and other genetic diseases", member of the Telethon Network of Genetic Biobanks.

# **Array-CGH analysis**

Genomic DNA of the patients was isolated from an EDTA peripheral blood sample using the QIAamp DNA Blood Kit according to the manufacturer's protocol (Qiagen, Valencia, CA, USA). Genomic DNA of normal male and female controls was obtained from Agilent (Agilent Technologies, Santa Clara, CA, USA). One microgram of genomic DNA from the patient (test sample) and the control (reference sample) were labeled with Cy5 and Cy3 fluorocrome, respectively.

Array-CGH analysis was performed using commercially available oligonucleotide microarrays containing about 60.000 60-mer probes (Human Genome CGH Microarray 60 K Kit, Agilent Technologies, Santa Clara, CA, USA) according to manufacturer's standard protocol. The median functional resolution was 45 Kb. Copy number variations (CNVs) were considered significant if they were defined by three or more oligonucleotides, and were not present in the Database of Genomic Variants (http://dgv.tcag.ca/dgv/app/home). Confirmation of results was performed by a second independent experiment. Segregation analysis of the identified rearrangements was performed with the same technique. Map positions are based on hg19 GRCh build 37 (Feb 2009) and listed based on ISCN 2013.

#### Results

## CNVs discovery

Our cohort included 476 patients with ASD (56%) or ID without ASD (44%) (Table 1).

Among the 476 patients, 154 exhibited at least one rearrangement. In these 154 patients, a total of 198 rearrangements were identified: 76 deletions and 122 duplications. CNVs were classified in three groups: i) CNVs (28/198, 14%) previously known to be associated with ASD or ID, including 16p11.2, 15q13.3, 17p12 and 17q12 (Table 2); ii) CNVs (9/198, 4.5%) including genes known to be associated with either ASD or ID (Table 3); iii) CNVs (161/198, 81.3%) of unknown significance (Table 4 and Figure 1). The size of rearrangements ranged from 1 Kb to 13 Mb with a mean size of 868 Kb. Observing the size of the CNVs in the three classification groups we noted a prevalence of large CNVs in group i) and ii) for both ASD and ID cases. In the group of variant of unknown significance we observed instead a prevalence of small CNVs (Figure 2).

Out of 154 patients, 122 (79.2%) patients had only one rearrangement and 32 (20.8%) had two or more rearrangements (four in one case) (Table 2). Among the 32 patients with more than one rearrangement, 21 (65.6%) were classified as ASD, while the remaining 11 (34.4%) were in the ID group (Figure 3). The data show a prevalence of multiple CNVs in ASD cases compared with ID cases (p=0.05). In addition, we noted that the deletions are more represented in ASD than in ID patients (49 and 27, respectively), while the duplications are similarly represented in ASD and ID (65 and 58 respectively) (Table 2 and Figure 4). These results suggest a stronger association between the presence of a microdeletion and the ASD phenotype (p=0.03).

|                           |                       | ASD<br>n=267 (56)      |              | ID<br>n=209 (44)      |                        |              |  |  |
|---------------------------|-----------------------|------------------------|--------------|-----------------------|------------------------|--------------|--|--|
|                           | Positive<br>n=83 (31) | Negative<br>n=184 (69) | Tot<br>n=267 | Positive<br>n=71 (34) | Negative<br>n=138 (66) | Tot<br>n=209 |  |  |
| Sex                       |                       |                        |              |                       |                        |              |  |  |
| Male                      | 66 (79.5)             | 146 (79.4)             | 212 (79.4)   | 40 (56.3)             | 81 (58.7)              | 121 (57.9)   |  |  |
| Female                    | 17 (20.5)             | 38 (20.6)              | 55 (20.6)    | 31 (43.7)             | 57 (41.3)              | 88 (42.1)    |  |  |
| Cognitive impairment      |                       |                        |              |                       |                        |              |  |  |
| Severe                    | 11 (13.2)             | 23 (12.5)              | 34 (12.7)    | 8 (11.3)              | 16 (11.6)              | 24 (11.5)    |  |  |
| Moderate                  | 17 (20.5)             | 54 (29.3)              | 71 (26.6)    | 17 (23.9)             | 43 (31.1)              | 60 (28.7)    |  |  |
| Mild                      | 10 (12.0)             | 26 (14.1)              | 36 (13.5)    | 19 (27.8)             | 31 (22.5)              | 50 (23.9)    |  |  |
| n.a.                      | 45 (54.2)             | 81 (44)                | 126 (47.2)   | 27 (38)               | 48 (34.8)              | 75 (35.9)    |  |  |
| EG and/or MRI abnormality |                       |                        |              |                       |                        |              |  |  |
| present                   | 17 (20.5)             | 39 (21.2)              | 56 (21.0)    | 28 (39.4)             | 59 (42.7)              | 87 (41.6)    |  |  |
| absent                    | 12 (14.5)             | 32 (17.4)              | 44 (16.5)    | 13 (18.3)             | 19 (13.8)              | 32 (15.3)    |  |  |
| n.a.                      | 54 (65)               | 113 (61.4)             | 167 (62.5)   | 30 (42.2)             | 60 (43.5)              | 90 (43.1)    |  |  |

Brackets data are presented as %

 Table 1: Characteristics of samples.

| ID#        | Sex | Phenotype | Chr | Cytoband    | CNV start   | CNV stop    | CNV  | Size    | Inheritance | References                                 |
|------------|-----|-----------|-----|-------------|-------------|-------------|------|---------|-------------|--|
| 2476       | М   | ASD       | 1   | 1q21.1      | 145,632,334 | 145,747,214 | Loss | 115 Kb  | Mat         | Pinto et al. [5]                           |
| 326°       | М   | ASD       | 1   | 1q21.1      | 145,632,334 | 145,747,214 | Loss | 115 Kb  | Mat         | Pinto et al. [5]                           |
| 2117       | М   | ID        | 1   | 1q21.1      | 145,632,334 | 145,747,214 | Loss | 115 Kb  | Mat         | Pinto et al. [5]                           |
| 180        | М   | ASD       | 2   | 2q31.1q33.2 | 180,306,799 | 193,335,172 | Loss | 13 Mb   | De novo     | Cocchella et al. [33]                      |
| 168        | М   | ID        | 3   | 3p14.1p14.3 | 54,452,525  | 65,609,348  | Loss | 11 Mb   | De novo     | Okumura et al. [36], De la Hoz et al. [37] |
| 387        | F   | ID        | 4   | 4p16.3      | 51,413      | 2,079,430   | Loss | 2,03 Mb | De novo     | Battaglia et al. [40]                      |
| 762        | М   | ASD       | 7   | 7q11.23     | 72,420,745  | 74,139,390  | Gain | 1,72 Mb | De novo     | Velleman and Mervis [41]                   |
| 803        | F   | ID        | 9   | 9q31.1q32   | 107,970,048 | 114,341,159 | Loss | 6.37 Mb | De novo     | Mucciolo et al. [42]                       |
| 952        | F   | ID        | 14  | 14q32.31    | 101,697,865 | 107,258,824 | Loss | 5,6 Mb  | De novo     | Engels et al. [43]                         |
| 2720       | М   | ASD       | 15  | 15q11.2q13  | 20,849,110  | 28,525,401  | Gain | 7,7 Mb  | De novo     | Thomas et al. [26]                         |
| 174        | М   | ID        | 15  | 15q11.2q13  | 23,739,358  | 28,525,460  | Loss | 4,8 Mb  | Unknown     | Thomas et al. [26]                         |
| 221        | М   | ASD       | 15  | 15q13.3     | 32,021,733  | 32,510,804  | Loss | 489 kb  | Unknown     | Bacchelli et al. [27]                      |
| 846        | М   | ID        | 15  | 15q13.3     | 32,021,733  | 32,438,943  | Gain | 417 kb  | Mat         | Szafranski et al. [28]                     |
| 278        | F   | ASD       | 15  | 15q26.3     | 98,612,748  | 101,320,461 | Gain | 2,7 Mb  | Pat         | Tatton-Brown et al. [44]                   |
| 1537       | М   | ASD       | 16  | 16p13.11    | 14,944,560  | 15,960,084  | Gain | 1 Mb    | Mat         | Ullmann et al. [45]                        |
| 1383       | F   | ID        | 16  | 16p13.11    | 14,944,560  | 16,305,677  | Gain | 1,36 Mb | Pat         | Ullmann et al. [45]                        |
| <b>7</b> * | М   | ASD       | 16  | 16p11.2     | 29,673,954  | 30,198,553  | Loss | 524 kb  | De novo     | Jacquemont et al. [25]                     |
| 518        | М   | ASD       | 16  | 16p11.2     | 29,673,954  | 30,197,341  | Loss | 523 kb  | De novo     | Jacquemont et al. [25]                     |
| 41         | М   | ID        | 16  | 16p11.2     | 29,673,954  | 30,119,712  | Loss | 446 kb  | Unknown     | Jacquemont et al. [25]                     |
| 1573       | М   | ASD       | 16  | 16p11.2     | 29,673,954  | 30,198,553  | Loss | 525 kb  | Pat         | Jacquemont et al. [25]                     |
| 778        | М   | ID        | 16  | 16p11.2     | 29,673,954  | 30,198,600  | Gain | 525 kb  | Mat         | Jacquemont et al. [25]                     |
| 936        | F   | ASD       | 17  | 17p11.2     | 16,603,130  | 20,434,018  | Gain | 3,8 Mb  | De novo     | Potocki et al. [46]                        |
| 27         | F   | ID        | 17  | 17p11.2     | 16,892,401  | 20,193,196  | Gain | 3,3 Mb  | De novo     | Potocki et al. [46]                        |
| 1          | М   | ASD       | 17  | 17q12       | 34,851,537  | 36,473,234  | Gain | 1,62Mb  | Pat         | Nagamani et al. [47]                       |
| 1129       | М   | ASD       | 22  | 22q11.2     | 18,896,972  | 21,379,958  | Gain | 2,48 Mb | Mat         | Wentzel et al. [48]                        |
| 66°        | М   | ASD       | Χ   | Xp22.31     | 7,555,292   | 8,266,181   | Gain | 710 kb  | Mat         | Esplin et al. [49]                         |
| 1046       | F   | ID        | Χ   | Xp22.31     | 6,457,403   | 8,266,240   | Gain | 1,80 Mb | Pat         | Esplin et al. [49]                         |
| 656        | F   | ID        | Х   | Xq28        | 152,764,591 | 154,841,455 | Gain | 2,08 Mb | De novo     | Bijlsma et al. [50]                        |

'Patients presenting a second CNV of unknown significance (Table 5)

 Table 2: CNVs affecting known deleterious regions.

| ID#    | Sex | Phenotype | Chr | Cytoband           | CNV start                | CNV stop                 | CNV          | Size              | Inheritance | Genes                         | References                                   |
|--------|-----|-----------|-----|--------------------|--------------------------|--------------------------|--------------|-------------------|-------------|-------------------------------|--|
| 1070 * | M   | ID        | 2   | 2q13               | 110,841,715              | 110,980,342              | Gain         | 138 Kb            | Pat         | NPHP1                         | Yasuda et al. [8]                            |
| 1740   | М   | ASD       | 7   | 7q32.3q33          | 131,948,767              | 133,002,068              | Gain         | 1,05 Mb           | De novo     | PLXNA4                        | Suda et al. [9]                              |
| 1302 * | М   | ASD       | 9   | 9p24.3             | 611,628                  | 762,947                  | Gain         | 151 kb            | Pat         | KANK1                         | Vanzo et al. [10]                            |
| 302    | М   | ID        | 9   | 9q22.32            | 97,843,040               | 98,659,815               | Gain         | 817 kb            | Mat         | PTCH1                         | Izumi et al. [11]                            |
| 1986 * | F   | ID        | 12  | 12p12.1p12.2       | 20,038,565               | 25,826,850               | Loss         | 5,8 Mb            | De novo     | SOX5                          | Lee et al. [12]                              |
| 2256   | F   | ASD       | 16  | 16q24.2            | 87,340,135               | 87,420,919               | Gain         | 80 kb             | Pat         | FBXO31                        | Handrigan et al. [13]                        |
| 681    | М   | ASD       | 20  | 20p12.1            | 14,824,372               | 15,268,002               | Loss         | 443 kb            | Mat         | MACROD2                       | Jones et al. [14]                            |
| 36     | М   | ID        | Χ   | Xp22.11            | 22,836,324               | 23,411,163               | Loss         | 575 kb            | Mat         | PTCHD1                        | Chaudhry et al. [17]                         |
| 1420   | М   | ID        | х   | Xp11.22<br>Xp22.12 | 52,892,965<br>19,904,414 | 53,325,084<br>20,553,212 | Gain<br>Gain | 432 kb;<br>649 kb | Mat<br>Mat  | IQSEC2,<br>KDM5C -<br>RPS6KA3 | Fieremans et al. [15], Matsumoto et al. [16] |

<sup>\*</sup>Patients presenting a second CNV of unknown significance (Table 5)

Table 3: CNVs affecting known deleterious regions.

## CNVs affecting known deleterious regions

To identify specific CNVs which may contribute to ASD or ID phenotype, we first looked for CNVs in well-known ASD/ID associated region (Table 3). Among the validated CNVs, we identified a common hotspot at 16p11.2 (four deletions and one duplication), whose pathogenicity in ASD has been longtime established. In order of frequency in our cohort, we found three maternally inherited deletion in 1q21, two 15q13.3 duplication, two duplications in 17p11.2, two Xp22.31 duplication, a deletion and a duplication in 16p13.11 and a deletion and a duplication in 15q11.2q13. Additional CNVs occurring in single cases are listed in Table 2.

The 46.4% of these diseases associated CNVs are inherited (28.6% maternal and 17.8% paternal) while the 42.8% occurring *de novo*.

## CNVs affecting ASD/ID associated genes

We evaluated our data looking also for CNVs involving genes already known to be involved in ASD or ID (Table 4). We identified the following rearrangements: a duplication of NPHP1 gene in 2q13 [8]; a *de novo* 7q32.3 gain involving PLXNA4 [9]; a 9p24.3 duplication involving KANK1 gene [10]; a duplication of PTCH1 in 9q22 [11]; a 5.8 Mb deletion on 12p12.2p12.1 including SOX5 [12]; a duplication of the 16q24.2 region [13]; an inherited 20p12.1 deletion interrupting the MACROD2 gene [14]; a Xp11.22 duplication involving KDM5C and IQSEC2 [15]; a duplication in Xp22.12 including the RPS6KA3 gene [16]; and the deletion of PTCHD1 in Xp22.11 [17].

The 72.7% of these CNVs are inherited (45.5% maternal and 27.2% paternal) while the 18.2% occurring *de novo*.

Page 4 of 10

| ID#    | Sex            | Phenotype | Chr      | Cytoband                 | CNV start                | CNV stop                 | CNV          | Size             | Inheritance |
|--------|----------------|-----------|----------|--------------------------|--------------------------|--------------------------|--------------|------------------|-------------|
| 1151   | М              | ASD       | 1        | 1p31.1                   | 78,470,596               | 79,383,315               | Gain         | 912 kb           | Pat         |
| 853    | М              | ASD       | 1        | 1q43                     | 236,631,519              | 236,748,164              | Gain         | 117 kb           | Pat         |
| 2327   | М              | ID        | 1        | 1q44                     | 247,136,811              | 247,348,787              | Gain         | 212 kb           | Unknown     |
| 445    | М              | ASD       | 2        | 2q36.3                   | 229930692                | 230824760                | Gain         | 894 kb           | Unknown     |
| 400    |                | 400       | 2        | 2p16.3                   | 48,012,867               | 48,085,059               | Gain         | 72 kb            | Pat         |
| 460    | М              | ASD       | 7        | 7q34                     | 142,759,860              | 142,881,336              | Loss         | 121 kb           | Pat         |
| 2449   | F              | ID        | 2        | 2q14.2                   | 120,126,884              | 120,567,392              | Gain         | 440 kb           | Unknown     |
| 122    | F              | ID        | 2        | 2q14.2                   | 120126884                | 120567451                | Gain         | 440 kb           | Pat         |
| 364    | М              | ASD       | 3        | 3p21.32p21.31            | 44,517,678               | 46,719,256               | Loss         | 2,2 Mb           | Mat         |
|        |                | 7.05      | 18       | 18q12.3                  | 38,972,042               | 39,600,614               | Gain         | 629 kb           | Pat         |
| 244    |                | ASD       | 3        | 3q13.11                  | 105,294,119              | 105,294,179              | Gain         | 60 kb            | Mat<br>Pat  |
| 314    | M              | ASD       | 10<br>12 | 10q11.22<br>12p12.1p12.2 | 47,148,490<br>21,011,274 | 51,594,486<br>21,349,852 | Gain<br>Loss | 4,4 Mb<br>339 kb | Mat         |
| 2329   | F              | ASD       | 3        | 3q25.33q26.1             | 160,576,359              | 160,734,451              | Loss         | 158 kb           | Pat         |
| 1519   | M              | ASD       | 3        | 3p25.3                   | 11,296,962               | 11,301,588               | Gain         | 4,6 kb           | Pat         |
| 1757   | F              | ID        | 3        | 3q11.2                   | 94,798,716               | 95,275,664               | Gain         | 477 kb           | Mat         |
| 1737   | 1              | ID .      | 3        | 3q11.2<br>3q25.1         | 152,851,538              | 153,025,201              | Loss         | 173 kb           | Mat         |
| 2868   | М              | ID        | 4        | 4q21.23                  | 84,709,012               | 84,803,435               | Gain         | 94 kb            | Pat         |
|        |                |           | 4        | 4q22.1                   | 89,867,186               | 90,170,143               | Gain         | 303 kb           | Pat         |
| 318    | М              | ASD       | 4        | 4p16.3                   | 72,447                   | 113,524                  | Gain         | 41 kb            | Pat         |
| 159    | F              | ASD       | 4        | 4q12                     | 53,483,283               | 54,424,231               | Loss         | 941 kb           | Mat         |
| 400    |                | ACD       | 4        | 4q35.2                   | 189,609,241              | 190,896,674              | Loss         | 1,29 Mb          | Pat         |
| 100    | М              | ASD       | 1        | 1p22.3                   | 87,406,704               | 87,501,238               | Loss         | 94 kb            | Mat         |
| 886    | М              | ASD       | 4        | 4p16.3                   | 2,932,298                | 3,144,568                | Gain         | 212 kb           | Mat         |
| 000    | IVI            | AGD       | 9        | 9q34.3                   | 138,236,224              | 138,309,199              | Gain         | 73 kb            | Pat         |
| 224    | M              | ASD       | 4        | 4p16.1                   | 10,077,404               | 10,141,989               | Gain         | 65 kb            | Pat         |
| 1842   | M              | ID        | 4        | 4p16.3                   | 72,447                   | 113,524                  | Gain         | 41 kb            | Pat         |
| 197    | М              | ASD       | 5        | 5q21.1                   | 100,191,817              | 100,373,993              | Gain         | 182 kb           | Pat         |
| 352    | F              | ASD       | 5        | 5q11.2                   | 56,471,611               | 56,538,065               | Loss         | 66 kb            | De novo     |
| 1621   | M              | ASD       | 5        | 5q12.3                   | 64,085,869               | 64,217,093               | Loss         | 131 kb           | Mat         |
| 1734   | М              | ASD       | 5        | 5q15                     | 93,728,464               | 93,918,134               | Loss         | 190 kb           | Mat         |
| 1877   | М              | ID        | 5        | 5p15.33                  | 435,961                  | 548,072                  | Gain         | 112 kb           | De novo     |
| 2798   | М              | ID        | 5        | 5q23.1                   | 115,551,734              | 115,628,469              | Gain         | 76 kb            | Unknown     |
| 1302** | М              | ASD       | 6        | 6q14.1                   | 82,840,207               | 83,335,748               | Gain         | 495 kb           | Pat         |
| 283    |                | ASD       | 6        | 6q27                     | 168,343,841              | 168,776,873              | Gain         | 433 kb           | Pat         |
| 420    | F              | ASD       | 6        | 6q27                     | 170,228,674              | 170,890,108              | Loss         | 661 kb           | De novo     |
| 1494   | F              | ID        | 6        | 6p11.2                   | 57,467,120               | 58,014,473               | Gain         | 547 kb           | Pat         |
| 7*     | М              | ASD       | 6        | 6q22.31                  | 123,539,625              | 124,166,602              | Gain         | Mat              | 627 kb      |
| 2658   | М              | ASD       | 7        | 7g21.13                  | 89,621,308               | 89.626.894               | Loss         | 5,6 kb           | Mat         |
| 2553   | M              | ASD       | 7        | 7q21.13                  | 88,956,630               | 89,445,171               | Gain         | 488 kb           | Unknown     |
| 274    | F              | ASD       | 7        | 7q34                     | 142,429,334              | 142,487,095              | Gain         | 58 kb            | De novo     |
|        |                | 7.02      | 7        | 7q36.3                   | 156,518,109              | 156,626,420              | Loss         | 108 kb           | Mat         |
| 41     | М              | ASD       | 16       | 16q24.3                  | 90,059,273               | 90,096,088               | Gain         | 36 kb            | Unknown     |
|        |                |           | 20       | 20p11.23                 | 18,020,282               | 18,167,715               | Gain         | 147 kb           | Mat         |
| 57     | М              | ID        | 7        | 7q22.1                   | 100,998,732              | 101,092,135              | Gain         | 93 kb            | Mat         |
| 31     | IVI            | ID.       | 12       | 12q24.12                 | 112,184,121              | 112,308,872              | Gain         | 125 kb           | Mat         |
| 303    | M              | ASD       | 8        | 8p23.1                   | 9,895,739                | 9,992,928                | Loss         | 97 kb            | Pat         |
| 857    | F              | ID        | 8        | 8q12.1                   | 56,428,093               | 56,922,601               | Gain         | 494 kb           | Unknown     |
| 183    | M              | ASD       | 9        | 9p13.2p13.1              | 37,857,269               | 38,050,719               | Loss         | 193 kb           | Mat         |
| 1022   | М              | ASD       | 9        | 9p24.1                   | 6,328,511                | 6,331,140                | Loss         | 2 kb             | Mat         |
| 1704   | M              | ASD       | 9        | 9p22.1                   | 18,882,921               | 19,047,891               | Gain         | 165 kb           | Pat         |
| 1082   | F              | ID        | 9        | 9q22.33                  | 99,795,072               | 99,799,469               | Gain         | 4,4 kb           | Mat         |
| 1986** | F              | ID        | 10       | 10q24.1                  | 97,443,497               | 97,489,429               | Gain         | 46 kb            | Pat         |
| 1300   | ļ <sup>r</sup> | טו        | 16       | 16q23.2                  | 81,228,359               | 81,314,441               | Gain         | 86 kb            | Mat         |
| 235    | М              | ASD       | 10       | 10q21.1                  | 60,274,699               | 61,008,293               | Gain         | 733 kb           | Mat         |
| 193    | F              | ASD       | 10       | 10q24.2                  | 99,379,380               | 99,508,437               | Gain         | 129 kb           | Pat         |
| 2759   | М              | ID        | 10       | 10q22.2                  | 75,004,669               | 75,010,521               | Gain         | 6 kb             | Pat         |
| 1560   | N.4            | APD       | 11       | 11p15.5                  | 202,958                  | 251,529                  | Gain         | 48 kb            | Mat         |
| 1560   | М              | ASD       | X        | Xq23                     | 114,142,995              | 114,821,025              | Gain         | 678 kb           | Mat         |
| 1071   | М              | ID        | 11       | 11p11.2                  | 44,151,640               | 44,228,368               | Gain         | 77 kb            | Pat         |
| 452    | F              | ID        | 11       | 11p15.2                  | 12,848,840               | 12,923,522               | Loss         | 75 kb            | Mat         |
| 1157   | М              | ID        | 11       | 11q14.2                  | 86,317,846               | 86,374,738               | Gain         | 569 kb           | Unknown     |

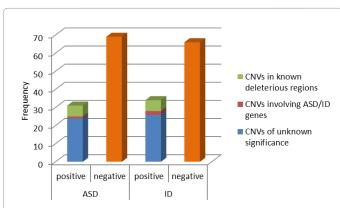
Page 5 of 10

| 815    | М | ASD | 12<br>4        | 12p11.22p11.23<br>4q32.2        | 27,378,911<br>162,186,946              | 27,768,451<br>162,680,616              | Gain<br>Gain         | 390 kb<br>494 kb                   | Mat<br>Pat                    |
|--------|---|-----|----------------|---------------------------------|--|--|----------------------|------------------------------------|-------------------------------|
| 405    | М | ASD | 12             | 12q23.2                         | 102,541,996                            | 102,591,550                            | Loss                 | 49 kb                              | Pat                           |
| 1650   | М | ASD | 12             | 12q24.33                        | 132,421,843                            | 132,564,931                            | Gain                 | 143 kb                             | Pat                           |
| 2173   |   | ASD | 12<br>19       | 12q21.31<br>19q13.42            | 81,447,520<br>55,070,419               | 82,577,288<br>55,146,304               | Loss                 | 1,13 Mb<br>76 kb                   | Mat<br>De novo                |
| 2818   | М | ASD | 12             | 12q24.33                        | 133,589,041                            | 133,767,927                            | Loss                 | 179 kb                             | Pat                           |
| 2292   | F | ID  | 12             | 12q24.21                        | 114,336,264                            | 114,397,847                            | Gain                 | 62 kb                              | Mat                           |
| 1061   | F | ID  | 13             | 13q12.11                        | 20,797,139                             | 21,059,910                             | Gain                 | 260 kb                             | Unknown                       |
| 598    | М | ID  | 13             | 13q13.2                         | 35,619,499                             | 36,124,728                             | Gain                 | 505 kb                             | Unknown                       |
| 1      | F | ID  | 13             | 13g21.33                        | 73,255,663                             | 73,330,259                             | Gain                 | 75 kb                              | Unknown                       |
| 1061   | F | ID  | 13             | 13q12.11                        | 20,797,139                             | 21,059,910                             | Gain                 | 260 kb                             | Unknown                       |
| 1871   | М | ASD | 14             | 14q21.1                         | 41,067,302                             | 41,374,628                             | Gain                 | 307kb                              | Pat                           |
| 384    | М | ASD | 14             | 14q21.1                         | 41,018,728                             | 41,310,931                             | Loss                 | 292 kb                             | Pat                           |
| 798    | М | ASD | 15             | 15q15.3                         | 43,888,927                             | 44,043,043                             | Loss                 | 154 kb                             | Pat                           |
| 1070** | М | ID  | 16             | 16p13.11                        | 15,131,723                             | 15,154,746                             | Loss                 | 23 kb                              | Mat                           |
| 1536   | М | ASD | 16<br>4        | 16p13.12<br>4p32.1              | 14,464,480<br>156,274,983              | 14,564,129<br>156,294,358              | Loss<br>Loss         | 99,7 kb<br>19 kb                   | De novo<br>Pat                |
| 2260   | М | ASD | 16             | 16p13.3                         | 2,636,803                              | 3,187,007                              | Gain                 | 550 kb                             | Pat                           |
| 613    | F | ID  | 16             | 16p11.2                         | 28335078                               | 28601225                               | Gain                 | 266 kb                             | Unknown                       |
| 865    | F | ID  | 16             | 16p12.2                         | 21,599,687                             | 21,837,551                             | Loss                 | 238 kb                             | Pat                           |
| 1594   | М | ID  | 16             | 16p13.2                         | 8,846,009                              | 8,958,889                              | Gain                 | 113 kb                             | Pat                           |
| 1041   | М | ID  | 16             | 16p13.2p13.3                    | 6,427,764                              | 6,755,045                              | Loss                 | 327 kb                             | Unknown                       |
| 1900   | F | ID  | 16             | 16q23.2                         | 80,518,009                             | 80,913,149                             | Gain                 | 395 kb                             | Unknown                       |
| 345    | F | ID  | 16<br>14       | 16q23.2<br>14q23.1q23.2         | 80,518,009<br>62,050,287               | 80,803,969<br>62,199,228               | Gain<br>Gain         | 286 kb<br>149 kb                   | Unknown<br>Unknown            |
| 807    | М | ASD | 17<br>21<br>21 | 17q12.12<br>21q22.12<br>21q21.1 | 33,687,356<br>37,408,252<br>17,205,639 | 33,738,467<br>39,655,123<br>18,791,789 | Loss<br>Gain<br>Gain | 51 kb 2,25<br>Mb 1,59<br>Mb 731 kb | Unknown<br>Unknown<br>Unknown |
| 1501   | М | ASD | 17             | 4q13.3<br>17q12                 | 75,239,841<br>33,687,356               | 75,971,503<br>33,738,408               | Gain                 | 51 kb                              | Unknown                       |
| 2840   | M | ASD | 21<br>17       | 21q22.11<br>17q23.3             | 33,650,665                             | 33,947,130<br>61,998,256               | Gain                 | 296 kb<br>51 kb                    | Mat<br>De novo                |
| 2073   | M | ID  | 17             | 17q23.3<br>17p11.2              | 61,947,138<br>21,320,065               | 21,501,883                             | Gain                 | 182 kb                             | De novo                       |
| 1315   | F | ID  | 17             | 17q24.3q25.1                    | 70,879,778                             | 71,425,811                             | Loss                 | 546 kb                             | Mat                           |
| 1511   | M | ID  | 17             | 17p13.3                         | 526,813                                | 876,813                                | Gain                 | 350 kb                             | Pat                           |
|        |   |     | 18             | 18p11.31p11.23                  | 6,942,021                              | 8,015,631                              | Gain                 | 1,07 Mb                            | Pat                           |
| 66 *   | М | ASD | 17             | 17p13.3                         | 1,009,242                              | 1,184,475                              | Gain                 | 175 kb                             | Mat                           |
| 326 *  | М | ASD | 19<br>22       | 19q13.2q13.31<br>22q11.23       | 43,024,253<br>25,664,674               | 43,096,807<br>25,892,194               | Loss<br>Loss         | 72,5 kb<br>227 kb                  | Unknown<br>Unknown            |
| 1035   | F | ASD | 19             | 19q13.42                        | 54,754,462                             | 54,845,360                             | Gain                 | 91 kb                              | Pat                           |
| 8      | F | ID  | 19             | 19p13.3                         | 2,890,901                              | 2,918,258                              | Loss                 | 27 kb                              | Mat                           |
| 1614   | M | ID  | 19             | 19q13.42                        | 53,882,840                             | 53,954,264                             | Loss                 | 71 kb                              | Mat                           |
| 277    | М | ASD | 21             | 21q21.3                         | 29,912,404                             | 30,026,553                             | Loss                 | 114 kb                             | Pat                           |
| 1778   | F | ASD | 21             | 21q21.2                         | 24,493,619                             | 24,622,114                             | Loss                 | 128 kb                             | Pat                           |
| 1839   | M | ID  | 21             | 21q22.3                         | 45,673,257                             | 45,835,771                             | Gain                 | 162 kb                             | Pat                           |
| 1090   | М | ID  | 21             | 21q22.3                         | 45,877,333                             | 46,001,538                             | Loss                 | 124 kb                             | Pat                           |
| 1178   | М | ASD | 22<br>6        | 22q13.2<br>6q27                 | 42,663,298<br>170,627,209              | 43,415,658<br>170,865,950              | Loss<br>Gain         | 840 kb<br>80 kb                    | De novo<br>Mat                |
| 2567   | М | ID  | 22             | 22q11.22                        | 22,323,105                             | 22,569,822                             | Loss                 | 247 kb                             | Unknown                       |
| 2452   | М | ASD | X              | Xp22.2                          | 10,845,239                             | 11,135,472                             | Gain                 | 290 kb                             | Mat                           |
| 142    | М | ASD | X              | Xq12                            | 65,815,490                             | 65,895,015                             | Loss                 | 79 kb                              | De novo                       |
| 940    | М | ASD | X              | Xq22.3                          | 106,351,712                            | 106,629,060                            | Gain                 | 277 kb                             | Mat                           |
| 1681   | М | ASD | X              | Xq26.2                          | 130,571,153                            | 130,960,558                            | Gain                 | 389 kb                             | Mat                           |
| 36     | M | ID  | X              | Xp22.11                         | 22,836,324                             | 23,411,163                             | Loss                 | 575 kb                             | Mat                           |
| 2159   | M | ID  | X              | Xp22.31                         | 8,498,107                              | 8,759,709                              | Gain                 | 262 kb                             | Mat                           |
| 375    | F | ID  | X              | Xp22.31                         | 8,498,107                              | 9,082,705                              | Gain                 | 585 kb                             | Pat                           |
| 1240   | F | ID  | X              | Xq23                            | 115,591,058                            | 115,864,916                            | Gain                 | 274 kb                             | Mat                           |
| 135    | М | ID  | Y<br>Y         | Yp11.2<br>Yp11.2                | 3,389,860<br>4,879,636                 | 3,560,315<br>4,937,890                 | Gain<br>Gain         | 170 kb<br>58 kb                    | Pat<br>Pat                    |
| 94     | М | ASD | 6              | 6p25.3                          | 1,580,622                              | 1,663,440                              | Gain                 | 80 kb                              | Unknown                       |
| 1478   | М | ASD | 9              | 9q34.3                          | 140,707,451                            | 141,008,863                            | Loss                 | 300 kb                             | De novo                       |
| 296    | F | ID  | 6              | 6q16.1                          | 95,958,454                             | 96,238,765                             | Loss                 | 280 kb                             | Pat                           |

| 1346 | М | ASD | 2            | 2q11.2                      | 100,625,292                             | 100,722,540                             | Gain                 | 100 kb                    | Mat                |
|------|---|-----|--------------|-----------------------------|---|---|----------------------|---------------------------|--------------------|
| 177  | M | ASD | 19           | 19q13.41                    | 53,424,222                              | 53,569,529                              | Gain                 | 150 kb                    | De novo            |
| 331  | F | ASD | 16           | 16p12.2                     | 21,475,060                              | 21,806,299                              | Gain                 | 330 kb                    | Mat                |
| 313  | M | ID  | 3            | 3p22.2                      | 38,502,327                              | 38,830,481                              | Gain                 | 330 kb                    | Mat                |
|      | M | ID  | 6            | 6q25.1                      | 152,201,766                             | 152,367,137                             | Gain                 | 170 kb                    | Unknown            |
| 1258 | М | ASD | 3            | 3q12.2                      | 100,354,612                             | 100,451,345                             | Amp                  | 97 kb                     | Pat                |
| 2695 | М | ID  | 10           | 10q11.21                    | 45,872,003                              | 46,017,634                              | Gain                 | 150 kb                    | Mat                |
| 1366 | F | ID  | 11           | 11p11.2                     | 48,081,727                              | 48,466,844                              | Gain                 | 390 kb                    | Unknown            |
| 172  | M | ASD | 1            | 1q21.1                      | 145,413,388                             | 145,609,172                             | Loss                 | 200 kb                    | De novo            |
| 535  | М | ASD | 2            | 2q32.2                      | 189,865,631                             | 189,925,490                             | Loss                 | 60 kb                     | Mat                |
| 2740 | М | ID  | 5            | 5p13.2                      | 37,142,520                              | 37,516,603                              | Loss                 | 370 kb                    | Unknown            |
| 315  | F | ID  | 7            | 7q35q36.3                   | 148,255,537                             | 153,360,454                             | Loss                 | 5.1 Mb                    | De novo            |
| 746  | М | ASD | 15           | 15q11.2                     | 22,784,523                              | 23,085,096                              | Loss                 | 300 kb                    | Mat                |
| 1275 | М | ID  | 6            | 6q22.31                     | 123,539,625                             | 124,166,602                             | Gain                 | 630 kb                    | Unknown            |
| 107  | F | ASD | 5            | 5p13.2                      | 37,516,603                              | 37,697,730                              | Gain                 | 180 kb                    | Mat                |
| 2578 | М | ASD | 5            | 5q35.3                      | 177,756,155                             | 178,507,278                             | Gain                 | 750 kb                    | Mat                |
| 116  | M | ID  | Х            | Xq25                        | 124,439,330                             | 127,799,936                             | Loss                 | 3.36 Mb                   | Mat                |
| 850  | F | ASD | 17           | 17q11.2q12                  | 31,917,720                              | 32,858,733                              | Gain                 | 940 kb                    | Unknown            |
| 556  | F | ID  | 8            | 8q22.2q22.3                 | 101,947,980                             | 103,870,397                             | Loss                 | 1.92 Mb                   | De novo            |
| 271  | М | ASD | 2            | 2q32.2                      | 189,307,596                             | 189,682,921                             | Gain                 | 380 kb                    | Mat                |
| 956  | F | ASD | 16           | 16q24.3                     | 89,849,284                              | 89,909,419                              | Gain                 | 60 kb                     | Unknown            |
| 1852 | М | ASD | 2<br>6       | 2p21<br>6q24.1              | 45,616,537<br>140,669,555               | 45,909,120<br>141,354,777               | Gain<br>Gain         | 290 kb<br>690 kb          | Mat<br>De novo     |
| 1475 | М | ASD | 3<br>11      | 3q29<br>11p12               | 197,574,293<br>40,282,913               | 197,803,764<br>41,385,462               | Gain<br>Loss         | 230 kb<br>1.1 Mb          | Mat<br>Mat         |
| 1505 | F | ASD | 1 2          | 1p21.2<br>2q13              | 101,474,231<br>110,841,715              | 101,503,523<br>110,980,342              | Loss<br>Loss         | 30 kb<br>140 kb           | Pat<br>Pat         |
| 605  | F | ASD | 21<br>17     | 21q21.3q22.2<br>17p11.2     | 33,374,279<br>19,683,783                | 37,721,662<br>19,850,774                | Loss<br>Gain         | 4.3 Mb<br>170 kb          | De novo<br>De novo |
| 268  | М | ID  | 3<br>4<br>4  | 3q25.1<br>4q21.23<br>4q22.1 | 151,368,848<br>84,489,988<br>89,648,163 | 151,542,511<br>84,584,411<br>89,951,120 | Loss<br>Gain<br>Gain | 170 kb<br>90 kb<br>300 kb | Mat<br>Pat<br>Pat  |
| 400  | М | ID  | 10<br>4<br>Y | 10q21.3<br>4q34.1<br>Yp11.2 | 69,991,540<br>174,675,826<br>6,414,449  | 70,406,148<br>175,673,767<br>9,442,908  | Gain<br>Gain<br>Loss | 410 kb<br>1 Mb<br>3.03 Mb | Pat<br>Mat<br>Pat  |

<sup>\*</sup>Patients presenting a CNV affecting known deleterious regions (Table 3)

Table 4: CNVs of unknown significance.



**Figure 1:** Graphical representation of positive and negative cases in ASD and ID group according to the three groups: CNVs previously known to be associated with ASD or ID (green); CNVs including ASD or ID associated genes (red); CNVs of unknown significance (blue).

# CNVs with potential clinical impact

In addition to the already reported ASD/ID associated CNVs or genes, we identified several CNVs never reported in the literature and thus classified with unknown significance (Table 5). In this group of variants, we found 6 potentially pathogenic CNVs involving genes

playing a role in the nervous system. Among these we identified two Xp22.31 duplications encompasses the KAL1 (Kallmann syndrome 1 sequence) gene, a gene involved in embryonic development of the kidney and human central nervous system, including the spinal cord, olfactory bulbs, olfactory nerves and retina [18]. Loss-of-function mutations of the KAL1 gene are a known cause of Kallmann syndrome, but neither complete nor partial duplications of KAL1 have been associated to specific clinical symptoms [19]. Sowińska-Seidler et al. [19] reported a patient manifesting hyperosmia and ectrodactyly accompanied by mild intellectual disability, unilateral hearing loss, genital anomalies and facial dysmorphism. Hemizygous tandem duplication on Xp22.31, encompassing the promoter region and the first two exons of KAL1, has been identified in that patient. We also identified two duplications in 2q14.2 including DBI (diazepam binding inhibitor) gene. This gene encodes an acyl-CoA binding protein that is an allosteric binder of GABA receptors involved in lipid metabolism and in signal transduction at type A gamma-aminobutyric acid receptors located in brain synapses [20]. Due to the prior evidence of the importance of GABAergic genes in autism, it is possible that duplication of DBI could affect signaling and lead to deficits in neuronal function [21]. We found a 2q36.3 duplication involving Delta/Notch-like EGF-related receptor (DNER) gene. DNER is a trans-membrane ligand for Notch that is specifically expressed in the somatodendritic domain in CNS neurons and is essential for precise cerebellar development [22,23]. Finally, we

<sup>\*\*</sup>Patients presenting a CNV involving ASD or ID genes (Table 4)

|                 |                                   | Positive ASD<br>n=83           |                              | Positive ID<br>n=71               |                                |                              |  |  |
|-----------------|-----------------------------------|--------------------------------|------------------------------|-----------------------------------|--------------------------------|------------------------------|--|--|
|                 | CNVs in known deleterious regions | CNVs involving<br>ASD/ID genes | CNVs on unknown significance | CNVs in known deleterious regions | CNVs involving<br>ASD/ID genes | CNVs on unknown significance |  |  |
| CNV orientation |                                   |                                |                              |                                   |                                |                              |  |  |
| Deletions       | 6                                 | 1                              | 42                           | 6                                 | 2                              | 19                           |  |  |
| Duplications    | 7                                 | 4                              | 54                           | 7                                 | 4                              | 47                           |  |  |
| No. of CNV      |                                   |                                |                              |                                   |                                |                              |  |  |
| Single CNV      | 11                                | 3                              | 53                           | 12                                | 4                              | 44                           |  |  |
| 2 CNVs          | 3                                 | 1                              | 14                           | -                                 | 2                              | 6                            |  |  |
| 3 CNVs          | -                                 | -                              | 2                            | -                                 | -                              | 3                            |  |  |
| 4 CNVs          | -                                 | -                              | 1                            | -                                 | -                              | -                            |  |  |

Table 5: Characteristics of CNVs in ASD and ID group.

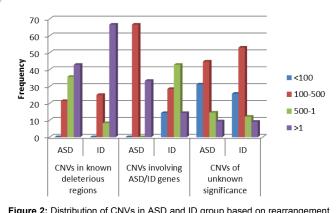
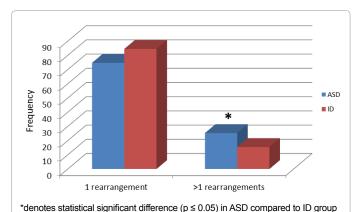


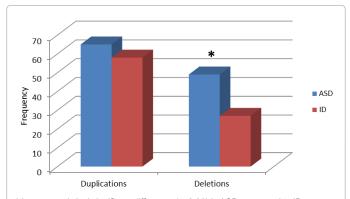
Figure 2: Distribution of CNVs in ASD and ID group based on rearrangement size. Large CNVs (>500 kb) enriched in first and second group.



**Figure 3:** Frequency of single (left panel) and multiple (right panel) CNVs in ASD (blue) and ID (red) group. A prevalence of multiple CNVs is observed in ASD cases compared with ID cases.

found a deletion in 4q12 including the USP46 gene. Huo et al. [24] recently reported USP46 as the deubiquitinating enzymes specific for Alpha-amino-3-hydroxy-5-methyl-4-isoxazolepropionic acid receptor (AMPARs) both *in vitro* and *in vivo*. AMPARs have been shown to regulate neuronal development and mediate the excitatory synaptic transmission in the brain. Knockdown of USP46, due to siRNAs or shRNAs, leads to an amount of AMPAR ubiquitination and consequently to a reduction in AMPAR protein amount in neurons [24].

The 68.9% of the unknown CNVs are inherited (50% maternal and 50% paternal) while the 11.2% occurring *de novo*.



\*denotes statistical significant difference (p≤0.05) in ASD compared to ID group

Figure 4: Duplication and deletion distribution in ASD (blue) and ID (red) group.

A prevalence of deletion is observed in ASD cases compared with ID cases.

## Discussion

In the present study, we report the investigation of CNVs in a cohort of 476 patients classified as ASD and ID without ASD. We identified clinical relevant CNVs in 28 cases, which correspond to about 18.2% of the positive cohort, falling within the range of detection rate reported in literature [6].

Among the rearrangements in regions already associated to ASD, alterations in 16p11.2 are the most frequent occurring in our population (5/154, 3.2%). Deletions of this region have been associated with ASD while the reciprocal duplication with schizophrenia [25]. The 15q11.2q13 duplication is considered one of the common genomic causes for autism, occurring in 1-3% of cases [26]. However in our cohort it was less frequent than the CNV at 16p11.2 (we found a duplication and a deletion in two patient classified as ASD and ID, respectively). In our cohort we detected also a 15q13.3 duplication encompassing CHRNA7 in two cases. Chromosome 15q13.3 recurrent microdeletions are causally associated with a wide range of phenotypes, including ASD, ID, seizures, and other psychiatric conditions [27]. The pathogenicity of the reciprocal microduplication is less certain. Recently, Szafranski et al. suggested that the CHRNA7 duplication may confer a predisposition to neurodevelopmental and neuropsychiatric phenotypes, including ASD, possibly in association with other genetic modifiers [28]. Three maternally inherited losses including PDZK1 (1q21) were identified in two ASD patients and in one patient with ID. Casey et al identified ASD-specific risk haplotypes at 1q21.1 in three different population cluster and PDZK1 was the only gene including in the genetic region shared by all three haplotypes [29]. Furthermore, Bernier et al. recently reported an increased prevalence of macrocephaly and increased ASD symptom severity in patients currying the 1q21 duplication [30].

We also found 2q31.1q33.2 deletion of 13 Mb and "de novo" origin in a patient with intellectual disability, macrocephaly, behavioural disturbance, speech defect and facial dysmorphisms, in accordance with previously reported patients [31-33]. Current literature provides more than 30 patients with interstitial deletions in chromosome 2q31q33. The critical region points to a few genes, namely NEUROD1, ZNF804A, PDE1A and ITGA4, which are good candidates to explain the cognitive and behavioural phenotype, as well as the severe speech impairment associated with the this deletion and are included in our CNV [33]. Finally we found a large deletion of 11 Mb, in region 3p14.1p14.3, of "de novo" origin. Interstitial 3p deletions have been  $very \ rarely \ reported \ and \ the \ phenotype-genotype \ correlation \ is \ not \ well$ understood. Previous reports have documented a chromosome 3p14 deletion in several patients with global developmental delay, intellectual disability, language impairment and autistic features, but without any other major malformations and only mild facial dysmorphism [34-37]. The region deleted in our patients includes 78 genes of those FEZF2, CADPS, SYNPR, ATXN7, PRICKLE, and MAGI1, are known or presumed to have a role in neurodevelopment.

We also reported here a number of CNVs involving genes previously implicated in ASD.

We identified a paternally inherited duplication in 9p24.3 involving KANK1 gene. Deletions of KANK1 have been associated with neurodevelopmental disease including congenital cerebral palsy, hypotonia, quadriplegia and ID. Since a random monoallelic expression has been suggested for this gene [10], a tight regulation of the expression of this gene is hypothesized and thus we cannot exclude a contributing role of KANK1 duplication in the phenotype of our patient. A 1.05 Mb de novo gain involving PLXNA4 was identified in an ASD case. Decreased expression of axon-guidance proteins, as PLXNA4, was found in the brains of people with ASD, suggesting that dysfunctional axon-guidance protein expression may play an important role in the pathophysiology of autism [9]. Handrigan data highlight 16q24.2 as a region of interest for ASD, ID and congenital renal malformations. These conditions are associated, albeit without complete penetrance, with deletions affecting C16orf95, ZCCHC14, MAP1LC3B and FBXO31. The function of each gene in development and disease warrants further investigation [13].

In one patient an inherited 20p12.1 deletion of nearly 450 Kb interrupting the MACROD2 gene (previously known as C20orf133) has been identified. This gene is a strong positional candidate risk factor for autistic-like traits in the general population [14]. A maternally inherited duplication of band 9q22 was found in an ID case. The rearrangement is associated with growth retardation, mild ID and mild facial dysmorphisms. Based on the described functions of duplicated genes, PTCH1 represents a candidate gene that may be responsible for the phenotypic findings [11]. Deletions or loss-offunction mutations of PTCH1 gene result in basal cell nevus syndrome (Gorlin syndrome). We also found de novo 5.8 Mb deletions on 12p12.2p12.1 involving SOX5. The SOX5 gene encodes a transcription factor involved in the regulation of nervous system development and chondrogenesis. Deletion involving this gene is reported to be associated with global developmental delay, intellectual disability, expressive language delay, mild motor impairment, distinct features and multiorgan involvement [12]. KDM5C and IQSEC2 are located adjacent to each other at the Xp11.22 locus. Deletion and mutations in either of these genes are associated with severe ID in males while female carriers are mostly unaffected [15]. Here, we identified a maternally inherited duplication in a male patient who also presented duplication in X22.12 including the RPS6KA3 gene. This gene is responsible for Coffin-Lowry syndrome (CLS), which is characterized by ID and facial and bony abnormalities but also affects non-syndromic X-linked ID [16]. In another male we identified a maternally inherited Xp22.11 deletion. Hemizygous PTCHD1 loss of function is known to cause an X-linked neurodevelopmental disorder with variable degrees of ID and prominent behavioral issues [17]. Thus, also in this case, the use of array-CGH technique has enabled the detection of a clinically relevant rearrangement.

Within the unknown significance group we speculate about the potential pathogenicity of six CNVs, mainly basing on gene content: two duplications in Xp22.31, encompassing the KAL1 gene, two duplications in 2q14.2 involving the DBI gene, duplication in region 2q36.3 including the DNER gene and a deletion in 4q12 involving the USP46 gene. All these three genes were particularly interesting because of their expression and function in the nervous system.

The KAL1 gene encodes a protein, anosmin-1, that is known to directly stimulate tyrosine kinase activity of the fibroblast growth factor receptor 1 (FGFR1), an important signaling molecule involved in a wide range of developmental processes. Tole et al. demonstrated that FGF signaling is required for generating telencephalic midline structures, in particular septal and glial cell types and all three cerebral commissures [38]. The DBI gene encodes a protein that is involved in lipid metabolism and the displacement of beta-carbolines and benzodiazepines, which modulate signal transduction at GABAa receptors located in brain synapses. Experiments in vivo, demonstrated that DBI can promote neurogenesis in the subventricular zone, counteracting the inhibitory effect of GABA, while the DBI gene product acted as positive allosteric modulators of GABAa receptors in prolonging the duration of IPSCs in reticular nucleus, so it could be endogenously effective by modulating seizure susceptibility [39]. DNER gene is strongly expressed in Purkinje cells in the cerebellum; it contributes to the morphological and functional maturation of Bergmann glia via the Notch signaling pathway, and is essential for cerebellar development. However, with the exception of KAL1, complete or partial duplications of the other two genes have not been reported in the literature. Thus, clinical symptoms associated with duplications and/or increased gene expression remains unknown. These VOUS might still deserve further investigations for any possible association with neurodevelopmental disorders. We also identified a deletion in 4q12 which involves the USP46 gene. USP46 encodes for a deubiquitinating enzyme that plays a role in behavior, possibly by regulating GABA action. Huo et al. identified USP46 as the deubiquitinating enzyme for AMPARs (Alpha-amino-3-hydroxy-5-methyl-4-isoxazolepropionic acid receptor) that are the primary mediators for inter-neuronal communication and play a crucial role in higher brain functions including learning and memory [24].

However, our findings also underline that the majority of identified CNVs are still of unknown significance highlighting the challenging role of the clinical geneticists in interpreting correctly the role of these CNVs and estimating the exact recurrence risk. The pathogenicity of these unknown variants can be determined based on different characteristic also highlighted in this study: the orientation (deletion or duplication) of the CNV, the size and gene content.

In conclusion, our study confirmed that array-CGH analysis is able to detect the underlying genetic susceptibility factors in a consistent number of ASD and ID patients, strongly indicating that it has became an essential diagnostic tool for assessing these patients. Moreover our data shown a general amount of duplications in the cohort of positive patients, but no differences are detectable among the ASD and the ID

group. Otherwise when the deletion and duplication are considered as single classes, we note a strong association among the presence of a microdeletion and the ASD phenotype. This association confirms once again observation that deletions have a stronger effect than their reciprocal duplications. The variability in genetic susceptibility to ASD from one subject to another one is today well established. In some cases a single de novo rearrangement is sufficient to cause ASD while in other cases a combination of multiple CNVs is reported. In our study we found that the majority of cases carrying more than one rearrangement are classified as ASD (65% of cases) with a prevalence of small CNVs. These data confirm that a synergic effect of multiple CNVs occur in ASD phenotype and further highlight the multifactorial nature of ASD already reported in literature. We also noted that the majority of the CNVs in the entire three groups are inherited. These data should not lead on to a wrong interpretation of the CNVs. The phenotypic differences among proband and a carrier parent may in fact be associated to subtle phenotypic signs, different chromosome rupture point or other independent factors as epigenetic and environment. It is therefore important to carefully consider all these aspects in the interpretation of CNVs, particularly for those of unknown significance.

Further studies in sufficiently large cohort of ASD and/or ID cases are however required not only to refine our understanding of previously isolated genes and regions in ASD and ID, but also to identify novel molecular pathways involved in the etiology of autism and other neurodevelopmental disorders.

#### **Competing Interests**

The authors declare that they have no competing interests.

#### Acknowledgement

This work was supported by Ricerca Finalizzata 2007 Ministero della Salute to AR and by PAR 2006 University of Siena to FM. We acknowledge "Cell Lines and DNA Bank of Rett syndrome and X linked mental retardation" (Medical Genetics-Siena), member of the Telethon Network of Genetic Biobanks (Project No. GTB07001C to AR)", funded by Telethon Italy.

# References

- Perou R, Bitsko RH, Blumberg SJ, Pastor P, Ghandour RM, et al. (2013) Center for Disease Control and Prevention (CDC). Mental health surveillance among children--United States, 2005-2011. MMWR Suppl. 62: 1-35.
- Diagnostic and Statistical Manual of Mental Disorders. DSM-IV-TR (2000) American Psychiatric Association.
- Mefford HC, Batshaw ML, Hoffman EP (2012) Genomics, intellectual disability and autism. N Engl J Med 366: 733-743.
- van Bokhoven H (2011) Genetic and epigenetic networks in intellectual disabilities. Annu Rev Genetb 45: 81-104.
- Pinto D, Noor A, Vincent JB, Lionel AC, Feuk L, et al (2008) Structural variation of chromosomes in autism spectrum disorder. Am J Hum Genet 82: 477-488.
- Palmer E, Speirs H, Taylor PJ, Mullan G, Turner G et al. (2013) Changing interpretation of chromosomal microarray over time in a community cohort with intellectual disability. Am J Med Genet A 164: 377-385.
- Bremer A, Giacobini M, Nordenskjöld M, Brøndum-Nielsen K, Mansouri M, et al. (2010) Screening for copy number alterations in loci associated with autism spectrum disorders by two-color multiplex ligation-dependent probe amplification. Am J Med Genet B Neuropsychiatr Genet 153B: 280-285.
- 8. Yasuda Y, Hashimoto R, Fukai R, Okamoto N, Hiraki Y, et al. (2014) Duplication of the NPHP1 gene in patients with autism spectrum disorder and normal intellectual ability: A case series. Ann Gen Psychiatry 13: 22.
- Suda S, Iwata K, Shimmura C, Kameno Y, Anitha A, et al. (2011) Decreased expression of axon-guidance receptors in the anterior cingulate cortex in autism. Mol Autism 2: 14.
- Vanzo RJ, Martin MM, Sdano MR, South ST (2013) Familial KANK1 deletion that does not follow expected imprinting pattern. Eur J Med Genet 56: 256-259.

- Izumi K, Hahn A, Christ L, Curtis C, Neilson DE (2011) Familial 9q22.3 microduplication spanning PTCH1 causes short stature syndrome with mild intellectual disability and dysmorphic features. Am J Med Genet A 155A: 1384-1389.
- Lee RW, Bodurtha J, Cohen J, Fatemi A, Batista D (2013) Deletion 12p12 involving SOX5 in two children with developmental delay and dysmorphic features. Pediatr Neurol 48: 317-320.
- Handrigan GR, Chitayat D, Lionel AC, Pinsk M, Vaags AK, et al. (2013) Deletions in 16q24.2 are associated with autism spectrum disorder, intellectual disability and congenital renal malformation. J Med Genet 50: 163-173.
- 14. Jones RM, Cadby G, Blangero J, Abraham LJ, Whitehouse AJ, et al. (2014) MACROD2 gene associated with autistic-like traits in a general population sample. Psychiatr Genet 24: 241-248.
- Fieremans N, Van Esch H, de Ravel T, Van Driessche J, Belet S, et al. (2015)
   Microdeletion of the escape genes KDM5C and IQSEC2 in a girl with severe intellectual disability and autistic features. Eur J Med Genet 58: 324-327.
- Matsumoto A, Kuwajima M, Miyake K, Kojima K, Nakashima N, et al. (2013) An Xp22.12 microduplication including RPS6KA3 identified in a family with variably affected intellectual and behavioral disabilities. J Hum Genet 58: 755-757.
- Chaudhry A, Noor A, Degagne B, Baker K, Bok LA, et al. (2014) Phenotypic spectrum associated with PTCHD1 deletions and truncating mutations includes intellectual disability and autism spectrum disorder. Clin Genet 88: 224-233.
- Duke VM, Winyard PJ, Thorogood P, Soothill P, Bouloux PM, et al. (1995) KAL, a gene mutated in Kallmann's syndrome, is expressed in the first trimester of human development. Mol Cell Endocrinol 110: 73-79.
- Sowińska-Seidler A, Piwecka M, Olech E, Socha M, Latos-Bieleńska A, et al. (2015) Hyperosmia, ectrodactyly, mild intellectual disability and other defects in a male patient with an X-linked partial microduplication and overexpression of the KAL1 gene. J Appl Genet 56: 177-184.
- Gray PW, Glaister D, Seeburg PH, Guidotti A, Costa E (1986) Cloning and expression of cDNA for human diazepam binding inhibitor, a natural ligand of an allosteric regulatory site of the gamma-aminobutyric acid type A receptor. Proc Natl Acad Sci USA 83: 7547–7551.
- Griswold AJ, Ma D, Cukier HN, Nations LD, Schmidt MA, et al. (2012) Evaluation
  of copy number variations reveals novel candidate genes in autism spectrum
  disorder-associated pathways. Hum Mol Genet 21: 3513-3523.
- Eiraku M, Tohgo A, Ono K, Kaneko M, Fujishima K, et al. (2005) Kengaku M. DNER acts as a neuron-specific notch ligand during Bergmann glial development. Nat Neurosci 8: 873–880.
- Saito SY, Takeshima H (2006) DNER as key molecule for cerebellar maturation. Cerebellum 5: 227–231.
- Huo Y, Khatri N, Hou Q, Gilbert J, Wang G, et al. (2015) The deubiquitinating enzyme USP46 regulates AMPA receptor ubiquitination and trafficking. J Neurochem 134: 1067-80.
- Jacquemont S, Reymond A, Zufferey F, Harewood L, Walters RG, et al. (2011) Mirror extreme BMI phenotypes associated with gene dosage at the chromosome 16p11.2 locus. Nature 478: 97-102.
- Thomas NS, Roberts SE, Browne CE (2003) Estimate of the prevalence of chromosome 15q11-q13 duplications. Am J Med Genet A 120A: 596-598.
- Bacchelli E, Battaglia A, Cameli C, Lomartire S, Tancredi R, et al. (2015)
   Analysis of CHRNA7 rare variants in autism spectrum disorder susceptibility.

   Am J Med Genet A 167A: 715-723.
- Szafranski P, Schaaf CP, Person RE, Gibson IB, Xia Z, et al. (2010) Structures and molecular mechanisms for common 15q13.3 microduplications involving CHRNA7: Benign or pathological? Hum Mutat 31: 840-850.
- 29. Casey JP, Magalhaes T, Conroy JM, Regan R, Shah N, et al. (2012) A novel approach of homozygous haplotype sharing identifies candidate genes in autism spectrum disorder. Hum Genet 131: 565-579.
- Bernier R, Steinman KJ, Reilly B, Wallace AS, Sherr EH, et al. (2016) Clinical phenotype of the recurrent 1q21.1 copy-number variant. Genet Med 18: 341-349.
- Mencarelli MA, Caselli R, Pescucci C, Hayek G, Zappella M, et al. (2007) Clinical and molecular characterization of a patient with a 2q31.2-32.3 deletion identified by array-CGH. Am J Med Genet A 143A: 858-865.

- Prontera P, Bernardini L, Stangoni G, Capalbo A, Rogaia D, et al. (2009) 2q31.2q32.3 deletion syndrome: Report of an adult patient. Am J Med Genet A 149A: 706-712.
- 33. Cocchella A, Malacarne M, Forzano F, Marciano C, Pierluigi M, et al. (2010) The refinement of the critical region for the 2q31.2q32.3 deletion syndrome indicates candidate genes for mental retardation and speech impairment. Am J Med Genet B Neuropsychiatr Genet 153B: 1342-1346.
- Tutulan-Cunita AC, Papuc SM, Arghir A, Rötzer KM, Deshpande C, et al. (2012) 3p interstitial deletion: Novel case report and review. J Child Neurol 27: 1062-1066
- 35. Schwaibold EM, Zoll B, Burfeind P, Hobbiebrunken E, Wilken B, et al. (2013) 3p interstitial deletion in two monozygotic twin brothers and an 18 year old man: Further characterization and review. Am J Med Genet A 161: 2634-2640.
- Okumura A, Yamamoto T, Miyajima M, Shimojima K, Kondo S, et al. (2014) 3p interstitial deletion including PRICKLE2 in identical twins with autistic features. Pediatr Neurol 51: 730-733.
- 37. De la Hoz AB, Maortua H, García-Rives A, Martínez-González MJ, Ezquerra M, et al. (2015) 3p14 De novo interstitial microdeletion in a patient with intellectual disability and autistic features with language impairment: A comparison with similar cases. Case Rep Genet 2015: 876348.
- Tole S, Gutin G, Bhatnagar L, Remedios R, Hébert JM (2006) Development of midline cell types and commissural axon tracts requires Fgfr1 in the cerebrum. Dev Biol 289: 141-151.
- Möhler H (2014) Endogenous benzodiazepine site peptide ligands operating bidirectionally in vivo in neurogenesis and thalamic oscillations. Neurochem Res 39: 1032-1036.
- Battaglia A, Filippi T, Carey JC (2008) Update on the clinical features and natural history of Wolf-Hirschhorn (4p-) syndrome: Experience with 87 patients and recommendations for routine health supervision. Am J Med Genet C Semin Med Genet 148C: 246-251.

- 41. Velleman SL, Mervis CB (2011) Children with 7q11.23 duplication syndrome: Speech, language, cognitive and behavioral characteristics and their implications for intervention. Perspect Lang Learn Educ 18: 108-116.
- Mucciolo M, Magini P, Marozza A, Mongelli P, Mencarelli MA, et al. (2014) 9q31.1q31.3 deletion in two patients with similar clinical features: A newly recognized microdeletion syndrome? Am J Med Genet A 164A: 685-690.
- Engels H, Schüler HM, Zink AM, Wohlleber E, Brockschmidt A, et al. (2012) A phenotype map for 14q32.3 terminal deletions. Am J Med Genet A 158A: 695-706.
- 44. Tatton-Brown K, Pilz DT, Orstavik KH, Patton M, Barber JC, et al. (2009) 15q overgrowth syndrome: A newly recognized phenotype associated with overgrowth, learning difficulties, characteristic facial appearance, renal anomalies and increased dosage of distal chromosome 15q. Am J Med Genet A 149A: 147-154.
- Ullmann R, Turner G, Kirchhoff M, Chen W, Tonge B, et al. (2007) Array CGH identifies reciprocal 16p13.1 duplications and deletions that predispose to autism and/or mental retardation. Hum Mutat 28: 674-682.
- 46. Potocki L, Bi W, Treadwell-Deering D, Carvalho CM, Eifert A, et al. (2007) Characterization of Potocki-Lupski syndrome (dup(17)(p11.2p11.2)) and delineation of a dosage-sensitive critical interval that can convey an autism phenotype. Am J Hum Genet 80: 633-649.
- Nagamani SC, Erez A, Shen J, Li C, Roeder E, et al. (2010) Clinical spectrum associated with recurrent genomic rearrangements in chromosome 17q12. Eur J Hum Genet 18: 278-284.
- Wentzel C, Fernström M, Ohrner Y, Annerén G, Thuresson AC (2008) Clinical variability of the 22q11.2 duplication syndrome. Eur J Med Genet 51: 501-510.
- Esplin ED, Li B, Slavotinek A, Novelli A, Battaglia A, et al. (2014) Nine patients with Xp22.31 microduplication, cognitive deficits, seizures and talipes anomalies. Am J Med Genet A 164A: 2097-2103.
- Bijlsma EK, Collins A, Papa FT, Tejada MI, Wheeler P, et al. (2012) Xq28 duplications including MECP2 in five females: Expanding the phenotype to severe mental retardation. Eur J Med Genet 55: 404-413.

J Genet Syndr Gene Ther, an open access journal ISSN: 2157-7412